

Rancho Santiago Community College District Vision for Success: Progress of Santa Ana College's and Santiago Canyon College's Goals

September 2020

In July 2018, the Governor and the Legislature established a new funding formula for the California Community Colleges [AB 1809, Chapter 33, Statutes of 2018]. In that Statute, colleges/districts are required to establish the following:

- 1. Local goals that are aligned with the system-wide goals in the Vision for Success.
- 2. Local goals that are numerically measurable.
- 3. Local goals that specify the timeline for improvement.

The Chancellor's Office is requiring the submission of these goals, including the signatures of the Board President, CEO, and Academic Senate President, by May 31, 2019. This presentation process is intended to replace the annual Student Success Scorecard presentation to the Board of Trustees as well as the Institutional Effectiveness Partnership Initiative (IEPI) Goal Framework previously required.

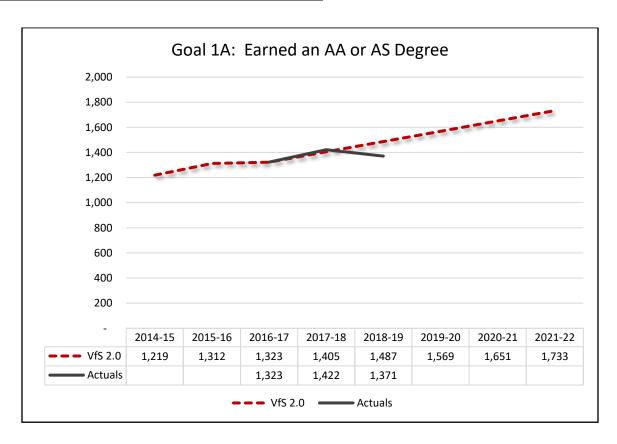
Using the Chancellor's Office directives, Santa Ana College and Santiago Canyon College conducted extensive data analysis on each of the Vision for Success metrics for which data was provided, developed local goals with a target year of 2021-2022, identified strategies to meet those goals, and vetted the local goals through their established governance committees for review and approval. At the April 29, 2020 meeting, staff presented the colleges' goals and strategies to accomplish them. The following tables and charts demonstrate the progress that the colleges have made since last year.

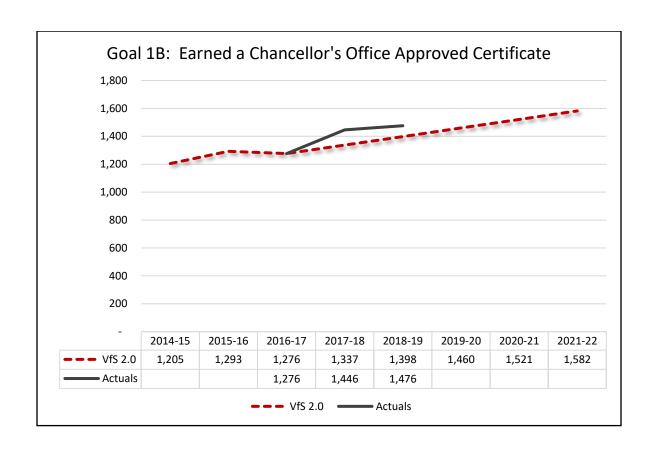
Santa Ana College Summary of Vision for Success Goals, 2014-15 through 2021-22

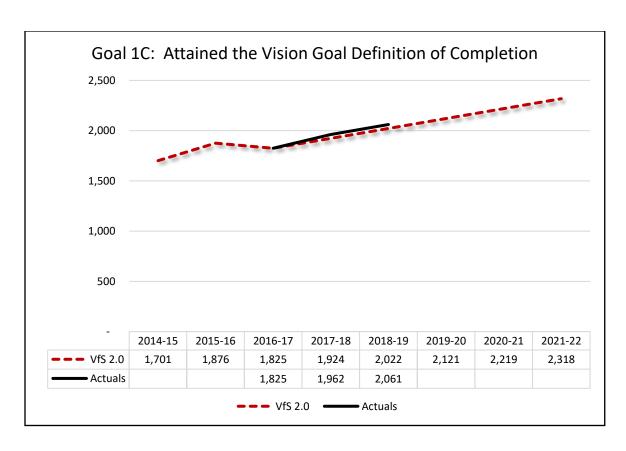
		2014-15	2015-16	2016-17	2017-18	2018-19	Annual Goal 2019-20	Annual Goal 2020-21	Annual Goal 2021-22	CCCCO Goal	SAC Goal 2021-22 (%)	SAC Goal 2021-22 (N)	Progress Toward Goal
Goal 1a	Earned an Associate Degree (AA/AS only, not ADT)	1,219	1,312	1,323	1,422	1,371	1,453	1,535	1,733	20%	31%	1,733	4%
Goal 1b	Earned a Chancellor's Office Approved Credit Certificate	1,205	1,293	1,276	1,446	1,476	1,537	1,598	1,582	20%	24%	1,582	16%
Goal 1c	Attained the Vision Goal Completion Definition	1,701	1,876	1,825	1,962	2,061	2,160	2,258	2,318	20%	27%	2,318	13%
Goal 2	Earned an Associate Degree for Transfer	244	555	531	637	658	695	732	717	35%	35%	717	24%
Goal 2	Transferred to a CSU or UC Institution	1,298	1,501	1,439	1,335	1,459	1,584	1,936	Metric Offset	35%	29%	1,936	-11%
Goal 3	Average Number of Units Accumulated by Associate Degree Earners	95	95	95	94	95	92	90	82	-9%	-14%	82	0%
Goal 4a	Median Annual Earnings	41,820	42,009	38,702	35,240	36,592	37,944	44,109	Metric Offset		5%	44,109	-16%
Goal 4b	Attained Living Wage	58%	57%	54%	50%	52%	54%	62%	Metric Offset		9%	62%	-13%
Goal 4c	Job Closely Related to Field of Study	69%	72%	74%	74%	73%	70%	Metric Offset		1	1%	70%	6%

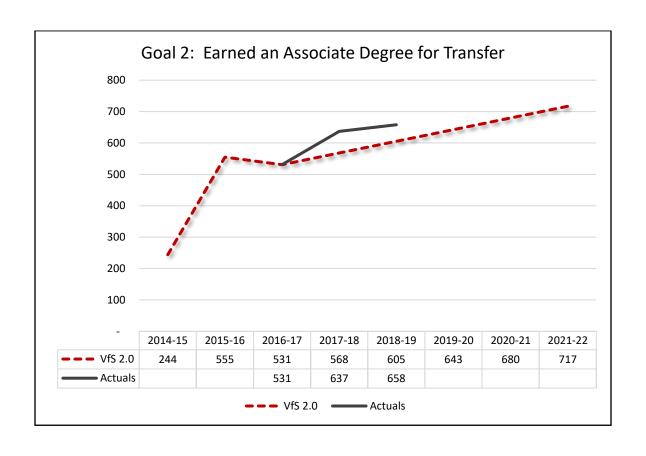
Data Source: CCCCO Student Success Metric Portal

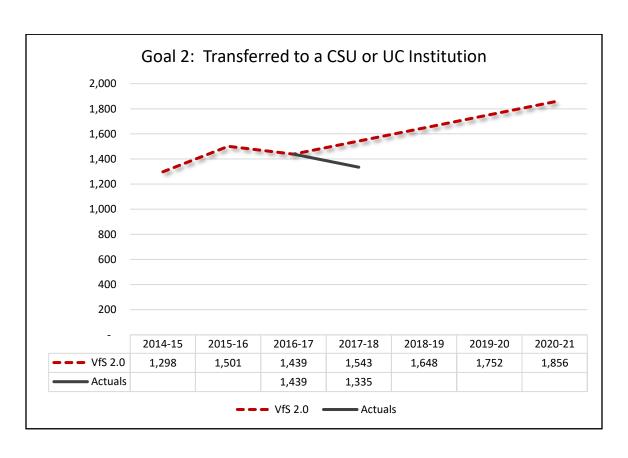
Baseline Year - Used to establish 2021-22 Goal							
Current Actual Data							
Annual Goal - Milestones toward 2021-22 Goal							

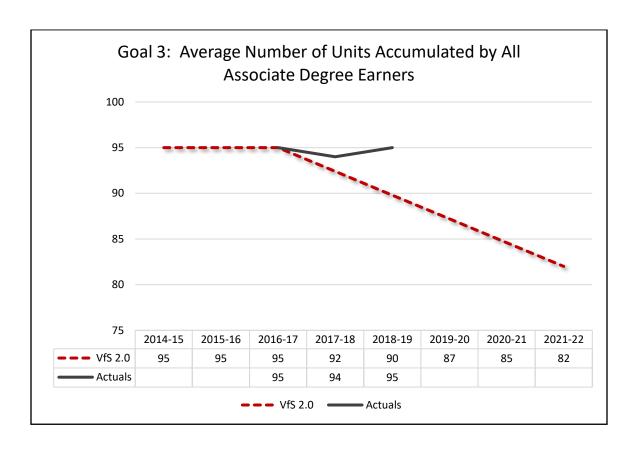


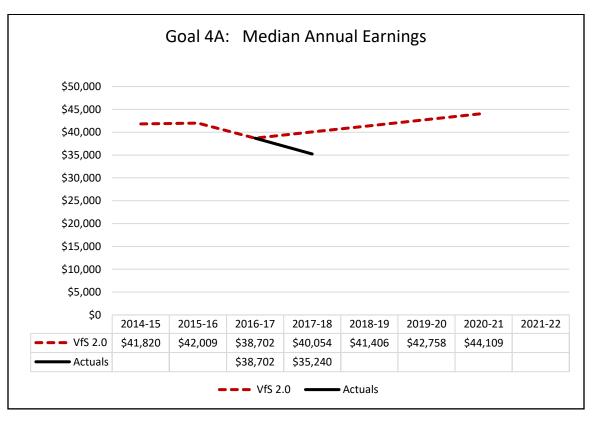




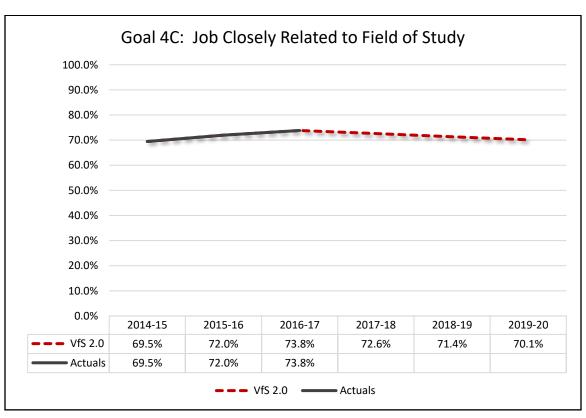












Santiago Canyon College Summary of Vision for Success Goals, 2014-15 through 2021-22

		2014-15	2015-16	2016-17	2017-18	2018-19	Annual Goal 2019-20	Annual Goal 2020-21	Annual Goal 2021-22	CCCCO Goal	SCC Goal 2021-22 (%)	SCC Goal 2021-22 (N)	Progress Toward Goal
Goal 1a	Earned an Associate Degree (AA/AS only, not ADT)	666	689	649	653	764	790	816	779	20%	20%	779	18%
Goal 1b	Earned a Chancellor's Office Approved Credit Certificate	973	958	843	939	989	1,023	1,057	1,012	20%	20%	1,012	17%
Goal 1c	Attained the Vision Goal Completion Definition	1,078	1,056	933	1,027	1,105	1,142	1,180	1,120	20%	20%	1,120	18%
Goal 2a	Earned an Associate Degree for Transfer	323	354	424	476	538	568	597	572	35%	35%	572	27%
Goal 2b	Transferred to a CSU or UC Institution	958	990	921	866	947	1,027	1,243	Metric Offset	35%	26%	1,243	-13%
Goal 3	Average Number of Units Accumulated by Associate Degree Earners	84	83	82	81	80	78	77	76	79	9%	76	3%
Goal 4c	Job Closely Related to Field of Study	83%	78%	73%	76%	79%	83%	Metric Offset		69%	83%	N/A	73%

Data Source: CCCCO Student Success Metric Portal

Baseline Year - Used to establish 2021-22 Goal

Current Actual Data

Annual Goal - Milestones toward 2021-22 Goal

