## RANCHO SANTIAGO COMMUNITY COLLEGE DISTRICT

website: Fiscal Resources Committee

## Agenda for March 19, 2025

1:30 p.m. - 3:00 p.m. Zoom Meeting

- 1. Welcome
- 2. State/District Budget Update Iris Ingram
  - Apportionment Memo February 20, 2025
  - 2023/24 Apportionment Recal Report Exhibit C RSCCD Statewide
  - 2023/24 Recal Reconciliation
  - 2024/25 Apportionment P1 Report Exhibit C RSCCD Statewide
  - LAO <u>The 2025-26 Budget: California Community Colleges</u>
  - SSC State Cash Receipts Below Forecast for January
  - SSC Bill Requiring Dual Enrollment Introduced
  - SSC Top Legislative Issues-February 21, 2025
  - SSC "Historic Final Mission" Says New Secretary of Education
  - SSC Government Shutdown Looming
  - SSC 2025-26 CalSTRS Postretirement Earnings Limitation
  - SSC Top Legislative Issues-March 7, 2025
  - SSC UCLA Forecast Mostly Unchanged but Lots of Uncertainty Ahead
  - DOF <u>Finance Bulletin-February 2025</u>
- 3. Projected 2024/25 Year-end Balances Satele, Hoffman, and O'Connor
- 4. Capital Outlay Lecturette Carri Matsumoto
- 5. Review of Prior Year Deficit Factor
- 6. Updated Budget Allocation Simulation
- 7. Annual Review of RSCCD Budget Allocation Model (BAM)
- 8. 2025/26 Proposed Meeting Schedule ACTION
- 9. Standing Report from District Council Tara Kubicka-Miller
- 10. Informational Handouts
  - District-wide expenditure report link: <u>https://intranet.rsccd.edu</u>
  - Vacant Funded Position List as of March 12, 2025
  - Monthly Cash Flow Summary as of February 28, 2025
  - <u>SAC Planning and Budget Committee Agendas and Minutes</u>
  - <u>SCC Budget Committee Agendas and Minutes</u>
- 11. Approval of FRC Minutes February 19, 2025- ACTION
- 12. Other

Next FRC Committee Meeting: April 16, 2025, 1:30-3:00 pm

The Rancho Santiago Community College District aspires to provide equitable, exemplary educational programs and services in safe, inclusive, and supportive learning environments that empower our diverse students and communities to achieve their personal, professional, and academic goals.

## California Community Colleges

MEMORANDUM

February 20, 2025

FS 25-02 | Via Website and Email

- TO: Chief Executive Officers Chief Business Officers
- **FROM:** Fiscal Services Unit College Finance and Facilities Planning Division
- RE: 2024-25 First Principal Apportionment

This memo describes the 2024-25 First Principal (P1) apportionment calculations for the Student Centered Funding Formula (SCFF) and various categorical programs. Associated exhibits are available on the Chancellor's Office <u>Fiscal Services Unit Apportionment Reports website</u>.

## **SCFF General Background**

The SCFF consists of three principal components – the base allocation, supplemental allocation, and student success allocation with the following parameters:

- The base allocation: consisting of 1) the basic allocation which relies on college and center size based on prior year data, and 2) the Full Time Equivalent Students (FTES) allocation which is based on current year FTES enrollment and a three-year average for credit FTES.
- The supplemental allocation, based on prior year data.
- The student success allocation, based on an average of three prior years of data.

Generally, the Chancellor's Office certifies apportionments three times per year with the Advance Apportionment (AD) released in July, First Principal (P1) and Recalculation (R1) in February, and Second Principal (P2) in June. Additional certification revisions are completed as necessary.

## SCFF 2024-25 P1

At 2024-25 P1, SCFF calculations reflect district reported FTES estimates, supplemental and student success metric data reported as of January 15, 2025, county reported property tax, district reported enrollment fees, estimated 2024-25 Education Protection Account (EPA) resources, and available general fund.

## **FTES Allocation**

If a district was opted-in to an optional Title 5 COVID-19 emergency conditions allowance in 2022-23, the emergency conditions allowance credit FTES is used as a data point in calculating the credit FTES three-year average.

## Chancellor's Office, College Finance and Facilities Planning

1102 Q Street, Sacramento, CA 95811 | 916.445.8752 | www.cccco.edu

### February 20, 2025

Growth has been applied to districts that reported an increase in FTES value above the prior year base value (2023-24 Applied #3) that exceeds the available restoration balance. Statewide growth need exceeded the statewide growth budget at 2024-25 P1. Growth applied beyond districts' growth targets was proportionally adjusted to not exceed the budget. Growth will be reassessed at 2024-25 P2 with updated FTES data.

## **Basic Allocation**

Prior year FTES data is used to determine the current year basic allocation for college and center size. If a district's reported FTES for a college or center is below the prior year funding size, the prior three FTES data years are used to determine eligibility for a stability protection. If a district was opted-in to the COVID-19 emergency conditions allowance in prior years, the emergency conditions allowance FTES is used to determine stability funding size. Declines in college or center FTES will not result in a reduction to base revenue until the third year after the decline, and there is no base revenue reduction if the college or center FTES has been restored back to or above the pre-decline amount.

## **Supplemental and Student Success Allocations**

The supplemental and student success allocations at 2024-25 P1 reflect metric data updates provided by districts through January 15, 2025.

## **Total Computational Revenue**

The 2024-25 P1 Total Computational Revenue (Max TCR) consists of the highest of the following three TCR calculations for each district: (A) TCR calculated by formula in 2024-25, (B) TCR stability protection (2023-24 calculated TCR plus COLA), or (C) Hold Harmless (2017-18 TCR plus yearly COLAs). At 2024-25 P1, the statewide SCFF Max TCR is \$9.70. billion.

## **Temporary Revenue Deficit**

The revenue deficit at 2024-25 P1 for non-basic aid districts increased to 7.12% compared to 4.72% at 2024-25 Advance September 2024. A significant part of the revenue deficit is attributable to the timing of available funding sources, mainly Education Protection Account (EPA) and local property tax revenues. The administration is anticipating an EPA budget that is roughly \$342 million higher than what is currently being used to calculate the SCFF. Ahead of 2024-25 P2, the Department of Finance will issue an updated estimate of transfers to the EPA account, at which time the SCFF will be processed reflecting latest EPA budget.

The administration anticipates property tax revenues will be roughly \$200 million higher than the estimates provided by counties for 2024-25 P1. Property tax revenues will be adjusted at each apportionment period to reflect the latest data. When timing of revenues is considered, the 2024-25 SCFF deficit is estimated to be around 1.5% to 2%. The Chancellor's Office will continue to collaborate with the Department of Finance and Legislature to fully fund the SCFF.

### February 20, 2025

SCFF Component	2024-25 P1 Amount (Statewide) (In Millions)
FTES Allocation	\$5,851
Basic Allocation	\$1,001
Supplemental Allocation	\$1,617
Student Success Allocation	\$1,029
SCFF Calculated Revenue (TCR A)	\$9,497
TCR Stability (TCR B)	\$9,510
Hold Harmless Revenue (TCR C)	\$8,790
2024-25 TCR (Max of A, B, or C)	\$9,702
Stability Protection Adjustment	\$71
Hold Harmless Protection Adjustment	\$135
Property Tax & ERAF	\$4,636
Less Property Tax Excess	(\$516)
Student Enrollment Fees	\$427
Education Protection Account (EPA)	\$1,053
State General Fund Allocation	\$3,470
Statewide Deficit Factor	6.51%
(Deficit)	(\$632)

#### February 20, 2025

2024-25 P1 TCR Status	Number of Districts
SCFF Calculated Revenue (TCR A)	30
TCR Stability (TCR B)	26
Hold Harmless Revenue (TCR C)	16

## 2024-25 P1 Exhibits

- Exhibit A (District Monthly Payments by Program)
- Exhibit B4 (County Monthly Payment Schedule)
- Exhibit C (Statewide and District SCFF details)
- Educational Revenue Augmentation Fund (ERAF) Memo
- ERAF and Property Tax Distribution by County and District

## SCFF 2023-24 R1

At 2023-24 R1, SCFF calculations were updated with actual FTES data, offsetting revenues, including district reported property tax, district reported student enrollment fees, and an updated annual certification of the Education Protection Account (EPA), and other minor adjustments.

Growth has been applied to districts that reported an increase in FTES value above the prior year base value (2022-23 Applied #3) that exceeds the available restoration balance. Statewide growth need exceeded the statewide growth budget at 2023-24 R1. Growth applied beyond districts' growth targets was proportionally adjusted to not exceed the budget.

The 2023-24 R1 Total Computational Revenue (Max TCR) consists of the highest of the following three TCR calculations for each district: (A) TCR calculated by formula in 2023-24, (B) TCR stability protection (2022-23 calculated TCR plus COLA), or (C) Hold Harmless (2017-18 TCR plus yearly COLAs). At 2023-24 R1, the statewide SCFF Max TCR is \$9.57 billion.

SCFF Component	2023-24 R1 Amount (Statewide) (In Millions)
FTES Allocation	\$5,964
Basic Allocation	\$986

### February 20, 2025

SCFF Component	2023-24 R1 Amount (Statewide) (In Millions)
Supplemental Allocation	\$1,434
Student Success Allocation	\$1,025
SCFF Calculated Revenue (TCR A)	\$9,409
TCR Stability (TCR B)	\$9,387
Hold Harmless Revenue (TCR C)	\$8,697
2023-24 TCR (Max of A, B, or C)	\$9,569
Stability Protection Adjustment	\$70
Hold Harmless Protection Adjustment	\$90
Property Tax & ERAF	\$4,579
Less Property Tax Excess	(\$454)
Student Enrollment Fees	\$413
Education Protection Account (EPA)	\$867
State General Fund Allocation	\$4,163
Deficit Factor	0.00%
(Deficit)	(\$0)

### February 20, 2025

2023-24 R1 TCR Status	Number of Districts
SCFF Calculated Revenue (TCR A)	35
TCR Stability (TCR B)	26
Hold Harmless Revenue (TCR C)	11

## **SCFF Funding Protections**

There are several funding protections applicable under the SCFF, summarized below.

Protection	Description
	Districts receive no less than their 2017-18 TCR plus applicable cumulative annual cost of living adjustments through 2024-25.
Hold Harmless (EDC 84750.4(h))	The 2022 Budget Act extended the Hold Harmless protection in a modified form. Starting in 2025-26, the Hold Harmless provision will no longer reflect cumulative COLAs over time. A district's 2024-25 TCR will represent its new "floor," below which it cannot drop.
Stability Protection (EDC 84750.4(g)(4)(A))	Commencing in 2020-21, declines in the SCFF TCR (excluding the hold harmless) are applicable in the year after the decline and include any applicable COLA.
FTES Restoration Protection (EDC 84750.4(d)(2)(D))	Ability to restore FTES that have declined in the previous 3 years.
Basic Allocation Protection (Title 5 § 58776)	Declines in college and center basic allocation tiers are effective 3 years after the initial decline. Increases or new colleges or centers are eligible for funding in the year following the increase or establishment.

## **SCFF Dashboard**

Since the adoption of the SCFF, the Chancellor's Office has collaborated with system partners to develop tools and resources to support SCFF implementation. The <u>SCFF Dashboard</u> provides analytics and visualizations about the California Community Colleges funding formula. There are three dashboard interfaces:

• Prior Formula Comparison to SCFF: Presents an analysis and comparison of the prior funding formula (SB 361) and SCFF. This data is updated each year after Recalculation. Data last

### February 20, 2025

updated February 2023 and will no longer be updated.

- Analysis of Counts and Patterns Across the SCFF: Provides analysis and trends in the SCFF supplemental and student success counts, funding protections, and race and ethnicity analyses. This data is updated each year after Recalculation. Data last updated June 2024.
- SCFF Resource Estimator: Provides districts with a planning tool to estimate funding amounts. This data is updated after each apportionment period. Data last updated September 2024.

The SCFF Resource Estimator, allows users to modify assumptions about levels of general enrollment, low-income student enrollment, and student success, in addition to cost of living adjustments to generate projections of funding levels in future years. The SCFF Resource Estimator is designed to provide outyear estimates. The SCFF Resource Estimator will be updated with 2024-25 P1 data in the coming weeks.

## **Categorical Programs**

A total of 62 categorical programs certified their district allocations at 2024-25 P1 totaling over \$2.8 billion. The following exhibits pertaining to 2024-25 P1 categorical program allocations can be found on our <u>website</u>:

- Exhibit A (District Monthly Payments by program)
- Exhibit A/B4 (Apprenticeship Training and Instruction, Local Education Agencies)
- Exhibit A/B-4 (Statewide Community College)

Additional information regarding categorical programs can be found in the Compendium of Allocations and Resources (the Compendium) on the <u>Budget News</u> web page.

## Contacts

For questions regarding the SCFF please email scff@cccco.edu.

For general questions regarding apportionment payments please email <u>apportionments@cccco.edu</u>.

For questions regarding specific categorical programs, please contact the appropriate staff specified in Appendix B: Summary of Categorical Program Accounting of the Compendium on the <u>Budget News</u> web page.

### California Community Colleges 2023-24 Recalculation Rancho Santiago CCD Exhibit C - Page 1

			Total Co	Exhibit C		Sources				
Total Computational	Revenue (TCR)		1010100			5001003				
I. Base Allocation (FTES +									\$ 183,72	23,057
II. Supplemental Allocatio										24,309
III. Student Success Alloca										91,488
					Stud	dent Centered Funding	Formula (SCFF) Calc	ulated Revenue (A)		38,854
						2022-2	3 SCFF Calculated F	Revenue + COLA (B)		01,351
							Hold Ha	rmless Revenue (C)		, 44,218
							Stability Prof	tection Adjustment		-
							Hold Harmless Prot	tection Adjustment		-
							2023-24 TCR	(Max of A, B, or C)	\$ 232,73	38,854
Revenue Sources										
Property Tax & ERAF									\$ 112,25	59,890
Less Property Tax Excess									. , .	_
Student Enrollment Fees									0.1/	48,688
Education Protection Acco	ount (EPA)	Minimum of at least	\$100 x Funded FTES		Funded FTES:	28 664 35	x Rate:	\$856.62		
State General Fund Alloca		Willing of at least			Tunded TTES.	20,004.35	A Hute.	<del>\$656.62</del>		54,430 75,846
									00,71	5,040
State General Fund Alloc	ation									
General Fund Allocation				\$ 84,620,620						
Full-Time Faculty Hiring (F	TFH) Allocation (2	2015-16 Funds Only	)	2,155,226						
	Sul	btotal State Genera	l Fund Allocation	\$86,775,846						
Adjustment(s)				-						
	Total State	e General Fund Allo	cation (Exhibit A)	\$86,775,846				Available Revenue	\$ 232,73	38,854
							2023-24 TCR	(Max of A, B, or C)	232,73	38.854
							0.0000%	Revenue Deficit		-
									•	
				Supporting	Sections					
Section Ia: FTES Data and	d Calculations									
variable	а	b	с	d	e	f = b + c + d + e	g = f	h	i = g +	h
							(except credit =			
	2021-22	2022-23	2023-24	2023-24	2023-24	2023-24	(a + b + f)/3)	2023-24	2023-2	
FTES Category	Applied #3	Applied #3	Restoration	2023-24 Decline	2023-24 Adjustment	Applied #1	2023-24 Applied #2	Growth	ZUZ3-Z Funde	
Credit	18,346.86	18,232.79	(96.37)	-	-	18,136.42	18,238.69	-		,238.69
Incarcerated Credit			-		-			-		-
Special Admit Credit	940.72	1,334.45	-	-	-	1,334.45	1,334.45	-	1,	,334.45
CDCP	5,636.03		467.29	-	-	6,683.29	6,683.29	137.38	6,	,820.67
Noncredit	1,279.37	1,510.83	759.71	-	-	2,270.54	2,270.54	-	2,	,270.54
Total FTES=>>>	26,202.98		1,130.63	-	-	28,424.70	28,526.97	137.38	28,	,664.35
Total Values=>>>		\$157,649,017	\$6,283,719	\$0	\$0					
Chang	ge from PY to CY=>>>			· · ·						
1		· · · · ·	,					I		
variable	j = g x l	k = h x l	I	m = j + k		n	o = f + h	p = n - o	q = p x	
	2023-24 Applied #2	2023-24	2023-24	2023-24		2023-24	2023-24	2023-24	2023-2 Unfunded	

variable	j = g x i	к = n x I	I	т = J + к
	2023-24			
	Applied #2	2023-24	2023-24	2023-24
FTES Category	Revenue	<b>Growth Revenue</b>	Rate \$*	Total Revenue
Credit	\$95,541,059	\$-	\$5,238.37	\$95,541,059
Incarcerated Credit	-	-	\$7,345.93	-
Special Admit Credit	9,802,772	-	\$7,345.93	9,802,772
CDCP	49,094,947	1,009,210	\$7,345.93	50,104,157
Noncredit	10,029,685	-	\$4,417.31	10,029,685
Total	\$164,468,463	\$1,009,210		\$165,477,673

Section Ib: 2023-24 FTES Emergency Conditions Allowance (ECA)					
variable	r	S	t	n = s + t	
	ECA	Reported 320	ECA	2023-24	
FTES Category	FTES	2023-24 R1 FTES	Applied	Applied #0	
Credit	-	18,136.42	-	18,136.42	
Incarcerated Credit	-	-	-	-	
Special Admit Credit	-	1,625.49	-	1,625.49	
CDCP	-	6,970.39	-	6,970.39	
Noncredit	-	2,270.54	-	2,270.54	
Total	-	29,002.84	-	29,002.84	

o = f + h	p = n - o	q = p x l	
		2023-24	
2023-24	2023-24	Unfunded FTES	
Applied #3	Unfunded FTES	Value	
18,136.42	-	\$-	
-	-	-	
1,334.45	291.04	2,137,959	
6,820.67	149.72	1,099,820	
2,270.54	-	-	
28,562.08	440.76	\$ 3,237,779	
	2023-24 Applied #3 18,136.42 1,334.45 6,820.67 2,270.54	2023-24 Applied #3 18,136.42 - 1,334.45 291.04 6,820.67 149.72 2,270.54 -	2023-24         2023-24         2023-24           Applied #3         Unfunded FTES         Value           18,136.42         \$         -           1,334.45         291.04         2,137,959           6,820.67         149.72         1,099,820           2,270.54         -         -

Total Value=>>> \$168,179,724

Definitions:	PY: 2022-23	CY: 2023-24			
PY App#3: PY App#1 plus PY Growth, is the base for CY.					
CY App#0: Reported FTES with any ECA or statutory protections. These FTES are used in the calculations of the CY funded FTES.					
CY App#1: Base for CY plus any restoration, decline or adjustment.					
CY App#2: FTES that will be funded not including growth. Includes Credit 3-year average.					
CY App#3: CY App#1 plus Growth. Used as the base for the following year.					
CY Adjustment: Alignment of FTES to available resources.					
Change Prior Year to Current Year: CY App#0 value minus PY App#3 value					
and is the sum of CY restoration, decline, growth and unapplied values					

### Page 10 of 41

#### California Community Colleges 2023-24 Recalculation Rancho Santiago CCD Exhibit C - Page 2

Section Ic: FTES Restoratio	v	w	У	z = (v + w + y) x l
FTES Category	2020-21	2021-22	2022-23	Total \$
Credit	3,450.15	-	-	\$ 18,073,172
Incarcerated Credit	-	-	-	-
Special Admit Credit	(610.91)	-	-	(4,487,700)
CDCP	(885.97)	-	-	(6,508,271)
Noncredit	(179.63)	-	-	(793,482)
Total	1,773.64	-	-	\$ 6,283,719

variable	aa	ab	ac = aa x ab
Variable		2022-23	2023-24
FTES Category	% target	Applied #3 FTES	Growth FTES
Credit	0.10%	18,232.79	17.92
Incarcerated Credit	0.10%	-	-
Special Admit Credit	0.10%	1,334.45	1.31
CDCP	0.10%	6,216.00	6.11
Noncredit	0.10%	1,510.83	1.49
Total		27,294.07	26.83
	Total G	owth FTES Value =>>> \$	154,568

### Section le: Basic Allocation

District Type/FTES	Funding Rate	Number of Colleges	Basic Allocation	FTES	Funding Rate	Number of Centers	Basic Allocation
Single College Districts				State Approved Centers	ers		
≥ 20,000	10,732,581.16	-	\$0	≥ 1,000	000 \$2,146,515.8	) 1	\$2,146,516
≥ 10,000 & < 20,000	8,586,065.27	-	-	Grandparented Centers	rs		
< 10,000	6,439,546.00	-	-	≥ 1,000	2,146,515.8	) 1	2,146,516
Multi-College Districts				≥ 750 & < 1,000	1,609,886.5	) -	-
≥ 20,000	8,586,065.27	-	-	≥ 500 & < 750	750 1,073,257.1	) -	-
≥ 10,000 & < 20,000	7,512,806.48	1	7,512,806	≥ 250 & < 500	536,629.4	) -	-
< 10,000	6,439,546.00	1	6,439,546	≥ 100 & < 250	268,316.3	) -	-
Additional Rural \$	2,048,172.33	-	-				
		Subtotal	\$13,952,352			Subtotal	\$4,293,032
						Total Basic Allocation	\$18,245,384
						Total FTES Allocation	165,477,673
					٦	otal Base Allocation	\$183,723,057

#### Section II: Supplemental Allocation

	Points		2022-23	Rate	Revenue	
Supplemental Allocation - Point Value \$1238.71	Folits		Headcount		nevenue	
AB540 Students	1		1,504	\$1,238.71	\$1,863,016	
Pell Grant Recipients	1		6,202	1,238.71	7,682,463	
Promise Grant Recipients	1		14,272	1,238.71	17,678,830	
		Totals	21,978		\$27,224,309	

Section III: Student Success Allocation							
All Students - Point Value \$730.42	Points	2020-21 Headcount	2021-22 Headcount	2022-23 Headcount	Three Year Average	Rate = Point Value x Points	Revenue
Associate Degrees for Transfer	4	1,220	1,146	1,104	1,156.67	\$ 2,921.68	\$3,379,406
Associate Degrees	3	1,255	1,329	1,176	1,253.33	2,191.26	2,746,376
Baccalaureate Degrees	3	16	7	15	12.67	2,191.26	27,756
Credit Certificates	2	583	450	1,030	687.67	1,460.84	1,004,570
Transfer Level Math and English	2	1,008	887	897	930.67	1,460.84	1,359,554
Transfer to a Four Year University	1.5	755	651	1,484	963.33	1,095.63	1,055,456
Nine or More CTE Units	1	4,762	3,785	4,776	4,441.00	730.42	3,243,792
Regional Living Wage	1	5,795	5,370	7,086	6,083.67	730.42	4,443,627
	All Students Subtotal	15,394	13,625	17,568	15,529.00		\$17,260,537
Pell Grant Recipients - Point Value \$184.24							
Associate Degrees for Transfer	6	583	542	545	556.67	\$ 1,105.43	\$615,355
Associate Degrees	4.5	532	574	532	546.00	829.07	452,673
Baccalaureate Degrees	4.5	3	5	11	6.33	829.07	5,251
Credit Certificates	3	194	165	289	216.00	552.71	119,386
Transfer Level Math and English	3	343	329	337	336.33	552.71	185,896
Transfer to a Four Year University	2.25	329	264	598	397.00	414.54	164,571
Nine or More CTE Units	1.5	1,395	1,492	1,404	1,430.33	276.36	395,283
Regional Living Wage	1.5	474	673	999	715.33	276.36	197,687
	Pell Grant Recipients Subtotal	3,853	4,044	4,715	4,204.00		\$2,136,102
Promise Grant Recipients - Point Value \$184.24							
Associate Degrees for Transfer	4	884	852	809	848.33	\$ 736.95	\$625,181
Associate Degrees	3	913	969	837	906.33	552.71	500,943
Baccalaureate Degrees	3	7	7	15	9.67	552.71	5,343
Credit Certificates	2	344	288	475	369.00	368.48	135,968
Transfer Level Math and English	2	600	501	497	532.67	368.48	196,275
Transfer to a Four Year University	1.5	475	427	914	605.33	276.36	167,288
Nine or More CTE Units	1	2,647	2,250	2,447	2,448.00	184.24	451,015
Regional Living Wage	1	1,217	1,655	2,222	1,698.00	184.24	312,836
	Promise Grant Recipients Subtotal	7,087	6,949	8,216	7,417.33		\$2,394,849
	Total Headcounts	26,334	24,618	30,499	27,150.33		
		,	, -	,	,	Success Allocation	\$21,791,488

### California Community Colleges 2023-24 Recalculation Statewide Totals Exhibit C - Page 1

			<b>T</b> .1.1 A	Exhibit C	-				
Total Computational			Total Co	omputational Reven	ue and Revenu	e Sources			
Total Computational									
I. Base Allocation (FTES +									\$ 6,950,700,0
II. Supplemental Allocatio									1,433,609,2
III. Student Success Alloca	ition								1,024,957,9
					Stu	dent Centered Funding			\$ 9,409,267,2
						2022-2	23 SCFF Calculated I	Revenue + COLA (B)	9,386,680,2
							Hold Ha	rmless Revenue (C)	8,696,694,9
							Stability Pro	tection Adjustment	70,110,6
							Hold Harmless Pro	tection Adjustment	89,525,4
							2023-24 TCR	(Max of A, B, or C)	\$ 9,568,903,3
Revenue Sources									
Property Tax & ERAF									\$ 4,579,103,0
Less Property Tax Excess									
									(453,850,1
Student Enrollment Fees									413,260,4
Education Protection Acco	ount (EPA)	Minimum of at leas	t \$100 x Funded FTE	5	Funded FTES:	1,094,175.25	x Rate:	varies	867,115,7
State General Fund Alloca	ation								4,163,274,2
State General Fund Alloc	ation								
General Fund Allocation				\$ 4,078,505,509					
Full-Time Faculty Hiring (F	FTFH) Allocation (2	015-16 Funds Only	')	84,768,757					
	Sub	total State Genera	al Fund Allocation	\$4,163,274,266					
Adjustment(s)				(2,462,153)					
	Total State	General Fund Allo	cation (Exhibit A)	\$4,160,812,113				Available Revenue	\$ 9,568,903,3
							2022-24 TCP	(Max of A, B, or C)	9,568,903,3
	ut a d Diataiata								
8 Fully Community Suppo	orted Districts						0.0000%	Revenue Deficit	÷ ۶
				Supporting	Sections				
Section Ia: FTES Data an	d Calculations								
variable	а	b	с	d	е	f = b + c + d + e	g = f	h	i = g + h
							(except credit =		
							(a + b + f)/3)		
	2021-22	2022-23	2023-24	2023-24	2023-24	2023-24	2023-24	2023-24	2023-24
FTES Category	Applied #3	Applied #3	Restoration	Decline	Adjustment	Applied #1	Applied #2	Growth 529.50	Funded 953,070
Credit	988,930.49	966,429.10	9,189.24	(60,263.75)	(13,090.46)		952,541.24		
Incarcerated Credit	4,988.11	5,764.96	128.60	(15.70)	(394.32)	5,483.54	5,483.54	56.25	5,539.
Special Admit Credit	37,776.67	41,532.54	944.23	9,664.99	4,270.79	56,412.55	56,412.55	2,010.73	58,423.
CDCP	40,664.65	41,185.15	734.34	2,170.57	5,420.34	49,510.40	49,510.40	1,025.14	50,535.
Noncredit	29,235.82	27,724.65	1,762.61	(3,189.37)	108.83	26,406.72	26,406.72	199.18	26,605.
Total FTES=>>>	1,101,595.73	1,082,636.41	12,759.02	(51,633.26)	(3,684.83)	1,040,077.34	1,090,354.45	3,820.80	1,094,175.
Total Values=>>>		\$5,848,225,144	\$69,354,226	(\$243,956,602)	\$0				
Chan	ge from PY to CY=>>>	(\$76,470,001)				<b>_</b>			
Chan		(\$. 5, 4, 6, 601)							
variable	j = g x l	k = h x l		m = j + k		n	o = f + h	p = n - o	q = p x l
	2023-24			,					2023-24
	Applied #2	2023-24	2023-24	2023-24		2023-24	2023-24	2023-24	Unfunded FTE
FTES Category	Revenue	Growth Revenue	Rate \$*	Total Revenue		Applied #0	Applied #3	Unfunded FTES	Value
Credit	\$5,001,923,947	\$ 2,773,721	\$5,238.37	\$5,004,697,668		909,021.93	902,793.63	6,228.30	\$ 32,775,7
ncarcerated Credit	40,436,191	413,951	\$7,345.93	40,850,142		5,656.83	5,539.79	117.04	859,7
Special Admit Credit	415,270,968	14,808,868	\$7,345.93	430,079,836		62,451.29	58,423.28	4,028.01	29,747,0
		7,530,620	. ,	371,230,384		51,671.24	50,535.54	1,135.70	8,342,3
CDCP	363,699,764	879,840	\$7,345.93	117,526,575		26,605.90	26,605.90	(0.00)	0,542,1
Noncredit	116,646,735		\$4,417.31			1,055,407.19			ć 71 705 7
Total	\$5,937,977,605	\$26,407,000		\$5,964,384,605		, ,	1,043,898.14	11,509.05	\$ 71,725,3
*Rates reflect statewide rate	es applicable to the	majority of districts.			Total Value=>>>	\$5,771,755,143			
						D-fi-W-			
Section Ib: 2023-24 FTES						Definitions:		PY: 2022-23	CY: 2023-24
variable	r	S Laga	t	n = s + t		PY App#3: PY App#1 plus P			
	ECA	Reported 320	ECA	2023-24		CY App#0: Reported FTES v		ry protections. These F1	ES are used in
TES Category	FTES	2023-24 R1 FTES	Applied	Applied #0			of the CY funded FTES.		
Credit	38,305.87	900,023.40	8,998.53	909,021.93		CY App#1: Base for CY plus			
ncarcerated Credit	713.96	5,317.62	339.21	5,656.83		CY App#2: FTES that will be	e funded not including §	growth. Includes Credit	3-year average.
Special Admit Credit	1 338 39	63 117 12	(665.83)	62 451 29		CY App#3: CY App#1 plus G	rowth Used as the ha	o for the following year	

CY App#3: CY App#1 plus Growth. Used as the base for the following year.

CY Adjustment: Alignment of FTES to available resources.

Change Prior Year to Current Year: CY App#0 value minus PY App#3 value

and is the sum of CY restoration, decline, growth and unapplied values

62,451.29

51,671.24

26,605.90

1,055,407.19

(665.83)

(31.21)

1,012.29

9,652.99

1,338.39

3,517.94

44,813.33

937.17

63,117.12

51,702.45

25,593.61

1,045,754.20

Special Admit Credit

Total

CDCP

Noncredit

### Page 12 of 41

#### California Community Colleges 2023-24 Recalculation Statewide Totals Exhibit C - Page 2

variable	v	w	У	z = (v + w + y) x l
FTES Category	2020-21	2021-22	2022-23	Total \$
Credit	13,191.27	6,202.75	22,603.03	\$ 220,934,263
Incarcerated Credit	101.64	7.50	(250.24)	(1,016,117)
Special Admit Credit	(1,336.28)	100.81	(972.97)	(16,267,138)
CDCP	2,275.17	(53.25)	545.50	20,329,265
Noncredit	1,767.86	(123.36)	1,687.01	14,716,323
Total	15,999.66	6,134.45	23,612.33	\$ 238,696,596

Section Id: FTES Growth	Authority		
variable	аа	ab 2022-23	ac = aa x ab 2023-24
FTES Category	% target	Applied #3 FTES	Growth FTES
Credit		966,429.10	4,404.14
Incarcerated Credit		5,764.96	69.40
Special Admit Credit		41,532.54	173.97
CDCP		41,185.15	159.83
Noncredit		27,724.65	92.21
Total		1,082,636.41	4,899.54
	Total Gr	owth FTES Value =>>>	\$ 26,407,000

### Section le: Basic Allocation

District Type/FTES	Funding Rate	Number of Colleges	Basic Allocation	FTES	Funding Rate	Number of Centers	Basic Allocation
Single College Districts				State Approved Centers			
≥ 20,000	10,732,581.16	3	\$32,197,743	≥ 1,000	\$2,146,515.89	40	\$85,860,640
≥ 10,000 & < 20,000	8,586,065.27	23	197,479,495	Grandparented Centers			
< 10,000	6,439,546.00	23	148,109,558	≥ 1,000	2,146,515.89	16	34,344,256
Multi-College Districts				≥ 750 & < 1,000	1,609,886.50	3	4,829,658
≥ 20,000	8,586,065.27	1	8,586,065	≥ 500 & < 750	1,073,257.10	4	4,293,028
≥ 10,000 & < 20,000	7,512,806.48	23	172,794,538	≥ 250 & < 500	536,629.40	8	4,293,032
< 10,000	6,439,546.00	42	270,460,932	≥ 100 & < 250	268,316.39	2	536,632
Additional Rural \$	2,048,172.33	11	22,529,892			_	
		Subtotal	\$852,158,223			Subtotal	\$134,157,246
						Total Basic Allocation	\$986,315,469
						Total FTES Allocation	5,964,384,605
					Тс	otal Base Allocation	\$6,950,700,074

### Section II: Supplemental Allocation

	Points		2022-23	Rate	Revenue	l
Supplemental Allocation - Point Value \$1238.71			Headcount         Rate           45,021         \$1,238.71           382,900         1,238.71           729,422         1,238.71		L	
AB540 Students	1		45,021	\$1,238.71	\$55,767,844	ł
Pell Grant Recipients	1		382,900	1,238.71	474,301,017	ł
Promise Grant Recipients	1		729,422	1,238.71	903,540,342	
		Totals	1,157,343		\$1,433,609,203	ł

Section III: Student Success Allocation							
All Students - Point Value \$730.42	Points	2020-21 Headcount	2021-22 Headcount	2022-23 Headcount	Three Year	Rate = Point Value x Points	Revenue
Associate Degrees for Transfer	4	63,289	58,813	53,922	Average 58,674.67		\$171,428,407
5	3	62,853	,		,	. ,	136,483,202
Associate Degrees			63,221	60,782	62,285.33	2,191.26	
Baccalaureate Degrees	3	271	296	243	270.00	2,191.26	591,639
Credit Certificates	2	21,593	23,834	25,465	23,630.67	1,460.84	34,520,582
Transfer Level Math and English	2	51,275	46,737	52,247	50,086.33	1,460.84	73,168,042
Transfer to a Four Year University	1.5	72,896	79,309	68,760	73,655.00	1,095.63	80,698,538
Nine or More CTE Units	1	187,049	171,400	185,112	181,187.00	730.42	132,342,459
Regional Living Wage	1	182,842	190,121	187,981	186,981.33	730.42	136,574,750
	All Students Subtotal	642,068	633,731	634,512	636,770.33		\$765,807,619
Pell Grant Recipients - Point Value \$184.24							
Associate Degrees for Transfer	6	35,472	32,445	29,933	32,616.67	\$ 1,105.43	\$36,055,399
Associate Degrees	4.5	33,822	34,090	32,886	33,599.33	829.07	27,856,245
Baccalaureate Degrees	4.5	124	150	109	127.67	829.07	105,844
Credit Certificates	3	9,218	10,339	10,849	10,135.33	552.71	5,601,943
Transfer Level Math and English	3	18,184	17,548	20,769	18,833.67	552.71	10,409,639
Transfer to a Four Year University	2.25	34,565	35,620	30,401	33,528.67	414.54	13,898,834
Nine or More CTE Units	1.5	82,832	76,915	84,191	81,312.67	276.36	22,471,334
Regional Living Wage	1.5	50,868	60,149	59,535	56,850.67	276.36	15,711,094
	Pell Grant Recipients Subtotal	265,085	267,256	268,673	267,004.67		\$132,110,332
Promise Grant Recipients - Point Value \$184.24							
Associate Degrees for Transfer	4	47,880	44,092	40,285	44,085.67	\$ 736.95	\$32,489,044
Associate Degrees	3	47,263	47,640	45,732	46,878.33	552.71	25,910,325
Baccalaureate Degrees	3	179	211	170	186.67	552.71	103,173
Credit Certificates	2	13,893	15,391	15,854	15,046.00	368.48	5,544,096
Transfer Level Math and English	2	28,923	25,883	29,009	27,938.33	368.48	10,294,609
Transfer to a Four Year University	1.5	47,296	50,206	42,695	46,732.33	276.36	12,914,814
Nine or More CTE Units	1	123,335	112,484	120,425	118,748.00	184.24	21,877,908
Regional Living Wage	1	88,057	103,252	100,260	97,189.67	184.24	17,906,039
	Promise Grant Recipients Subtotal	396,826	399,159	394,430	396,805.00		\$127,040,008
	Total Headcounts	1,303,979	1,300,146	1,297,615	1,300,580.00		
		· · ·		· · ·	Total Student	Success Allocation	\$1,024,957,959

Γ

### FY 23/24 Apportionment Reconciliation

	23/24 @ P2 Exhibit C	Booked FY 23/24	23/24 Recal	
Base Allocation	184,729,166		183,723,057	-
Supplemental	27,224,309		27,224,309	
Student Success	21,791,488		21,791,488	_
	233,744,963	-	232,738,854	-
booked		229,070,064	3,668,790	increase
Property Tax & ERAF	114,241,873	112,259,890	112,259,890	
Student Enrollment	8,657,316	9,148,688	9,148,688	
EPA	24,998,232	37,890,214	24,554,430	
General Fund	65,417,335	65,417,335	86,775,846	
	213,314,756	224,716,127	232,738,854	_
A/R		4,353,937		
		229,070,064		
Deficit	(20,430,207)		-	

(20,430,207)

# California Community Colleges 2023-24 Second Principal Rancho Santiago CCD Exhibit C - Page 1 Total Computational Revenue and Revenue Sources

Total Computational Revenue (TCR)								
I. Base Allocation (FTES + Basic Allocation)							\$	184,729,166
II. Supplemental Allocation								27,224,309
III. Student Success Allocation								21,791,488
			S	tudent Centered Funding	Formula (SCFF) Ca	alculated Revenue (A)	\$	233,744,963
				2022-	-23 SCFF Calculate	d Revenue + COLA (B)		223,801,351
					Hold	Harmless Revenue (C)		211,844,218
						rotection Adjustment		-
						rotection Adjustment		-
					2023-24 T	CR (Max of A, B, or C)	\$	233,744,963
Revenue Sources								
Property Tax & ERAF							\$	114,241,873
Less Property Tax Excess								-
Student Enrollment Fees								8,657,316
Education Protection Account (EPA)	Ainimum of at least \$100 x Funded FTE	s	Funded FTE	S: 28,827.28	x Rate	\$867.17	1	24,998,232
State General Fund Allocation							1	65,417,335
State General Fund Allocation								
General Fund Allocation		\$ 63,2	52,109					
Full-Time Faculty Hiring (FTFH) Allocation (20	15-16 Funds Only)	2,1	55,226					
Subtr	otal State General Fund Allocation	\$65,4	17,335					
Adjustment(s)			(					
Total State G	eneral Fund Allocation (Exhibit A)	\$65,4	17,335			Available Revenue	\$	213,314,756
					2023-24 T	CR (Max of A, B, or C)	0	233,744,963
	See memo fo	or additional inf	ormation regarding reve	enue deficit at 2023-24 P2	8.7404%	Revenue Deficit	S	(20,430,207)

California Community Colleges 2023-24 Recalculation Rancho Santiago CCD

			Exhibit C							
	Total C	omputa	tional Reven	ue and Reven	ue Sources					
Total Computational Revenue (TC	R)									
I. Base Allocation (FTES + Basic Allocation	)								\$	183,723,057
II. Supplemental Allocation										27,224,309
III. Student Success Allocation										21,791,488
				St	udent Centered Funding				\$	232,738,854
					2022-	-23 SCFF (		Revenue + COLA (B)		223,801,351
								larmless Revenue (C)		211,844,218
								rotection Adjustment		-
						_		rotection Adjustment CR (Max of A, B, or C)		-
Revenue Sources							23-24 10	R (Wax OF A, B, OF C)	Ş	232,738,854
Property Tax & ERAF										
Less Property Tax Excess									\$	112,259,890
										-
Student Enrollment Fees										9,148,688
Education Protection Account (EPA)	Minimum of at least \$100 x Funded FTE	S		Funded FTES:	28,664.35	x	Rate:	\$856.62		24,554,430
State General Fund Allocation										86,775,846
State General Fund Allocation										
General Fund Allocation		\$	84,620,620							
Full-Time Faculty Hiring (FTFH) Allocation	(2015-16 Funds Only)		2,155,226							
s	ubtotal State General Fund Allocation		\$86,775,846							
Adjustment(s)			-							
Total Sta	te General Fund Allocation (Exhibit A)		\$86,775,846					Available Revenue	\$	232,738,854
						20	23-24 TC	R (Max of A, B, or C)		232,738,854
						0.0	000%	Revenue Deficit	\$	-

#### California Community Colleges 2024-25 First Principal Rancho Santiago CCD Exhibit C - Page 1

i otal	Compu	itational Reven	ue and Revenu	e Sources						
Total Computational Revenue (TCR)										
. Base Allocation (FTES + Basic Allocation)									\$	188,001,608
I. Supplemental Allocation										29,767,887
II. Student Success Allocation										22,430,095
			Stu	ident Centered Fund	•				· Ý	240,199,590
				20	)23-24 S			evenue + COLA (		235,229,160
								mless Revenue (		214,110,951
								ection Adjustme		-
					Ho			ection Adjustme		
						2024-25	S ICR (	Max of A, B, or	C) \$	240,199,590
Revenue Sources Property Tax & ERAF										
Less Property Tax Excess									\$	121,234,721
Student Enrollment Fees										-
									_	7,701,685
Education Protection Account (EPA) Minimum of at least \$100 x Funded F	res		Funded FTES:	28,952.44	х	R	ate: Ş	51,105.80		32,015,508
State General Fund Allocation										62,153,946
State General Fund Allocation										
General Fund Allocation	\$	59,975,659								
Full-Time Faculty Hiring (FTFH) Allocation (2015-16 Funds Only)		2,178,287								
Subtotal State General Fund Allocatio	n	\$62,153,946								
Adjustment(s)		-								
State General Fund Allocation (Includes Deferral to be Paid in 2025-20	5)	\$62,153,946					A	vailable Revenu	Je \$	223,105,860
State General Fund Certification (Exhibit A	N)	\$57,783,428				2024-25	5 TCR (	Max of A, B, or	C)	240,199,590
Deferral Amoun	nt	\$4,370,518				7.1165%		Revenue Defi		(17,093,730)
		Supporting	Sections							

variable	а	b	с	d	e	f = b + c + d + e	g = f (except credit = (a + b + f)/3)	h	i = g + h
	2022-23	2023-24	2024-25	2024-25	2024-25	2024-25	2024-25	2024-25	2024-25
FTES Category	Applied #3	Applied #3	Restoration	Decline	Adjustment	Applied #1	Applied #2	Growth	Funded
Credit	18,232.79	18,136.42	-	-	-	18,136.42	18,168.54	-	18,168.54
Incarcerated Credit	-	-	-	-	-	-	-	-	-
Special Admit Credit	1,334.45	1,334.45	-	-	-	1,334.45	1,334.45	-	1,334.45
CDCP	6,216.00	6,820.67	-	-	-	6,820.67	6,820.67	-	6,820.67
Noncredit	1,510.83	2,270.54	-	-	-	2,270.54	2,270.54	358.23	2,628.77
Total FTES=>>>	27,294.07	28,562.08	-	-	-	28,562.08	28,594.20	358.23	28,952.44
Total Values=>>>		\$166,706,824	\$0	\$0	\$0				
Chang	a from DV to CV->>>	61E 40E 02E							

Change from PY to CY=>>> \$15,495,925

variable	j = g x l	j = g x l k = h x l		m = j + k
	2024-25			
	Applied #2	2024-25	2024-25	2024-25
FTES Category	Revenue	<b>Growth Revenue</b>	Rate \$*	Total Revenue
Credit	\$96,191,962	\$-	\$5,294.42	\$96,191,962
Incarcerated Credit	-	-	\$7,424.53	-
Special Admit Credit	9,907,662	-	\$7,424.53	9,907,662
CDCP	50,640,271	-	\$7,424.53	50,640,271
Noncredit	10,137,003	1,599,357	\$4,464.58	11,736,360
Total	\$166,876,898	\$1,599,357		\$168,476,255

variable	r	s	t	n = s + t
	ECA	Reported 320	ECA	2024-25
FTES Category	FTES	2024-25 P1 FTES	Applied	Applied #0
Credit	-	19,086.66	-	19,086.66
Incarcerated Credit	-	-	-	-
Special Admit Credit	-	1,866.50	-	1,866.50
CDCP	-	7,409.11	-	7,409.11
Noncredit	-	2,751.18	-	2,751.18
Total	-	31,113.45	-	31,113.45

n	o = f + h	p = n - o	q = p x l
			2024-25
2024-25	2024-25	2024-25	Unfunded FTES
Applied #0	Applied #3	Unfunded FTES	Value
19,086.66	18,136.42	950.24	\$ 5,030,973
-	-	-	-
1,866.50	1,334.45	532.05	3,950,220
7,409.11	6,820.67	588.44	4,368,877
2,751.18	2,628.77	122.41	546,498
31,113.45	28,920.31	2,193.14	\$ 13,896,568

Total Value=>>> \$182,202,749

Definitions:	PY: 2023-24	CY: 2024-25
PY App#3: PY App#1 plus PY Growth, is the base for	or CY.	•
CY App#0: Reported FTES with any ECA or statutor the calculations of the CY funded FTES.	y protections. These FI	TES are used in
CY App#1: Base for CY plus any restoration, decline	e or adjustment.	
CY App#2: FTES that will be funded not including g	rowth. Includes Credit	3-year average.
CY App#3: CY App#1 plus Growth. Used as the bas	e for the following year	r.
CY Adjustment: Alignment of FTES to available res	ources.	
Change Prior Year to Current Year: CY App#0 valu	e minus PY App#3 valu	e
and is the sum of CY restoration, decline	growth and unapplied	values

### Page 15 of 41

#### California Community Colleges 2024-25 First Principal Rancho Santiago CCD Exhibit C - Page 2

variable	v	w	У	z = (v + w + y) x l
FTES Category	2021-22	2022-23	2023-24	Total \$
Credit	-	-	-	\$-
Incarcerated Credit	-	-	-	-
Special Admit Credit	-	-	-	-
CDCP	-	-	-	-
Noncredit	-	-	-	-
Total	-	-	-	\$ -

variable	аа	ab 2023-24	ac = aa x ab 2024-25				
FTES Category	% target	Applied #3 FTES	Growth FTES				
Credit	0.12%	18,136.42	21.22				
Incarcerated Credit	0.12%	-	-				
Special Admit Credit	0.12%	1,334.45	1.56				
CDCP	0.12%	6,820.67	7.98				
Noncredit	0.12%	2,270.54	2.66				
Total		28,562.08	33.42				
	Total Growth FTES Value =>>> \$						

### Section Ie: Basic Allocation

District Type/FTES	Funding Rate	Number of Colleges	Basic Allocation	FTES		Funding Rate	Number of Centers	Basic Allocation
Single College Districts				State Approved Centers				
≥ 20,000	10,847,419.78	-	\$0	≥ 1,000		\$2,169,483.61	1	\$2,169,484
≥ 10,000 & < 20,000	8,677,936.16	-	-	Grandparented Centers				
< 10,000	6,508,449.14	-	-	≥ 1,000		2,169,483.61	1	2,169,484
Multi-College Districts				≥ 750 & < 1,000		1,627,112.28	-	-
≥ 20,000	8,677,936.16	1	8,677,936	≥ 500 & < 750		1,084,740.95	-	-
≥ 10,000 & < 20,000	7,593,193.50	-	-	≥ 250 & < 500		542,371.33	-	-
< 10,000	6,508,449.14	1	6,508,449	≥ 100 & < 250		271,187.37	-	-
Additional Rural \$	2,070,087.77		-					
		Subtotal	\$15,186,385				Subtotal	\$4,338,968
					-		Total Basic Allocation	\$19,525,353
							Total FTES Allocation	168,476,255
						Т	otal Base Allocation	\$188,001,608

#### Section II: Supplemental Allocation

Supplemental Allocation - Point Value \$1251.96	Points		2023-24 Headcount	Rate	Revenue
AB540 Students	1		1,803	\$1,251.96	\$2,257,286
Pell Grant Recipients	1		6,688	1,251.96	8,373,118
Promise Grant Recipients	1		15,286	1,251.96	19,137,483
		Totals	23.777		\$29.767.887

Section III: Student Success Allocation							
All Students - Point Value \$738.23	Points	2021-22 Headcount	2022-23 Headcount	2023-24 Headcount	Three Year Average	Rate = Point Value x Points	Revenue
Associate Degrees for Transfer	4	1,146	1,104	1,112	1,120.67	\$ 2,952.94	\$3,309,260
Associate Degrees	3	1,329	1,176	1,276	1,260.33	2,214.70	2,791,265
Baccalaureate Degrees	3	7	15	19	13.67	2,214.70	30,268
Credit Certificates	2	450	1,030	1,392	957.33	1,476.47	1,413,473
Transfer Level Math and English	2	887	897	947	910.33	1,476.47	1,344,079
Transfer to a Four Year University	1.5	651	1,484	1,183	1,106.00	1,107.35	1,224,731
Nine or More CTE Units	1	3,785	4,776	4,716	4,425.67	738.23	3,267,180
Regional Living Wage	1	5,370	7,086	5,100	5,852.00	738.23	4,320,149
	All Students Subtotal	13,625	17,568	15,745	15,646.00		\$17,700,405
Pell Grant Recipients - Point Value \$186.21							
Associate Degrees for Transfer	6	542	545	603	563.33	\$ 1,117.26	\$629,388
Associate Degrees	4.5	574	532	587	564.33	837.94	472,879
Baccalaureate Degrees	4.5	5	11	9	8.33	837.94	6,983
Credit Certificates	3	165	289	331	261.67	558.63	146,174
Transfer Level Math and English	3	329	337	388	351.33	558.63	196,265
Transfer to a Four Year University	2.25	264	598	482	448.00	418.97	187,699
Nine or More CTE Units	1.5	1,492	1,404	1,714	1,536.67	279.31	429,213
Regional Living Wage	1.5	673	999	455	709.00	279.31	198,034
	Pell Grant Recipients Subtotal	4,044	4,715	4,569	4,442.67		\$2,266,635
Promise Grant Recipients - Point Value \$186.21							
Associate Degrees for Transfer	4	852	809	819	826.67	\$ 744.84	\$615,733
Associate Degrees	3	969	837	943	916.33	558.63	511,890
Baccalaureate Degrees	3	7	15	16	12.67	558.63	7,076
Credit Certificates	2	288	475	574	445.67	372.42	165,975
Transfer Level Math and English	2	501	497	547	515.00	372.42	191,796
Transfer to a Four Year University	1.5	427	914	693	678.00	279.31	189,375
Nine or More CTE Units	1	2,250	2,447	2,915	2,537.33	186.21	472,475
Regional Living Wage	1	1,655	2,222	1,097	1,658.00	186.21	308,735
	Promise Grant Recipients Subtotal	6,949	8,216	7,604	7,589.67		\$2,463,055
	Total Headcounts	24,618	30,499	27,918	27,678.33		
		_ ,,			,	Success Allocation	\$22,430,095

### California Community Colleges 2024-25 First Principal Statewide Totals Exhibit C - Page 1

			Total Co	mputational Reven		Sources			
Total Computational	Revenue (TCR)			•					
I. Base Allocation (FTES +	Basic Allocation)								\$ 6,851,658,932
II. Supplemental Allocatio	on								1,616,553,915
III. Student Success Alloca	ation							_	1,028,670,283
					Stud	lent Centered Funding F			\$ 9,496,883,130
						2023-2	4 SCFF Calculated F	Revenue + COLA (B)	9,509,946,398
								rmless Revenue (C)	8,789,749,603
								tection Adjustment	70,980,403
							r	tection Adjustment	134,540,886
_							2024-25 TCR	(Max of A, B, or C)	\$ 9,702,404,419
Revenue Sources									
Property Tax & ERAF									\$ 4,636,385,133
Less Property Tax Excess									(516,412,330
Student Enrollment Fees		r							427,322,644
Education Protection Acc	. ,	Minimum of at leas	t \$100 x Funded FTES		Funded FTES:	1,064,140.76	x Rate:	varies	1,053,335,800
State General Fund Alloca	ation								3,469,738,876
State General Fund Alloc	cation								
General Fund Allocation				\$ 3,384,063,094					
Full-Time Faculty Hiring (	FTFH) Allocation (2	2015-16 Funds Only	')	85,675,782					
	Sul	ototal State Genera	I Fund Allocation	\$3,469,738,876					
Adjustment(s)				(4,135,876)					
	nd Allocation (Incl	udes Deferral to be	e Paid in 2025-26)	\$3,465,603,000				Available Revenue	\$ 9,070,370,123
	State G	eneral Fund Certifi	cation (Exhibit A)	\$3,221,910,000			2024-25 TCR	(Max of A, B, or C)	9,702,404,419
8 Fully Community Suppo	orted Districts		Deferral Amount	\$243,693,000			6.5142%	Revenue Deficit	
o runy community suppo							0.0112/0		¢ (002)00 ()250)
				Supporting	Sections				
Section Ia: FTES Data an	nd Calculations							1	
variable	а	b	с	d	e	f = b + c + d + e	g = f (except credit = (a + b + f)/3)	h	i = g + h
	2022-23	2023-24	2024-25	2024-25	2024-25	2024-25	2024-25	2024-25	2024-25
FTES Category	Applied #3	Applied #3	Restoration	Decline	Adjustment	Applied #1	Applied #2	Growth	Funded
Credit	966,429.10	902,793.63	15,917.69	(18,421.67)	2,012.87	902,302.51	923,841.75	3,331.18	927,172.93
Incarcerated Credit	5,764.96	5,539.79	(339.64)	(106.62)	(218.45)	4,875.08	4,875.08	85.42	4,960.50

(339.64) (106.62) (218.45) Incarcerated Credit 5,764.96 5,539.79 4,875.08 4,875.08 Special Admit Credit 41,532.54 58,423.28 (758.02) (3,218.21) (249.20) 54,197.85 54,197.85 CDCP 41,185.15 50,535.54 (1,767.26) (1,141.25) (448.36) 47,178.67 47,178.67 Noncredit 27,724.65 26,605.90 1,749.32 1,655.67 (882.34) 29,128.55 29,128.55 Total FTES=>>> 1,082,636.41 1,043,898.14 14,802.09 (21,232.09) 214.51 1,037,682.66 1,059,221.90 Total Values=>>> \$5,761,020,068 \$70,821,704 (\$123,987,618) \$0 \$101,703,994 Change from PY to CY=>>>

j = g x l	k = h x l	Ι	m = j + k
2024-25			
Applied #2	2024-25	2024-25	2024-25
Revenue	<b>Growth Revenue</b>	Rate \$*	Total Revenue
\$4,902,726,729	\$ 17,647,512	\$5,294.42	\$4,920,374,241
36,352,857	644,584	\$7,424.53	36,997,441
403,222,409	4,695,485	\$7,424.53	407,917,894
350,279,385	3,063,997	\$7,424.53	353,343,382
130,046,683	2,042,422	\$4,464.58	132,089,105
\$5,822,628,063	\$28,094,000		\$5,850,722,063
	2024-25 Applied #2 Revenue \$4,902,726,729 36,352,857 403,222,409 350,279,385 130,046,683	2024-25         2024-25           Applied #2         2024-25           Revenue         Growth Revenue           \$4,902,726,729         \$         17,647,512           36,352,857         644,584           403,222,409         4,695,485           350,279,385         3,063,997           130,046,683         2,042,422	2024-25 Applied #2         2024-25 Growth Revenue         2024-25 Revenue           \$4,902,726,729         \$ 17,647,512         \$5,294.42           36,352,857         644,584         \$7,424.53           403,222,409         4,695,485         \$7,424.53           350,279,385         3,063,997         \$7,424.53           130,046,683         2,042,422         \$4,464.58

\*Rates reflect statewide rates applicable to the majority of districts.

Section Ib: 2024-25 FTES Er	Section Ib: 2024-25 FTES Emergency Conditions Allowance (ECA)											
variable	r	S	t	n = s + t								
	ECA	Reported 320	ECA	2024-25								
FTES Category	FTES	2024-25 P1 FTES	Applied	Applied #0								
Credit	24,789.75	919,919.61	4,908.15	924,827.76								
Incarcerated Credit	709.84	4,636.06	324.44	4,960.50								
Special Admit Credit	824.08	57,246.17	(646.07)	56,600.10								
CDCP	199.24	49,059.06	11.91	49,070.97								
Noncredit	1,490.99	28,847.63	860.80	29,708.43								
Total	28,013.90	1,059,708.53	5,459.23	1,065,167.76								

n	o = f + h	p = n - o	q = p x l
			2024-25
2024-25	2024-25	2024-25	Unfunded FTES
Applied #0	Applied #3	Unfunded FTES	Value
924,827.76	905,633.69	19,194.07	\$ 101,965,007
4,960.50	4,960.50	(0.00)	-
56,600.10	54,829.95	1,770.15	13,278,959
49,070.97	47,591.36	1,479.61	10,985,431
29,708.43	29,586.02	122.41	546,498
1,065,167.76	1,042,601.52	22,566.24	\$ 126,775,895

54,829.95

47,591.36

29,586.02

1,064,140.76

632.10

412.69

457.47

4,918.86

Total Value=>>> \$5,862,724,062

Definitions:	PY: 2023-24	CY: 2024-25
PY App#3: PY App#1 plus PY Growth, is the base for	or CY.	•
CY App#0: Reported FTES with any ECA or statutor the calculations of the CY funded FTES.	ry protections. These FI	ES are used in
CY App#1: Base for CY plus any restoration, declin	e or adjustment.	
CY App#2: FTES that will be funded not including g	rowth. Includes Credit	3-year average.
CY App#3: CY App#1 plus Growth. Used as the bas	e for the following year	r.
CY Adjustment: Alignment of FTES to available res	ources.	
Change Prior Year to Current Year: CY App#0 valu	e minus PY App#3 valu	e
and is the sum of CY restoration, decline	, growth and unapplied	values

### Page 17 of 41

#### California Community Colleges 2024-25 First Principal Statewide Totals Exhibit C - Page 2

variable	v	w	У	$z = (v + w + y) \times I$
FTES Category	2021-22	2022-23	2023-24	Total \$
Credit	2,483.72	18,903.71	60,263.75	\$ 433,960,988
Incarcerated Credit	(26.22)	(267.89)	15.70	(1,891,666)
Special Admit Credit	(77.38)	(1,472.14)	(9,664.99)	(83,583,546)
CDCP	(187.38)	417.51	(2,170.57)	(14,406,854)
Noncredit	(142.99)	1,429.94	3,189.37	19,984,877
Total	2,049.75	19,011.13	51,633.26	\$ 354,063,799

Section Id: FTES Growth	Authority		
variable	аа	ab	ac = aa x ab
		2023-24	2024-25
FTES Category	% target	aa         ab         ac = aa x ab           2023-24         2024-25         Growth FTES           % target         Applied #3 FTES         Growth FTES           902,793.63         4,285.90           5,539.79         115.42           58,423.28         404.26           50,535.54         163.87	
Credit		902,793.63	4,285.90
Incarcerated Credit		5,539.79	115.42
Special Admit Credit		58,423.28	404.26
CDCP		50,535.54	163.87
Noncredit		26,605.90	74.84
Total		1,043,898.14	5,044.29
	Total Gr	owth FTES Value =>>>	\$ 28,094,000

### Section Ie: Basic Allocation

District Type/FTES	Funding Rate	Number of Colleges	Basic Allocation	FTES	Funding Rate	Number of Centers	Basic Allocation
Single College Districts				State Approved Centers			
≥ 20,000	10,847,419.78	4	\$43,389,680	≥ 1,000	\$2,169,483.61	40	\$86,779,360
≥ 10,000 & < 20,000	8,677,936.16	22	190,914,592	Grandparented Centers			
< 10,000	6,508,449.14	23	149,694,327	≥ 1,000	2,169,483.61	16	34,711,744
Multi-College Districts				≥ 750 & < 1,000	1,627,112.28	3	4,881,336
≥ 20,000	8,677,936.16	3	26,033,808	≥ 500 & < 750	1,084,740.95	4	4,338,964
≥ 10,000 & < 20,000	7,593,193.50	21	159,457,074	≥ 250 & < 500	542,371.33	7	3,796,597
< 10,000	6,508,449.14	42	273,354,858	≥ 100 & < 250	271,187.37	3	813,561
Additional Rural \$	2,070,087.77	11	22,770,968				
		Subtotal	\$865,615,307			Subtotal	\$135,321,562
						Total Basic Allocation	\$1,000,936,869
						Total FTES Allocation	5,850,722,063
					Тс	tal Base Allocation	\$6,851,658,932

### Section II: Supplemental Allocation

Supplemental Allocation - Point Value \$1251.96	Points		2023-24 Headcount	Rate	Revenue
AB540 Students	1		47,220	\$1,251.96	\$59,117,619
Pell Grant Recipients	1		430,282	1,251.96	538,696,484
Promise Grant Recipients	1	_	813,715	1,251.96	1,018,739,812
		Totals	1,291,217		\$1,616,553,915

Section III: Student Success Allocation							
All Students - Point Value \$738.23	Points	2021-22 Headcount	2022-23 Headcount	2023-24 Headcount	Three Year Average	Rate = Point Value x Points	Revenue
Associate Degrees for Transfer	4	58,813	53,922	56,217	56,317.33	\$ 2,952.94	\$166,301,632
Associate Degrees	3	63,221	60,782	63,991	62,664.67	2,214.70	138,783,684
Baccalaureate Degrees	3	296	243	257	265.33	2,214.70	587,635
Credit Certificates	2	23,834	25,465	30,792	26,697.00	1,476.47	39,417,299
Transfer Level Math and English	2	46,737	52,247	54,777	51,253.67	1,476.47	75,674,465
Transfer to a Four Year University	1.5	79,309	68,760	64,252	70,773.67	1,107.35	78,371,363
Nine or More CTE Units	1	171,400	185,112	223,183	193,231.67	738.23	142,650,313
Regional Living Wage	1	190,121	187,981	136,100	171,400.67	738.23	126,533,912
	All Students Subtotal	633,731	634,512	629,569	632,604.00		\$768,320,303
Pell Grant Recipients - Point Value \$186.21							
Associate Degrees for Transfer	6	32,445	29,933	31,303	31,227.00	\$ 1,117.26	\$34,888,579
Associate Degrees	4.5	34,090	32,886	34,733	33,903.00	837.94	28,408,764
Baccalaureate Degrees	4.5	150	109	120	126.33	837.94	105,860
Credit Certificates	3	10,339	10,849	13,394	11,527.33	558.63	6,439,497
Transfer Level Math and English	3	17,548	20,769	22,320	20,212.33	558.63	11,291,185
Transfer to a Four Year University	2.25	35,620	30,401	28,088	31,369.67	418.97	13,142,990
Nine or More CTE Units	1.5	76,915	84,191	100,049	87,051.67	279.31	24,314,768
Regional Living Wage	1.5	60,149	59,535	38,491	52,725.00	279.31	14,726,844
	Pell Grant Recipients Subtotal	267,256	268,673	268,498	268,142.33		\$133,318,487
Promise Grant Recipients - Point Value \$186.21							
Associate Degrees for Transfer	4	44,092	40,285	41,583	41,986.67	\$ 744.84	\$31,273,255
Associate Degrees	3	47,640	45,732	48,293	47,221.67	558.63	26,379,361
Baccalaureate Degrees	3	211	170	188	189.67	558.63	105,952
Credit Certificates	2	15,391	15,854	19,139	16,794.67	372.42	6,254,652
Transfer Level Math and English	2	25,883	29,009	32,053	28,981.67	372.42	10,793,320
Transfer to a Four Year University	1.5	50,206	42,695	38,700	43,867.00	279.31	12,252,675
Nine or More CTE Units	1	112,484	120,425	142,413	125,107.33	186.21	23,296,166
Regional Living Wage	1	103,252	100,260	65,155	89,555.67	186.21	16,676,112
	Promise Grant Recipients Subtotal	399,159	394,430	387,524	393,704.33	_	\$127,031,493
	Total Headcounts	1,300,146	1,297,615	1,285,591	1,294,450.67		
	· · ·	_,,_ 10	_,	_,,551		Success Allocation	\$1,028,670,283

PUBLIC EDUCATION'S POINT OF REFERENCE FOR MAKING EDUCATED DECISIONS

## State Cash Receipts Below Forecast for January

#### BY TEDDI WENTWORTH Copyright 2025 School Services of California, Inc. posted February 20, 2025

State General Fund cash receipts for the month of January 2025 were 1.5% below the most recent updated Governor's Budget forecast. However, fiscal year-to-date, cash receipts are 2.0% above forecast as shown in the table below.

The bulk of the month's shortfall was due largely to lower-than-forecasted personal income tax estimated payments that were down by \$825 million (9.0%) for January. This is due in part to the tax deadline delay as noted in the California Department of Finance's (DOF) February 2025 Finance Bulletin and the exact impact will not be known until October. As the Governor's Budget forecast was updated at the end of November 2024, it did not incorporate the impacts of the delayed tax deadlines for taxpayers in Los Angeles County.

Both corporation and sales and use tax revenues were down slightly on a year-to-date basis by 1.0% and 0.5%, respectively.

#### 2024-25 Comparison of Actual and Forecast Agency General Fund Revenues Year-to-Date through January 2025 (Dollars in Millions)

Revenue Source	Forecast	Actual	Difference	Percent Difference
Personal Income	\$70,700	\$72,780	\$2,080	2.9%
Corporation	\$17,775	\$17,589	-\$186	-1.0%
Sales and Use	\$18,714	\$18,618	-\$96	-0.5%
Total*	\$112,080	\$114,314	\$2,234	2.0%

\*Includes other agency cash receipts

Regarding labor market conditions, the DOF noted that California's unemployment rate rose by 0.1% in December 2024 to 5.5%. The annual unemployment rate for 2024 was 5.3%, up from 4.3% in 2023 and 4.7% in 2022. The U.S. unemployment rate decreased by 0.1% in January to 4.0%.

In California, construction is an important economic driver and leading economic indicator. Building activity continues to slow down with the number of building permits down 10.6% from 2023. Permits for 2024 consisted of 61,000 single-family homes and 39,000 multi-family units for a total of 100,000 compared to a total of 112,000 in 2023.

With the Governor's Budget proposal just a month old, we will be monitoring and reporting on cash receipts and economic trends as we head towards the Governor's May Revision.



PUBLIC EDUCATION'S POINT OF REFERENCE FOR MAKING EDUCATED DECISIONS

## Bill Requiring Dual Enrollment Introduced

## BY KYLE HYLAND

BY WENDI MCCASKILL

Copyright 2025 School Services of California, Inc.

## posted February 21, 2025

Dual enrollment programs give high school students the opportunity to take college courses and earn college credit in academic and career subjects. Over the last couple of years, lawmakers have prioritized expanding dual enrollment opportunities to California students. Consequently, the settings in which local educational agencies (LEAs) are offering dual enrollment programs have grown and, under some circumstances, the geographical limits on eligible parties to College and Career Access Pathways (CCAP) agreements have expanded. Under current law, the decision to offer a dual enrollment program is a local one. On Thursday, February 20, 2025, Assemblymember Isaac Bryan (D-Los Angeles) introduced a bill that would require LEAs to establish a dual enrollment program.

<u>Assembly Bill (AB) 1122</u> would require, beginning with the 2029–30 academic year, an LEA serving high school students that does not already have a dual enrollment program to establish a program with the governing board of a community college district (CCD). The bill requires the courses offered through a dual enrollment program to lead to a degree, credential, certificate, or transfer.

The bill encourages an LEA to form a formal partnership with a CCD through an existing dual enrollment program, including a CCAP partnership, an early college high school, or a middle college high school.

We will be discussing the types of dual enrollment programs, recently enacted legislation that has CCAP provisions, and pending legislation, such as AB 1122, in more detail during our Dual Enrollment webinar on Tuesday, March 4, 2025. If you are interested in learning more, click <u>here</u> to register.



PUBLIC EDUCATION'S POINT OF REFERENCE FOR MAKING EDUCATED DECISIONS

## Top Legislative Issues—February 21, 2025

## **BY SSC GOVERNMENTAL RELATIONS TEAM**

Copyright 2025 School Services of California, Inc. posted February 21, 2025

Today, Friday, February 21, 2025, is the deadline for legislators to introduce any bills to be considered for the final year of the 2025-26 Legislative Session.

As of this writing, there have been nearly 1,500 bills introduced by lawmakers. The Capitol community is currently sifting through the measures that have been introduced for consideration in 2025. Of those measures, a few hundred directly amend the Education Code but scores more affect Labor or Government Code sections that also apply to community colleges. Additionally, dozens of bills stating the Legislature's intent to change various aspects of the Education Code have been introduced. In order to meet the bill introduction deadline, oftentimes bills are introduced with a kernel of an idea, with the details to be amended into the bill at a later date.

Over the course of the legislative year, culminating with Governor Gavin Newsom's action deadline of October 12, 2025, we will be highlighting the legislative issues that will be the most important for community college districts to follow.

To jump to certain topics, click on any of the appropriate links below:

- <u>Employees</u>
- <u>Financial Aid</u>
- <u>Governance and District Operations</u>
- <u>Student Safety</u>

## Employees

<u>Assembly Bill (AB) 340</u> (Ahrens, D-Silicon Valley)—Employer-Employee Relations: Confidential Communications. This bill would prohibit a local public agency employer, a state employer, a higher education employer, or a public school employer from questioning any employee or employee representative regarding communications made in confidence between an employee and an employee representative in connection with representation relating to any matter within the scope of the recognized employee organization's representation. **SSC Comment:** AB 340 is a reintroduction of a bill that has been attempted various times over the last several years. Last year's version was AB 2421 (Low, D-Campbell), which did not pass the Legislature.

<u>AB 374</u> (Nguyen, D-Elk Grove)—K-14 Classified Employees: Payment of Wages: Itemized Statements. This bill would require a K-14 public school employer to furnish to a classified school employee paystubs that show specified information, including gross wages earned, all deductions, and all applicable hourly rates in effect during the pay period. The bill would also require the employer to record the deductions made from the payment of wages and keep the record on file for at least three years and afford current and former classified employees the right to inspect or receive a copy of records pertaining to their employment.

## **Financial Aid**

<u>AB\_88</u> (Ta, R-Westminster)—Student Financial Aid: Cal Grants: Middle Class Scholarship Program: Eligibility: Dependents of Members of the Armed Services Stationed Outside of California. This bill would extend Cal Grant and Middle Class Scholarship Program eligibility to a student who was not a resident of California at the time of high school graduation or its equivalent but meets all other applicable eligibility requirements and is a dependent natural or adopted child, stepchild, or spouse of a member of the Armed Forces of the United States stationed outside of California on active duty, if the member of the Armed Forces of the United States otherwise maintains California as their state of legal residence.

<u>AB 313</u> (Ortega, D-San Leandro)—Student Financial Aid: Application Deadlines: Extension. This urgency bill, for purposes of the 2025-26 award year only, would extend the March 3, 2025, application deadlines for financial aid programs administered by the Student Aid Commission by one month.

<u>AB 402</u> (Patel, D-San Diego)—Student Financial Aid: Cal Grant Program and the California Community College Expanded Entitlement Program. Beginning with the 2024-25 award year, current law sets the maximum tuition award amount for new Cal Grant A and B recipients at either \$9,358 or \$8,056, depending upon whether the number of new unduplicated transfer students accepted by those institutions who have been given associate degree for transfer commitments in the prior award year exceeds statutory targets. This bill would set the 2024-25 award year amount for new Cal Grant A and B recipients attending an independent institution of higher education at \$9,358. Beginning with the 2025-26 award year, the bill would set the maximum tuition award amount for new Cal Grant A and B recipients at either \$9,708 or \$8,056.

<u>AB 537</u> (Ahrens)—Community Colleges: California College Promise. This bill would remove the full-time eligibility requirement for the California College Promise Program, allowing all part-time students to receive the Promise Grant.

## Governance and District Operations

<u>AB 259</u> (Rubio, D-Baldwin Park)—Open Meetings: Local Agencies: Teleconferences. Existing law allows, until January 1, 2026, alternative teleconferencing procedures that permit members to participate remotely under specified circumstances, provided that at least a quorum participates in person from a single public location within the agency's jurisdiction. AB 259 seeks to remove the January 1, 2026, sunset date, thereby extending these alternative teleconferencing procedures indefinitely.

## Student Safety

<u>AB 695</u> (Fong, D-Alhambra)—California Community Colleges Access and Continuity for Deported Students Act. This bill would exempt community college students from paying nonresident tuition if they were involuntarily deported due to immigration enforcement and reenroll in an online education program. In addition, if a deported student legally reenters the U.S. and resumes in-person education, they would be eligible for nonresident tuition and qualify for financial aid upon reenrollment.

## 2025 Legislative Calendar—Upcoming Holidays and Deadlines

February 21-Last day for bills to be introduced

March 31—Cesar Chavez Day observed



PUBLIC EDUCATION'S POINT OF REFERENCE FOR MAKING EDUCATED DECISIONS

## "Historic Final Mission" Says New Secretary of Education

**BY ANJANETTE PELLETIER** Copyright 2025 School Services of California, Inc.

## posted March 6, 2025

On March 3, 2025, the U.S. Senate confirmed Linda McMahon as Secretary of the U.S. Department of Education (ED) in a 51-45 vote, along party lines. McMahon, who previously led the Small Business Administration and co-founded the World Wrestling Entertainment, comes to the role with limited public education experience, consisting of a short term on the Connecticut State Board of Education. The confirmation process for the U.S. Secretary of Education (Secretary) stirred up controversy in the Senate and with educational associations and advocacy groups. The Administration has indicated the role of the Secretary will be to downsize and eliminate the ED, and the Secretary indicated in writing, "I wholeheartedly support and agree with this mission." Cuts have already been made to ED staff, programs, and research activities.

While closing the ED may be at the top of the to-do list for the incoming Secretary, it cannot be officially abolished without action from Congress, as it was created by an <u>act of Congress</u> in 1979 and can only be closed by that same body. Multiple proposals to abolish the ED and end programs for which it has administrative responsibility have surfaced in the past decade, two as recently as 2023 and 2024. A key marker of previous proposals and current platform objectives are an acknowledgement that critical duties of the ED would require movement to other departments, as there are mandated components that must continue under current law. One such program is the Pell Grant program, which is one of the largest federal financial aid programs, costing the U.S. government approximately \$30 billion annually to support millions of low-income students. The program is authorized under Title IV of the Higher Education Act of 1965, which establishes the statutory framework for federal student financial aid, including Pell Grants. California students, due to the size of our student population, receives a substantial portion of these federal funds and any adjustment of these funding streams could have substantial impacts for education.

The Secretary stated that educational programs, such as Pell Grants, Title I money for low-income schools, and support for students with disabilities, would not be eliminated. However, in a memo sent to ED staffers yesterday, March 4, 2025, titled "Our Department's Final Mission," the Secretary shared her vision to "restore the rightful role of state oversight in education," which "will profoundly impact staff, budgets, and

agency operations" of the ED. The memo calls the coming changes to the ED an "historic overhaul of a federal agency" that will "remove red tape and bureaucratic barriers" for parents, teachers, and local communities.

It is not yet clear the scope of implementation, but this dramatic shift in philosophy will not be without both supporters and detractors, and there are likely months of legislative and legal wrangling on the horizon. We will continue to monitor actions or orders related to the ED and the critical funding components administered on behalf of students as these events unfold.



PUBLIC EDUCATION'S POINT OF REFERENCE FOR MAKING EDUCATED DECISIONS

## Government Shutdown Looming

BY KYLE HYLAND Copyright 2025 School Services of California, Inc.

posted March 6, 2025

The federal government is currently operating on a continuing resolution (CR), which is set to expire next Friday, March 14, 2025.

A CR is a stopgap measure that temporarily keeps the government funded at prior fiscal year (FY) levels while Congress negotiates a full funding package for the current fiscal year. This means that, while FY 2025 technically began on October 1, 2024, the federal government has utilized several stopgap measures with FY 2024 spending levels to avoid a government shutdown.

Over the past week, President Donald Trump, House Speaker Mike Johnson (R-LA), and Senate Majority Leader John Thune (R-SD) have endorsed a proposal to fund the rest of the fiscal year using a CR. Under this plan, the FY 2024 spending levels would remain in effect through FY 2025. This would allow the Trump Administration, and the GOP-led Congress to close the chapter on the current fiscal year and look ahead to FY 2026, which will begin on October 1, 2025.

However, due to a razor thin majority in the House and the threat of a filibuster in the Senate, Republican leaders will have to thread a political needle for this plan to work. Under the current House makeup, Republicans can only afford to lose one vote before needing to reach across the aisle for Democratic support. In the Senate, in order to invoke cloture (break a filibuster) on this proposal, the GOP would need at least seven Democrats to cross party lines and allow the proposal to be brought to the floor for a vote.

This means that even if Speaker Johnson can garner enough votes to approve a full-year CR in the House, the GOP still requires at least seven Democratic votes in the Senate to end debate and vote on the measure. This gives Senate Democrats leverage in negotiations since a measure cannot move forward without at least some Democratic support.

It is important to note that, while Democratic leaders have expressed willingness to support another clean, short-term CR to avert a government shutdown, they have yet to endorse a CR that extends to the end of the fiscal year.

While we do not know what will transpire in Congress next week, we do know that without a temporary or full-year stopgap measure, a government shutdown will commence beginning on March 15, 2025.

PUBLIC EDUCATION'S POINT OF REFERENCE FOR MAKING EDUCATED DECISIONS

## 2025-26 CalSTRS Postretirement Earnings Limitation

#### BY MICHELLE MCKAY UNDERWOOD

#### **BY TEDDI WENTWORTH**

Copyright 2025 School Services of California, Inc. posted March 7, 2025

The California State Teachers' Retirement System (CalSTRS) postretirement earnings limitation continues to be temporarily adjusted to equal 70% of the median final compensation amount for all members who retired for service during the fiscal year ending in the previous calendar year. Accordingly, the postretirement earnings limit for 2025-26 jumped to \$80,245 from \$74,733 in 2024-25. Normally, the postretirement earnings limitation is adjusted to equal 50% of the median final compensation amount for all members who retired for service during the fiscal year ending in the previous calendar year. Unless extended by statute, after June 30, 2026, the law will revert to the 50% maximum in effect prior to July 1, 2024.

Knowing this limit is key for CalSTRS retired annuitants because if a retiree earns compensation for performing retired member activities in excess of the annual postretirement earnings limit, Education Code Section 24214(g) requires CalSTRS to reduce the member's retirement benefit dollar for dollar, until the member has repaid the amount of compensation that was earned in excess of the annual earnings limit. These limits apply whether a retiree is employed directly with an education employer, is an employee of a third party (except under certain circumstances), or works as an independent contractor within the California public school system.

During this same short window described above temporarily increasing the postretirement earnings limit, the process for accessing the narrow exemption from the 180-calendar day separation-from-service requirement was changed. When applying for the separation-from-service requirement exemption, the superintendent, the county superintendent of schools, or the chief executive officer of a community college must complete the Request for Separation-From-Service Requirement Exemption (SR-1897) form, which is available in "Reference Items" on the CalSTRS Secure Employer Website.

To read more on postretirement earnings and the 180-day sit-out exemption, see CalSTRS's Employer Directive 2025-01.



PUBLIC EDUCATION'S POINT OF REFERENCE FOR MAKING EDUCATED DECISIONS

## Top Legislative Issues—March 7, 2025

**BY SSC GOVERNMENTAL RELATIONS TEAM** 

Copyright 2025 School Services of California, Inc. posted March 7, 2025

Neither the Assembly Higher Education Committee, chaired by Assemblymember Mike Fong (D-Alhambra), nor the Senate Education Committee, chaired by Senator Sasha Renée Pérez (D-Alhambra), have held a policy committee hearing since the February 21, 2025, bill introduction deadline. The Assembly Higher Education Committee will hold its first hearing of the year on Tuesday, March 18, 2025, while the Senate Education Committee will hold its first hearing on Wednesday, March 19, 2025.

The reason that neither education committee has yet to hear any 2025 bills is because only the earliest of this year's bills have met the requirement to be in print for 30 days before receiving a policy committee hearing. Numerous bills will start being amended over the next several weeks since they were introduced as "spot bills" and must have some substance before being referred to a policy committee. Overall, there were just under 2,500 measures introduced for 2025.

The education policy committees' agendas will be picking up over the next two months as hundreds of education bills that have fiscal implications will need to be approved in policy committees by May 2, 2025; bills without fiscal effects will have an additional week to meet that deadline.

To jump to certain topics, click on any of the appropriate links below:

- <u>Employees</u>
- <u>Facilities</u>
- Financial Aid
- <u>Miscellaneous</u>
- <u>Student Services</u>
- <u>Tuition and Fees</u>

## Employees

<u>Assembly Bill (AB) 1028</u> (Fong)—Community Colleges: Part-Time Faculty. This bill would reduce the maximum teaching load for part-time, temporary faculty from the current 67% to less than 19% of a full-time teaching assignment. Under the bill, part-time faculty who have taught at least 19% of a full-time teaching load for six semesters or eight quarters within four consecutive academic years at a single community college district (CCD) would be reclassified as contract employees.

## Facilities

<u>AB 648</u> (Zbur, D-Los Angeles)—Community Colleges: Housing: Local Zoning Regulations: Exemption. This bill would exempt the construction of faculty and staff housing projects, student housing projects, and university housing development projects from local zoning regulations of any city, county, or city and county when constructed on property owned or leased by a CCD.

## **Financial Aid**

<u>AB 243</u> (Ahrens, D-Silicon Valley)—Postsecondary Education: Student Financial Aid Dependency Status: Juvenile Case File Inspection. For purposes of making an unusual circumstances adjustment regarding the dependency status of student financial aid and institutional financial aid applicants, this bill would require a financial aid administrator of the public higher education segment or the Student Aid Commission to accept a sworn statement containing information signed under penalty of perjury by an authorized representative of a local educational agency, county welfare department, or probation department as sufficient documentation if other documentation is unavailable.

<u>Senate Bill (SB) 67</u> (Seyarto, R-Murrieta)—Student Financial Aid: Cal Grants: Middle Class Scholarship Program: Eligibility: Dependents of Members of the Armed Services Stationed Outside of California. This bill would extend Cal Grant and Middle Class Scholarship Program eligibility to a student who was not a resident of California at the time of high school graduation or its equivalent but meets all other applicable eligibility requirements and is a dependent natural or adopted child, stepchild, or spouse of a member of the Armed Forces of the United States stationed outside of California on active duty, if the member of the Armed Forces of the United States otherwise maintains California as their state of legal residence.

## Miscellaneous

<u>SB 391</u> (Laird, D-Santa Cruz)—Community Colleges: Chancellor of the California Community Colleges: Data Request Fee Policy. This bill would authorize the California Community Colleges Chancellor's Office (CCCCO) to establish a data request fee policy for researchers seeking access to individually identifiable or student data. This policy would require approval from the Board of Governors, periodic revisions, and public availability on the Chancellor's website. The bill exempts state agencies and students requesting data for individual studies from these fees.

**SSC Comment**: This bill is sponsored by the CCCCO.

## **Student Services**

<u>AB 363</u> (Bryan, D-Los Angeles)—Community Colleges: CalWORKs Recipients Education Program: Eligibility and Services. This bill would expand the definition of the California Work Opportunity and Responsibility to Kids (CalWORKs) recipient for program purposes to include a person whose dependent is a recipient of aid under CalWORKs. The bill would add direct aid designed to meet ongoing basic needs and services as a special service for which program funds may be used. The bill would authorize program payments to an employer for work-study to pay 100% of the wage for the work-study positions and would delete the requirement that an employer pay at least 25% of the wage for the work-study positions.

**SSC Comment**: This bill is sponsored by the CCCCO.

<u>AB 466</u> (Solache, D-Lynwood)—Public Postsecondary Education: Student Orientation: Donate Life California</u>. This bill would, as a part of campus orientation, require the California Community Colleges and the California State University, and request the University of California, to provide educational information about Donate Life California and the Donate Life California Organ and Tissue Donor Registry to all incoming students.

## Tuition and Fees

<u>AB 556</u> (Patterson, R-Rocklin)—Public Postsecondary Education: Waiver of Campus-based Fees: Veterans. This bill would prohibit the three public higher education segments from charging dependents of veterans with service-connected disabilities or those killed in service any mandatory campus-based fees.

<u>AB 1035</u> (Gonzalez, D-Los Angeles)—Community Colleges: California College Promise: Fee Waiver Eligibility. This bill would allow first-time and returning full-time community college students who progress into upper-division coursework of a community college baccalaureate degree program to receive fee waivers for an additional two academic years.

**SSC Comment**: Governor Gavin Newsom vetoed a similar measure last year, AB 2093 (Santiago, D-Los Angeles), citing the potential for ongoing and increasing General Fund cost pressures not included in the State Budget Act.

## 2025 Legislative Calendar—Upcoming Holidays and Deadlines

March 31—Cesar Chavez Day observed

April 10—Spring recess begins upon adjournment



PUBLIC EDUCATION'S POINT OF REFERENCE FOR MAKING EDUCATED DECISIONS

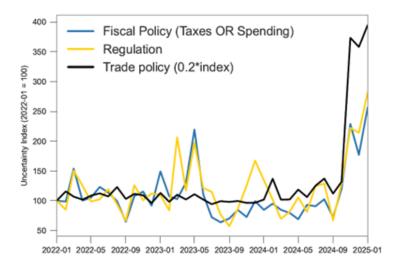
## UCLA Forecast Mostly Unchanged but Lots of Uncertainty Ahead

BY PATTLE. HERRERA, EDD Copyright 2025 School Services of California, Inc.

posted March 11, 2025

UCLA economists noted in their most recent report that their economic assumptions and predictions from the final quarter of 2024 were nearly spot on, requiring only modest revisions to the Spring 2025 Economic Outlook released on March 5, 2025. The notable difference from the Winter 2024 Economic Outlook is that uncertainty has surged since the start of the second Trump Administration. This is due to rapid changes in trade, fiscal, and other policies enacted and pursued by President Donald Trump and his team of advisors. To illustrate this point, the Anderson Forecast provided Figure 1 (below) showing a sudden rise in the Uncertainty Index in the final quarter of 2024 and first quarter of 2025.

#### Figure 1. Uncertainty Index



Source: Economic Policy Uncertainty, UCLA Anderson Spring 2025 Economic Outlook

This level of uncertainty makes it hard to predict what will happen to the economy; nevertheless, the Anderson Forecast offers a set of expectations, assuming that the economy does *not* go into a recession. That said, they announced today that they will be publishing a report soon about the prospects of *stagflation*, which occurs when prices remain high and economic growth slows or decreases.

#### **Trump Administration Policies**

To contextualize its larger economic analysis, the Anderson Forecast looked at three major priorities of the new Trump Administration: (1) cutting taxes and reducing government spending, (2) tariffs, and (3) deportation.

#### **Cutting Taxes and Government Spending**

Economists raised serious concerns about Republican plans to cut taxes across two House and Senate measures that also include plans to cut federal spending. Both measures could increase the national deficit by \$2.8 trillion and \$3.7 trillion, respectively. They point out that even without desired tax cuts, U.S. debt is forecasted to rise to over 5% of gross domestic product (GDP) by 2055. With tax cuts, this figure increases to over 7% of GDP. More importantly, the Anderson Forecast suggests that the U.S. lawmakers would need to reduce government spending across all programs, excluding Social Security, Medicare, Defense, and Veterans Affairs, by 78% to balance the federal budget, which includes highly subscribed programs like SNAP and other support for middle- and low-income families. In presenting these scenarios, UCLA economists called the tax cut proposals not only fiscally irresponsible but fiscally disastrous. Finally, while much media attention has been paid to the activities of the Department of Government Efficiency (DOGE), led by Elon Musk, the layoffs of 100,000 federal employees to date and future plans to reduce the federal workforce will have only negligible impacts on government spending and efficiency, as a much larger share of spending comes from private entities with government contracts. To close its commentary on DOGE, UCLA economists state, "As of now, we do not expect many efficiency gains from the Department of Government Efficiency."

### <u>Tariffs</u>

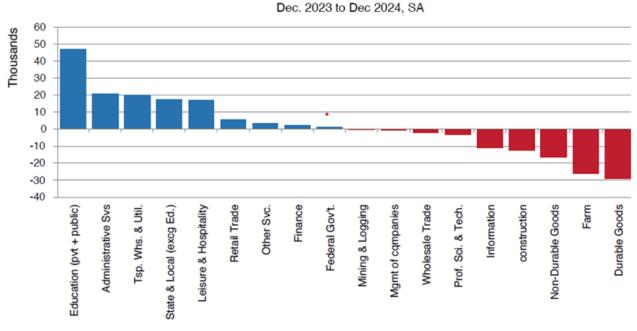
As shown in Figure 1, changes in trade policy in the form of new tariffs on Canada and Mexico and increased tariffs on China are creating the greatest uncertainty relative to other policies. Even while President Trump eases off the gas pedal on planned 25% tariffs on the nation's northern and southern neighbors and the prospects of triggering a trade war, the Anderson Forecast highlights that, while changes in trade policy are being phased in more gradually than forecasted last winter, they remain a significant concern. Economists further point out that tariffs have more expansive economic impacts than raising prices alone for the sectors they affect, including diminished export volume, production, and employment. Finally, they highlight that even the prospects and uncertainty of tariff policies can reduce corporate investments, research and development, and profits, putting additional downward pressure on the economy.

### <u>Deportation</u>

Federal immigration policies and the current target of deporting one million immigrants per year will have similar economic effects to those created by tariffs, which is to increase prices and create economic headwinds. The Anderson Forecast predicts that while tariffs will be the main driver of rising prices in 2025, deportations will drive price hikes in 2026 through higher food costs and wages.

The forecast explores the specific impact that planned deportations will have on the California economy—namely, employment and the state's ability to resume historical productivity trends. California's GDP growth typically outpaces the nation; however, through 2024 the state's GDP growth rate has slowed to align more closely with U.S. GDP. UCLA economists suggest that in order for the state to resume productivity trends, it would need significant jobs gains in sectors that have experienced the largest decreases in employment, especially durable goods manufacturing.

### Figure 2. California Jobs



CHANGE IN NO. OF JOBS BY SECTOR

Source: Employment Development Department, UCLA Anderson Spring 2025 Economic Outlook

Federal immigration policies and deportations are likely to affect several job sectors in California, including leisure and hospitality, agriculture (farm), construction, non-durable goods manufacturing (food processing), and durable goods manufacturing. Consequently, UCLA economists forecast that the California economy will be relatively weak in 2025 and early 2026, before accelerating toward historical trends.

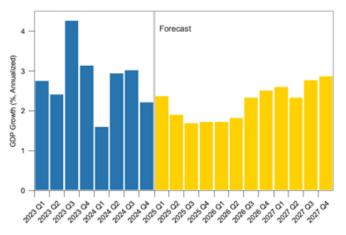
### Anderson Forecast Summary

The Spring 2025 Economic Outlook remains mostly unchanged from the winter 2024 forecast, but with greater uncertainties and risks stemming from recent and impending Trump Administration trade and fiscal policies.

With expected headwinds picking up from sustained inflationary pressures caused by tariffs and deportations, UCLA economists predict that the Federal Reserve (Fed) will not cut interest rates any time soon. They note that if the Fed cuts rates, it will do so in an effort to stimulate an ailing economy, which is not an assumption included in the spring forecast.

The U.S. and California economies are predicted to grow more slowly in 2025 and early 2026 before picking up again moving into 2027. California's unemployment rate is expected to remain above the national rate but will decrease slightly in 2026 to 5.2% before reaching 4.8% in 2027.

Figure 3. U.S. GDP



Source: Bureau of Economic Analysis and UCLA Anderson Forecast

Forecasts for GDP have direct implications for local educational agencies as the annual cost-of-living adjustment for TK-12's Local Control Funding Formula, community college's Student Centered Funding Formula, and various categorical programs is directly tied to the federal productivity index and its impact on state and local governments. Slowing quarterly growth next year suggests that apportionment adjustments next year could be subdued.

	Ran	ncho Santiago CCD:	Colleg	e Level SCFF D	ata				SAC		ied on \$	SCC		ed on \$
FY 2024/25 Estimated with P1 reported FTES -with updated Supplemental and Student Success Data - as of 3-14-25 - Exhibit C @ P1			<u>2024-25</u> Data		2024-25 Estimated Funding Funding Rate (District Numbers)		2024-25 Data Estimated Funding		SAC Proportion - base	2024-25 Data Estimated Funding		SCC Proportion - base		
					Calculated w/ Annual									
		Basic Allocation (\$)		State Num.	Reported FTES		1	19,525,353	Est @ P1 \$	10,847,420	55.56%	Est @ P1 \$	8,677,933	44.4
				FTE					<u>FTES</u>			FTES		
ase Allocation		Traditional Credit			18,168.54		5,294.42	, ,	12,955.00 \$	68,589,255	71.30%	5,213.54 \$	27,602,707	28.
use i mocution		Special Admit Credit Non-Credit			1,334.45 2,628.77		7,424.53 \$ 4,464.58 \$		1,031.02 \$ 1,933.50 \$	7,654,830 8,632,251	77.26% 73.55%	1	2,252,832 3,104,109	22.7 26.4
		Non Credit CDCP			6,820.67		7,424.53		4,755.21 \$	35,305,224	69.72%	2,065.46 \$	15,335,047	30.2
			Total	-	28,952			\$ 188,001,608	20,675 \$	131,028,979	69.70%	8,277.71 \$	56,972,629	30.3
				22-23 Headcount	23-24 Headcount				Headcount			Headcount		
Supplemental		Pell Grant Recipients		6,202	6,688	\$	1,251.96	8,373,118	5,047 \$	6,318,649	75.46%	1,641 \$	2,054,469	24.
Allocation		AB540 Students		1,504	1,803		1,251.96	, ,	1,508 \$	1,887,958	83.64%		369,328	16.
mocation		California Promise Grant Recipients		14,272	15,286		1,251.96	, ,	11,810 \$	14,785,665	77.26%		4,351,818	22.
			Total	21,978	23,777		ş	29,767,887	18,365 \$	22,992,271	77.24%	5,412 \$	6,775,616	22.
				<u>3-yr Average</u>	<u>3-yr Average</u>				3-yr Average			3-yr Average		
		Associate Degrees		(2020-21 to 2022-23) 1,253.33	(2021-22 to 2023-24) 1,260.33	\$	2,214.70	2,791,265	973.00 \$	2,154,903	77.20%		636,350	22.
		Associate Degrees for Transfer		1,156.67	1,120.67		2,952.94		596.00 \$	1,759,952	53.18%	524.67 \$	1,549,318	46.
	10	Baccalaureate Degrees		12.67	13.67		2,214.70	, ,	13.67 \$	30,268	100.00%	- \$		0.
	ent	Credit Certificates		687.67	957.33	\$	1,476.47	1,413,473	779.67 \$	1,151,159	81.44%	177.67 \$	262,323	18.
	Students	Nine or More CTE Units		4,441.00	4,425.67	\$	738.23	3,267,180	3,414.33 \$	2,520,580	77.15%	1,011.33 \$	746,600	22.
	All S	Transfer		963.33	1,106.00		1,107.35		557.00 \$	616,794	50.36%	549.00 \$	607,935	49.
		Transfer Level Math and English		930.67	910.33		1,476.47	, , , ,	342.00 \$	504,953	37.57%	568.33 \$	839,121	62.
		Achieved Regional Living Wage	Total	6,083.67 <b>15,529.00</b>	5,852.00 <b>15,646.00</b>	\$	738.23	, ,	3,759.33 \$ 10,435.00 \$	2,775,267 <b>11,513,876</b>	64.24% <b>65.05%</b>	2,092.67 \$ 5,211.00 \$	1,544,882 <b>6,186,529</b>	35. <b>34</b> .
	s	Associate Degrees	Total	546.00	564.33	Ś	837.94		451.33 \$	378,190	79.98%	113.00 \$	94,688	20.
	nuo	Associate Degrees for Transfer		556.67	563.33		1,117.26		355.67 \$	397,376	63.14%	207.67 \$	232,021	36.
	ts B	Baccalaureate Degrees		6.33	8.33	\$	837.94		8.33 \$	6,983	100.00%	- \$	-	0
tudent Success	oien	Credit Certificates		216.00	261.67	\$	558.63	5 146,174	204.33 \$	114,145	78.09%	57.33 \$	32,026	21
Allocation	tecil	Nine or More CTE Units		1,430.33	1,536.67	\$	279.31	429,213	1,267.33 \$	353,984	82.47%	269.33 \$	75,229	17.
	μ	Transfer		397.00	448.00	\$	418.97 S		259.67 \$	108,794	57.96%	188.33 \$	78,905	42.
	Gra	Transfer Level Math and English Achieved Regional Living Wage		336.33 715.33	351.33 709.00	ې s	558.63 S		192.33 \$ 548.00 \$	107,441 153,062	54.74% 77.29%	159.00 \$ 161.00 \$	88,822 44,969	45. 22.
	Pell	Achieved Regional Living Wage	Total	4,204.00	4,442.67	Ļ	2/5.51		3,286.99 \$	1,619,975	71.47%		646,660	28.
		Associate Degrees		906.33	916.33	\$	558.63		747.33 \$	417,481	81.56%		94,408	18.
	Grant us	Associate Degrees for Transfer		848.33	826.67	\$	744.84		514.67 \$	383,345	62.26%	312.00 \$	232,389	37.
	nise Gr Bonus	Baccalaureate Degrees		9.67	12.67	\$	558.63	5 7,076	12.67 \$	7,076	100.00%		-	0
	Promise ents Bon	Credit Certificates		369.00	445.67	\$	372.42	165,975	353.00 \$	131,464	79.21%		34,512	20.
		Nine or More CTE Units		2,448.00	2,537.33	\$ \$	186.21 S	472,475	2,110.00 \$ 396.33 \$	392,902	83.16%		79,573	16.
	California Recipi	Transfer Transfer Level Math and English		605.33 532.67	678.00 515.00	ې د	372.42	5 189,375 5 191,796	262.67 \$	110,699 97,824	58.45% 51.00%		78,673 93,973	41. 49.
	alifo Ru	Achieved Regional Living Wage		1,698.00	1,658.00	\$	186.21		1,277.00 \$	237,789	77.02%		70,946	22.
	0		Total	7,417.33	7,589.67				5,673.67 \$	1,778,580	72.21%		684,475	27.
			Total	27,150.34	27,678.33		\$		19,396	14,912,431	66.48%	8,282.66	7,517,664	33.
			To	tal Computational Revenue	80,408		\$	240,199,590	58,435 \$	168,933,682	70.33%	21,972 \$	71,265,909	29.

Sum of A & B \$ 240,199,590 H:\Department Directories\Fiscal Services\SB361\SCFF\2024-25\SCFF FY 2024-25 by colleges with Supplemental and Student Success Data as of 3-14-25

## **Fiscal Resources Committee**

## 2025/2026 Proposed Meeting Schedule

All meetings will be held from 1:30 – 3:00 p.m. Zoom or Executive Conference Room – District Office

July 2, 2025 August 20, 2025 September 17, 2025 October 15, 2025 November 19, 2025 January 21, 2026 February 18, 2026 March 18, 2026

The Rancho Santiago Community College District aspires to provide equitable, exemplary educational programs and services in safe, inclusive, and supportive learning environments that empower our diverse students and communities to achieve their personal, professional, and academic goals.

May 20, 2026

#### Vacant Funded Positions for FY2024-25- Projected Annual Salary and Benefits Savings As of March 12, 2025

	A	Management/ Academic/									Total Unr. General
und		Confidential	EMPLOYEE ID#		Site	Effective Date	Annual Salary	Notes Hired CL24-00938 Menendez, Rasel#2827354 Eff:10/2/2024	Vacant Account 11-0000-672000-54211-2110	Sal/Ben	Fund by Site
		Almaraz, Erika Brown, Mikaila	2340247	Director, Accounting, Audit & Advisory Asst VC, P&C/Chief Diversity&Social Impact Officer	District	06/14/2024		Rasel#2827354 Eff:10/2/2024	11-0005-660000-53110-2110	-	
		Chang, Kevin	2705445	Senior HR Analyst	District	01/17/2025		OOC Garcia, Maria#1028068 Eff:2/18/25- 6/30/25	11-0000-673000-53110-2120	71,952	
		ensen, Michael	1167609	Sergeant Dist Safety & Sergeant	District	06/01/2024			11-0000-677000-54165-2110-50% 11-0000-695000-54165-2110-50%	160,451	365,379
	11 Ji	in, Sil Han	2616593	Director, People & Culture	District	07/05/2024		Hired CL24-00980 Velez, Sonia #2858145 Eff:2/4/2025	11-0000-673000-53110-2110	-	· · ·
	11 P	Patikamanant, Tommy	2664667	Manager P&C Strategy Analytics and Equity	District	02/20/2023		Hired CL24-00958 Gunther,	11-0000-673000-53110-2110	-	
		Perez, Carol	1029987	Human Resource Analyst	District	05/30/2024		Melissa#2812896 eff:8/13/24	11-0000-673000-53110-2120	-	
		Principal Analyst(Reorg1412)	Reorg1412	Principal Analyst(Reorg1412)	District	06/04/2024		Interim Thrift, Bryson#2875963 Eff:3/3/25 Hired AC24-00997 Morin,		132,976	1
		Butler, Sara	2712684	Dean Academic Affiars	SAC	06/27/2024			11-0000-601000-15055-1210 11-0000-190200-16435-1110 -20%		
		Chakhad, Mohamed Courter, William	2500258 1026259	Instructor, Physics Instructor, Geography	SAC SAC	06/09/2024 06/08/2025		10000-7910 (REF#BCGZJB2YVN) Out on Bank Leave FA24&SP25 CL24-01015. Interim	11-0000-191100-16431-1110-80% 11-0000-220600-15650-1110	-	
								Reyes,Ethereal#2813902 Eff:11/24/24- 6/30/25. Interim Kim Young #2476926			
	11 D	Davaloz, Dalilah	1026125	Public Information Officer	SAC	09/06/2024		Eff:9/9/24-11/17/24 Hired AC23-00751 Galvan, Javier#1027584	11-0000-671000-11501-2110	176,642	664,398
		ones, Walter Nutter, Kim	2593581 1027275	Dean, Humantities & Social Sciences Instructor, Physical Education	SAC SAC	06/30/2024 06/08/2025	-	Eff:7/1/24	11-0000-601000-15605-1210 11-0000-083500-15420-1110	-	
		Sergeyeva, Larisa	2453059	Dean, Human Services & Technology	SAC	01/20/2025	111.469	Interim Reardon, William #1025006 Eff:1/21/2025	11-0000-601000-15705-1210	142,528	
		Fanaka, Yoi	2744077	Associate Dean, Admissions & Records	SAC	02/16/2024		Interim Assignment Nguyen, Hung#1030881 Eff:7/1/24-12/31/24	11-0000-620000-19205-1210	266,280	
	11 V	Winchell, Tmothy Miranda, Veronica	2407706 2728215	Associate Dea, Criminal Justice Instructor, English	SAC	03/06/2025 06/09/2024	61,856 101,748		11-0000-601000-12712-1210 11-0000-150100-25315-1110	78,948 133,568	
		/argas Navarro, Jose	1026660	VP, Continuing Education-OEC	OEC	08/24/2024			11-0000-601000-28100-1210-95% 11-0000-684000-28100-1210-5%	-	7
		· · · · ·						Hired CL24-00975 Francisco			
								Gonzalez#2833315 Eff:11/4/24. Reorg1416 Eliminated Facilities Manager			133,568
	11 V	Wales, Charles	2314075	Facilities Manager	scc	06/07/2024	- 798,325	added Director, Physical Plant & Facilites	11-0000-651000-27400-2110	- 1,163,345	
	-									2024-25 Estimated	
und	с	Classified	EMPLOYEE ID#	Title	Site	Effective Date	Annual Salary	Notes		Annual Budgeted Sal/Ben	Total Unr. General Fund by Site
	11 C	Cabrera, Anabelle	1029249	Business System Analyst	District	07/12/2024	-	CL24-00827 Hired Chavez, Elisabeth#2613973 Eff:9/03/24	11-0000-678000-54144-2130	-	
		Camacho, Emelyne Chavez, Elisabeth	2572113 2613973	HR Specialist Business System Analyst	District District	01/15/2025 11/12/2024	53,712 74,804		11-0000-673000-53110-2130 11-0000-678000-54144-2130	80,807 117,575	
		Delzer, Michelle	2756963		District	03/12/2024		Hired CL24-00867 Suzanne Hoffman#2806472 Eff:7/9/24	11-0000-677000-54151-2130	117,575	
		Dorin. Mirela	1030325	Purchasing Services Assistant Executive Secretary	District	03/24/2024		Hired CL24-00883 Guadarrama, Aida#1264403 Eff:9/23/24	11-0000-673000-53110-2130	-	
		ing, Gregory	2258588	Reprographics Technician	District	01/03/2024	26,670	Dept submitted BCF to shift \$10k to 2350	11-0000-677000-52500-2310	36,338	
	11 6	lores, Esther	2312462	Senior Purchasing Clerk	District	07/15/2024		O/T Acct. Reorg#1447 Changed position to Procurement Specialist	11-0000-677000-54151-2130	103,072	867,014
	11 H	Hoffman, Suzanne	2806472	Purchasing Services Assistant	District	01/06/2025	38,713	OOC Lammoglia,Fernando#2338935	11-0000-677000-54151-2130	57,734	807,014
0%-fd 11	11 N	Vlaa, Ray	1025044	Network Specialist IV	District	12/31/2024	84,087	Eff:10/5/24-6/30/25	11-0000-678000-54145-2130 11-2410-679000-53340-2130-50%	132,045	
0%-fd 12		Nguyen, Tyler Palomares, Vanessa	2262222	Research Analyst Business Services Coordinator	District	03/03/2023	- 76.718	Kawa#2339619 Eff:10/15/23	12-3401-679000-53340-2130-50% 11-0000-701000-53350-2130	- 129.704	
		Smith, Nancy	1794928	Desktop Publishing Technician	District	11/04/2022	71,191	WOC Stephen Avila#2322397 7/1/24-	11-0000-677000-52600-2130	122,169	
0%-fd 11	11 T	īran, John	1030000	Media Systems Electronic Technician, Lead	District	12/29/2023	52,184	12/31/24	11-0000-678000-54142-2130 11-0000-677000-54166-2130-60%	87,571	
0%-fd 12	v	Vitteman, Robert	1280163	Senior District Safety Officer	District	08/31/2023		Brandon#1983078 Eff:7/22/24	12-3610-695000-54166-2130-40%		
0%-fd 11 0%-fd 12	A	Arvizu, Gloria	1030824	Adminstrative Clerk	CEC	06/16/2024		Hired CL24-00992 Gardea, Omar#1030738 Eff:2/3/2025	11-0000-619000-18100-2130-50% 12-1101-619000-18100-2130-50%	-	
	11 A	Avalos, Jessica	1754656	Division Administrative Assistant	SAC	09/30/2024	-	Hired CL24-01044 Talarico, Christina lateral transfer Eff:11/22/2024	11-0000-601000-16100-2130	-	
	11 B	Briseno, Jennifer	2712369	P/T Student Services Specialist	SAC	02/14/2024	27,880	CL24-01023WOC Miller, Rebekah#12888994 Eff:7/1/24-12/31/24	11-0000-696000-19720-2310	37,987	
	11 B	Butler, Spencer	2771282	Student Services Coordinator	SAC	07/23/2024	69,920	WOC Paula Kincaid#2425277 Eff:8/20/24- 12/18/24 Hired CL24-00925 Vazquez,	11-0000-649000-19620-2130	118,166	
	11 C	Camacho Lopez, Pascual	2776344	Custodian	SAC	04/15/2024	-	Jonathan#2421695 Eff:2/18/2025 Hired CL24-01057 Chavarria,	11-0000-653000-17200-2130	-	
	11 C	Cardenas, Maria	1588853	Administrative Clerk	SAC	08/20/2024	-	Kathy#2768065 Eff:12/9/24 WOC Joanne Mejia#1233047 Eff:6/24/24-	11-0000-620000-18100-2130	-	
	11 C	Castillo, Norma	1026405	facilities Coordinator	SAC	05/12/2024	71,190	6/30/2025 Hired CL24-00869 Maldonado,	11-0000-683000-17100-2130	122,166	
5%-fd 11								Vanessa#1687210 Eff:8/24/24 WOC	11-0000-632000-19510-2130-5% 11-2410-632000-19510-2130-31%		
1%-fd 12		Cervantes, Mariana Chavarria, Kathy	2730594 2768065	Instructional Center Technician P/T Admissions/Records Specialist I	SAC SAC	01/26/2024 12/08/2024	- 14,131	8/30/24	12-2412-632000-19510-2130-64% 11-0000-620000-18100-2310	- 14,739	
		Chavez, Antonio	1759169	Custodian	SAC	11/24/2023		Hired CL24-00857 Applewhaite, Neal#2814213 Eff:9/10/24	11-0000-653000-17200-2130		
		Chavez, Elizabeth	2613973	Administrative Secreatry	SAC	09/02/2024		Hired CL24-01007 DelaCruz, Melissa #2875629 Eff:3/10/2025	11-0000-620000-19205-2130	-	
5%-fd 11 5%-fd 12		Cristobal, Andrea	2229410	High School & Community Outreach Specialist	SAC	12/15/2024	49,709	· · ·	11-0000-649000-18100-2130-65% 12-1102-649000-18100-2130-35%	76,036	
		Delgado, Roberto	1374929	Custodian	SAC	11/03/2023	-	Hired CL24-00844 Rivera, Maria#2519848 Eff:2/3/2025	11-0000-653000-17200-2130	-	
	11 F	isher, Ivette Sarcia, Jose	1888390 1026942	1LIB-CF-TECH1 P/T Custodian	SAC SAC	06/05/2024 04/01/2024	61,972 23,223		11-0000-612000-15915-2130 11-0000-653000-17200-2310	95,450 24,222	
0%-fd 11								CL24-00962 Lateral Transfer Sanchez-	11-0000-601000-18100-2130-70%		
1%-fd 12 1 1		Gutierrez, Claudia	1029121	Division Administrative Assistant	CEC	06/09/2024		Hired CL24-00857 Carlton, Terry#2814203	12-1102-601000-18100-2130-30%	-	
		Hayes, Charles F. Hernandez, Eric	1026480 1027374	Custodian P/T Custodian	SAC SAC	06/01/2020 05/01/2022	- 22,118	Eff:8/19/24	11-0000-653000-17200-2130 11-0000-653000-17200-2310	- 30,136	
	11 K	Kawa, Kevin	2339619	Research Analyst	SAC	10/14/2023	-	Hired CL23-00745 Jennica Powers #2778085 Eff:7/8/24.	11-0000-679000-11600-2130	-	
5%-fd 11	11 L	opez, Felipe	1027162	Gardener/Utility Worker	SAC	12/31/2021	-	Hired CL23-00712 Rangel Alvarado, Andrew#2109151 Eff:5/22/2024	11-0000-655000-17300-2130	-	
5%-fd 11 5%-fd 12 5%-fd 11	Ŀ	y, Anh	1026316	High School & Community Outreach Specialist	SAC	12/31/2024	34,529		11-0000-649000-18100-2130-65% 12-1102-649000-18100-2130-35% 11-0000-499900-19510-2210-36%	58,231	
5%-fd 11 1%-fd 12 5%-fd 11	N	Maldonado, Vanessa	1687210	Instructional Center Technician	SAC	02/17/2025	10,668		11-0000-499900-19510-2210-36% 12-2412-499900-19510-2210-64% 11-0000-699000-14121-2130-35%	21,556	
5%-fd 11 5%-fd 31	N	Miranda Zamora, Cristina	1339369	Auxiliary Services Specialist	SAC	11/19/2019	22,661		31-0000-699000-14121-2130-35% 31-0000-691000-14121-2130-65%	39,684	1,936,222
	11 N	Mora, Jorge	1030245	High School & Community Outreach Specialist	SAC	06/30/2024	-	Hired CL24-00996 Maldonado, Vanessa#1687210 Eff:2/18/25 Hired CL24-00957 Adomo, Jessy#2205622	11-0000-649000-18100-2130	-	
	11 N	Murillo, George Naguib-Estefanous, Nancy A	1027926 2018465	Skilled Maintenance Worker Senior Clerk	SAC	05/19/2024 10/02/2022	- 59,429	Eff:2/10/2025	11-0000-651000-17400-2130 11-0000-646000-19405-2130	- 106,128	
			1030881		SAC		106,305	WOC Nguyen, Jay#1062155 Eff:9/3/24-	11-0000-646000-19405-2130 11-0000-620000-19205-2130-80% 11-2410-620000-19205-2130-20%		
	11 N	Nguyen, Hung	1880c01	Adminssions and Records Tech Specialist		11/24/2024		6/30/25 Hired CL24-00821 Fisher, Ivette #1888390 Eff:6/6/24.	11-2410-620000-19205-2130-20% 11-0000-612000-15915-2130	177,980	
		Igunon Thur	1026215	Library Technician "				11 11 AV/D/29			
		Nguyen, Thuy	1026315	Library Technician II	SAC	12/30/2023	-	Hired CL24-00981 Hamman,		-	
5%-fd 11	11 P	Pacino, Joseph	1029364	Instructional Media Producer	SAC	05/31/2024	-	Hired CL24-00981 Hamman, Tyler#2737286 Eff:7/29/24	11-0000-679000-11501-2130 11-0000-601000-18100-2130-75%	-	
5%-fd 11 5%-fd 12	11 P P						23,716	Hired CL24-00981 Hamman,	11-0000-679000-11501-2130	41,467	

H:\Department Directories\Fiscal Services\2024-2025\fiscal year 2024-2025 vacant positions data received as of March 12, 2025.xlsx, March 12-2025

#### Vacant Funded Positions for FY2024-25- Projected Annual Salary and Benefits Savings As of March 12, 2025

	Aca	anagement/ cademic/ onfidential	EMPLOYEE ID#	Title	Site	Effective Date	Annual Salary	Notes	Vacant Account	2024-25 Estimated Annual Budgeted Sal/Ben	Total Unr. General Fund by Site
82%-fd 11									11-0000-620000-18100-2130-82%		
18%-fd 13	Rei	eimer, Lillian	1025907	Admissions/Records Specialist I	SAC	08/16/2022	53,091		12-1102-620000-18100-2130-18%	92,972	
20/0 10 20		liner, einen	1023307	numisions/necords/specialiser	SAC	00/10/2022	55,051		11-2250-643000-19300-2130-25%	52,572	
25%-fd 11									12-2250-643000-19300-2130-64%		
75%-fd 12	Rein	eimer, Tracy	1417177	Counseling Assistant	SAC	02/17/2025	4,970		12-2090-643000-19300-2130-11%	9,260	
	11 Roc	odriguez, Fidel	1029186	Lead Custodian	SAC	07/31/2024	69,361		11-0000-655000-17300-2130	116,098	
		driguez, Hector	2611615	Gardener/Utility Worker	SAC	05/03/2022	59,429	-	11-0000-655000-17300-2130	106,132	
					SAC				11-0000-612000-15915-2130		
	11 Salo	Idana, Maria	1027925	Library Clerk	SAC	06/29/2024	74,177		11-0000-612000-15915-2130	134,174	
								Hired CL24-00896 Galia, Christine Mae			
	11 San	indoval, Christopher	1904454	Senior Clerk	SAC	12/31/2023	-	#2020181 Eff:1/23/2025	11-0000-660000-11100-2130	-	
								Hired Cl24-01079 Hilton, Anna#2847966			
	44 6	nchez-Moreno, Marisol	2039925	Division Administrative Assistant	SAC	11/11/2024		Eff:1-7-2025	11-0000-601000-15105-2130		
	11 San	inchez-ivioreno, iviarisol	2039925	Division Administrative Assistant	SAL	11/11/2024	-	ЕП:1-7-2025	11-0000-601000-15105-2130	-	
	11 San	intamaria, Mark	1028966	HVAC Mechanic	SAC	11/02/2024	60,360		11-0000-651000-17400-2130	96,109	
40%-fd 11									11-0000-632000-19510-2130-40%		
60%-fd 12	Chur	udent Services Specialist	REORG#1190	Student Services Specialist	SAC	12/29/2019	25,000	Reorg#1190 (Nguyen, Cang#1030027)	12-2416-632000-19510-2130-60%	45,353	
00%-10 12								Reorg#1190 (Nguyen, Cang#1050027)			
	11 Tala	larico, Chistina	2237788	Division Administrative Assistant	SAC	11/21/2024	47,231		11-0000-601000-15105-2130	78,922	
									11-0000-620000-19205-2310-30%		
	11 T-1	ylor, Katherine A.	1028961	P/T Admissions/Records Specialist I	SAC	10/01/2020	23,656		11-2410-620000-19205-2310-70%	32,231	
	11 109	iyioi, katiletille A.	1020301	r/1 Admissions/Records specialist 1	SAC	10/01/2020	25,050		11-0000-620000-19205-2130-40%	52,251	
50%-fd 11									11-2410-620000-19205-2130-10%		
50%-fd 12	Vu.	ı, Amy	2233583	Admissions/Records Specialist II	SAC	09/30/2023	-	eff:7/9/24	12-2412-620000-19205-2130-50%		
	-,			,					11-0000-620000-19215-2130-35%		
75%-fd 11								WOC Tatakawa Storbasis#2712422	11-2410-620000-19215-2130-40%	- L - L	
				L		1		WOC Tatekawa, Stephanie#2712439			1
25%-fd 12	Wil	ilson, Gina	1028331	Graduation Specilaist	SAC	07/31/2024	79,288	Eff:8/1/24-6/30/25	12-2412-649000-19205-2130-25%	134,253	
								Hired CL23-00865 Collado Mendoza,			
	11 100	oder. Brian	1028171	Instructional Media Producer	SAC	09/01/2023	-	Marcos#2633328 Eff:7/29/24	11-0000-679000-11501-2130		
82%-fd 11	11 100	aci, 5:1011	10201/1	instructional Micula Filoudcei	JAC	03/01/2023	-			-	
								Hired CL23-00747 Cardenas,	11-0000-620000-18100-2130-82%		
18%-fd 12	Zan	mbrano, Wendy	1338982	Adm/Rec Spec Senior	CEC	08/10/2023	-	Maria#1588853 Eff:8/21/24	12-1102-620000-18100-2130-18%	-	
								Hired CL24-01086 Ammann, Lynette	11-0000-696000-24129-2130-9%		
	11 0	ıi. Mark	2792307	Auxiliary Services Specialist	SCC	11/22/2024		#1901212 Eff:12/9/2024	11-0000-699000-24129-2130-91%		
	11 Cru	uz, Edward	2356350	Instructional Center Technician	SCC	08/30/2024	49,940	Reorg1391	11-0000-493062-28200-2210	91,464	
30%-fd 11									12-1542-649000-29905-2130-70%		
70%-fd 12	Del	elaTorre, Irma	1027036	Administrative Clerk	SCC	12/31/2024	16,359		11-0000-645000-29905-2130-30%	27,326	
70701012	Den		1027030		Jee	12/ 51/ 2024	10,333	Uired CI 24 00850 Demineure	11 0000 045000 25505 2150 50%	27,520	
								Hired CL24-00859 Dominguez,			
	11 Dev	evora Murillo, Abraham	2326045	P/T Custodian	SCC	02/21/2024		Oswaldo#2740147 Eff:8/12/24	11-0000-653000-27200-2310	-	
									11-0000-620000-28100-2130-60%,		
60%-fd 11									12-1102-620000-28100-2130-23%		
40%-fd 12	Gar	ardea, Maria Adilene	1292404	Adminstrative Clerk	OEC	05/12/2024	7,680		12-2462-620000-28100-2130-17%	26,434	
	11 Gill	lbert, Jessica	1905429	PT Administrative Clerk	SCC	12/31/2023	27,880		11-0000-601000-25051-2310	37,987	
		tonga, Kanana	1030388	International Student Coordinator	SCC	01/31/2019			11-0000-649000-29110-2130	-	
	11 010	odinez, Ismael	2633936	Custodian-GY	SCC	08/12/2024	50,964		11-0000-653000-29110-2130	91,875	
							50,964			91,875	
		ermen, Lisa	1027710	Senior Clerk	SCC	03/31/2022	-		11-0000-601000-25131-2130	-	
		ernandez, Guadalupe		Custodian	SCC	04/04/2023	51,287		11-0000-653000-27200-2130	95,032	
	11 Her		1492326	Auxiliary Services Specialist	SCC				11-0000-691000-24126-2130		
		rimnour, lennifer				11/01/2024	41.103				
		rimpour, Jennifer	1492326 1679262	Auxiliary services specialist	JCC	11/01/2024	41,103	Hirod CI 24-00961 Lowropco		73,441	
	11 Kar		1679262	• • • • • • • • • • • • • • • • • • •			41,103	Hired CL24-00961 Lawrence,			
	11 Kar	rimpour, Jennifer wafuchi, Emily		Transfer Center Specialist	scc	11/01/2024 04/16/2023	41,103	Dominic#2846963 Eff 1/6/2025	11-0000-631000-29305-2130		
	11 Kar		1679262	• • • • • • • • • • • • • • • • • • •			41,103				
	11 Kar 11 Kav	wafuchi, Emily	1679262 1239034	Transfer Center Specialist	SCC	04/16/2023	41,103	Dominic#2846963 Eff 1/6/2025 Hired CL24-00876 Ambar	11-0000-631000-29305-2130		
	11 Kari 11 Kaw 11 Kell	wafuchi, Emily Illy, Ann	1679262 1239034 1030363	Transfer Center Specialist Executive Secretary	scc scc	04/16/2023	-	Dominic#2846963 Eff 1/6/2025	11-0000-631000-29305-2130 11-0000-679000-27105-2130		
	11 Kari 11 Kaw 11 Kell	wafuchi, Emily	1679262 1239034	Transfer Center Specialist	SCC	04/16/2023	41,103 - - 23,528	Dominic#2846963 Eff 1/6/2025 Hired CL24-00876 Ambar Nakagami#2333446 Eff:7/8/24	11-0000-631000-29305-2130		
	11 Kari 11 Kaw 11 Kell	wafuchi, Emily Illy, Ann	1679262 1239034 1030363	Transfer Center Specialist Executive Secretary	scc scc	04/16/2023	-	Dominic#2846963 Eff 1/6/2025 Hired CL24-00876 Ambar Nakagami#2333446 Eff:7/8/24 Hired CL24-00933 Godinez, Ismael	11-0000-631000-29305-2130 11-0000-679000-27105-2130		
	11 Kari 11 Kaw 11 Kell	wafuchi, Emily Illy, Ann	1679262 1239034 1030363	Transfer Center Specialist Executive Secretary	scc scc	04/16/2023	-	Dominic#2846963 Eff 1/6/2025 Hired CL24-00876 Ambar Nakagami#2333446 Eff:7/8/24 Hired CL24-00933 Godinez, Ismael	11-0000-631000-29305-2130 11-0000-679000-27105-2130		
	11 Kari 11 Kaw 11 Kell 11 Lasa	iwafuchi, Emily Illy, Ann sane, Jaysun	1679262 1239034 1030363 2229878	Transfer Center Specialist Executive Secretary P/T Library Technician	SCC SCC SCC	04/16/2023 03/24/2024 10/13/2024	- 23,528	Dominic#2846963 Eff 1/6/2025 Hired CL24-00876 Ambar Nakagami#2333446 Eff:7/8/24 Hired CL24-00933 Godinez, Ismael #26339936 Eff:8/12/24 He si not working	11-0000-631000-29305-2130 11-0000-679000-27105-2130 11-0000-612000-25430-2310		1 005 837
	11 Kari 11 Kaw 11 Kell 11 Lasa	wafuchi, Emily Illy, Ann	1679262 1239034 1030363	Transfer Center Specialist Executive Secretary	scc scc	04/16/2023	- 23,528	Dominic#2846963 Eff 1/6/2025 Hired Cl24-00876 Ambar Nakagami#2333446 Eff:7/8/24 Hired Cl24-00933 Godinez, Ismael #26339936 Eff:8/12/24 He si not working GY.	11-0000-631000-29305-2130 11-0000-679000-27105-2130		1,005,837
	11 Kar 11 Kaw 11 Kell 11 Lass 11 Lars	iwafuchi, Emily Ily, Ann sane, Jaysun ra, Rene	1679262 1239034 1030363 2229878 2083849	Transfer Center Specialist Executive Secretary P/T Library Technician Custodian	SCC SCC SCC SCC	04/16/2023 03/24/2024 10/13/2024 05/27/2024	23,528	Dominic#2846963 Eff 1/6/2025 Hired CL24-00876 Ambar Nakagami#2333446 Eff:7/8/24 Hired CL24-00933 Godinez, Ismael #26339936 Eff:8/12/24 He si not working GY. Hired CL24-00859 Reyes, Sergio#2670695	11-0000-631000-29305-2130 11-0000-679000-27105-2130 11-0000-612000-25430-2310 11-0000-653000-27200-2130		1,005,837
	11 Kar 11 Kaw 11 Kell 11 Lass 11 Lars	iwafuchi, Emily Illy, Ann sane, Jaysun	1679262 1239034 1030363 2229878	Transfer Center Specialist Executive Secretary P/T Library Technician	SCC SCC SCC	04/16/2023 03/24/2024 10/13/2024	23,528	Dominic#I2846963 Eff 1/6/2025 Hired C124-00957 Ambar Nakagami#2333446 Eff:7/8/24 Hired C124-00933 Godinez, Ismael #2633935 Eff:8/12/24 He si not working GY. Hired C124-00859 Reyes, Sergio#2670695 Eff:8/12/24	11-0000-631000-29305-2130 11-0000-679000-27105-2130 11-0000-612000-25430-2310 11-0000-653000-27200-2130 11-0000-653000-27200-2310		1,005,837
	11 Kar 11 Kaw 11 Kell 11 Lass 11 Lars	iwafuchi, Emily Ily, Ann sane, Jaysun ra, Rene	1679262 1239034 1030363 2229878 2083849 1810444	Transfer Center Specialist Executive Secretary P/T Library Technician Custodian	SCC SCC SCC SCC	04/16/2023 03/24/2024 10/13/2024 05/27/2024	23,528	Dominiciti2846963 Eff 1/6/2025 Hired CL24-00876 Ambar Nakagamii2333446 Eff:7/8/24 Hired CL24-00933 Godinez, Ismael #26339936 Eff:8/12/24 He si not working GY. Hired CL24-00859 Reyes, Sergio#2670695 Eff:8/12/24 Hired CL24-00859 Mark Bui#2792307	11-0000-631000-29305-2130 11-0000-679000-27105-2130 11-0000-612000-25430-2310 11-0000-653000-27200-2130 11-0000-655000-27200-2310 11-0000-656000-2129-2130-9%		1,005,837
	11 Kari 11 Kaw 11 Kell 11 Lass 11 Lars 11 Lop	iwafuchi, Emily Iliy, Ann sane, Jaysun ra, Rene pez Gomez, Valentin	1679262 1239034 1030363 2229878 2083849 1810444	Transfer Center Specialist Esecutive Secretary P/T Ubrary Technician Custodian P/T Custodian	SCC SCC SCC SCC SCC	04/16/2023 03/24/2024 10/13/2024 05/27/2024 02/21/2024	23,528	Dominiciti2846963 Eff 1/6/2025 Hired CL24-00876 Ambar Nakagamii2333446 Eff:7/8/24 Hired CL24-00933 Godinez, Ismael #26339936 Eff:8/12/24 He si not working GY. Hired CL24-00859 Reyes, Sergio#2670695 Eff:8/12/24 Hired CL24-00859 Mark Bui#2792307	11-0000-631000-29305-2130 11-0000-679000-27105-2130 11-0000-612000-25430-2310 11-0000-653000-27200-2130 11-0000-655000-27200-2310 11-0000-655000-27200-2310 11-0000-655000-24129-2130-9%		1,005,837
	11 Kari 11 Kaw 11 Kell 11 Lass 11 Lars 11 Lop	iwafuchi, Emily Ily, Ann sane, Jaysun ra, Rene	1679262 1239034 1030363 2229878 2083849	Transfer Center Specialist Executive Secretary P/T Library Technician Custodian	SCC SCC SCC SCC	04/16/2023 03/24/2024 10/13/2024 05/27/2024	23,528	Dominicit2846695 Eff 1/6/2025 Hired C124-00874 Ambar Nakagamiit2333446 Eff-7/8/24 Hired C124-0333 Godinez, Ismael #26339936 Eff 8/12/24 He si not working GY Hired C124-00859 Reyes, Sergiolf2670695 Effs/12/24 Hired C124-00826 Mark Built2792307 Eff6/26/24	11-0000-631000-29305-2130 11-0000-679000-27105-2130 11-0000-612000-25430-2310 11-0000-653000-27200-2130 11-0000-653000-27200-2310		1,005,837
	11 Kari 11 Kaw 11 Kell 11 Lass 11 Lars 11 Lop	iwafuchi, Emily Iliy, Ann sane, Jaysun ra, Rene pez Gomez, Valentin	1679262 1239034 1030363 2229878 2083849 1810444	Transfer Center Specialist Esecutive Secretary P/T Ubrary Technician Custodian P/T Custodian	SCC SCC SCC SCC SCC	04/16/2023 03/24/2024 10/13/2024 05/27/2024 02/21/2024	23,528	Dominice/2846953 Eff 1/6/2025 Hirred C124 00935 Ambar Nakagami#2333446 Eff:7/8/24 Hirred C124 00933 Godinez, Ismael #36239936 Eff.8/12/24 He si not working GY. Hirred C124 00855 Reyes, Sergio#2670695 Eff.8/12/24 Hirred C124 00826 Mark Bui#272307 Eff.6/26/24	11-0000-631000-29305-2130 11-0000-679000-27105-2130 11-0000-612000-25430-2310 11-0000-653000-27200-2130 11-0000-655000-27200-2310 11-0000-655000-27200-2310 11-0000-655000-24129-2130-9%		1,005,837
	11 Kari 11 Kaw 11 Kell 11 Lass 11 Lars 11 Lop	iwafuchi, Emily Iliy, Ann sane, Jaysun ra, Rene pez Gomez, Valentin	1679262 1239034 1030363 2229878 2083849 1810444	Transfer Center Specialist Esecutive Secretary P/T Ubrary Technician Custodian P/T Custodian	SCC SCC SCC SCC SCC	04/16/2023 03/24/2024 10/13/2024 05/27/2024 02/21/2024	23,528	Dominice/2846953 Eff 1/6/2025 Hired C124-00935 Ambar Nakagamii/2333446 Eff:7/8/24 Hired C124-00935 Godinez, Isranel #26339936 Eff:8/12/24 He in out working GY. Hired C124-00859 Reyes, Sergio#2670695 Eff:8/12/24 Hired C124-00826 Mark Buil/2792307 Hired C124-00826 Mark Buil/2792407 Hired C124-00826 Mark Buil/	11-0000-631000-29305-2130 11-0000-679000-27105-2130 11-0000-612000-25430-2310 11-0000-653000-27200-2130 11-0000-653000-27200-2310 11-0000-696000-24129-2130-9% 11-0000-699000-24129-2130-91%		1,005,837
91%-fd 11	11 Kari 11 Kaw 11 Kell 11 Lass 11 Lars 11 Lop	iwafuchi, Emily Iliy, Ann sane, Jaysun ra, Rene pez Gomez, Valentin	1679262 1239034 1030363 2229878 2083849 1810444	Transfer Center Specialist Esecutive Secretary P/T Ubrary Technician Custodian P/T Custodian	SCC SCC SCC SCC SCC	04/16/2023 03/24/2024 10/13/2024 05/27/2024 02/21/2024	23,528	Dominice/2846953 Eff 1/6/2025 Hirred C124 00935 Ambar Nakagami#2333446 Eff:7/8/24 Hirred C124 00933 Godinez, Ismael #36239936 Eff.8/12/24 He si not working GY. Hirred C124 00855 Reyes, Sergio#2670695 Eff.8/12/24 Hirred C124 00826 Mark Bui#272307 Eff.6/26/24	11-0000-631000-29305-2130 11-0000-679000-27105-2130 11-0000-612000-25430-2310 11-0000-653000-27200-2130 11-0000-655000-27200-2310 11-0000-655000-27200-2310 11-0000-655000-24129-2130-9%		1,005,837
	11 Kar 11 Kaw 11 Kell 11 Lass 11 Lass 11 Lop 11 Mcl	wafuchi, Emily Nan Gang, Jaysun ra, Rene pez Gomez, Valentin cMinimy, Tawny	1679262 1239034 1030363 2229878 2083849 1810444 1030826	Transfer Center Specialist Executive Secretary P/T Library Technician Custodian P/T Custodian Auxiliary Services Specialist	SCC SCC SCC SCC SCC SCC	04/16/2023 03/24/2024 10/13/2024 05/27/2024 02/21/2024 12/10/2023	- 23,528	Dominice/2846953 Eff 1/6/2025 Hirred C124 00955 Ambar Nakagami#2333446 Eff:7/8/24 Hirred C124-00935 Godinez, Ismael #26339395 Eff:8/12/24 He sin out working GY. Hirred C124-00855 Reyes, Sergio/2670695 Eff:8/12/24 Hirred C124-00825 Mark Bui#2792307 Eff:6/26/24 Hirred C124-00825 Mark Bui#2792307 Eff:6/26/24 Hirred C125 Oliz3 Diego Calisto, Jesus #2216137 Eff:3/3/2025. P0310 changed due to acc/dept change. Fund 11 funds	11-0000-631000-29305-2130 11-0000-679000-27105-2130 11-0000-652000-25430-2310 11-0000-653000-27200-2130 11-0000-650000-24129-2130-91% 11-0000-699000-24129-2130-91% 11-2250-643000-29335-2130-91%	24,540	1,005,837
91%-fd 11 9%-fd 12	11 Kar 11 Kaw 11 Kell 11 Lass 11 Lass 11 Lop 11 Mcl	iwafuchi, Emily Iliy, Ann sane, Jaysun ra, Rene pez Gomez, Valentin	1679262 1239034 1030363 2229878 2083849 1810444	Transfer Center Specialist Esecutive Secretary P/T Ubrary Technician Custodian P/T Custodian	SCC SCC SCC SCC SCC	04/16/2023 03/24/2024 10/13/2024 05/27/2024 02/21/2024	- 23,528	Dominice/2246053 Eff 1/6/2025 Hired CL24-00035 Ambar Nakagamii/2333446 Eff:7/8/24 Hired CL24-00035 Godines, Ismael #26339366 Eff.8/12/24 He si not working GY. Hired CL24-00259 Reyes, Sergioti/2670695 Eff.8/12/24 Hired CL24-00250 Mark Buil/2792307 Hired CL24-00250 Mark Buil/2792307 Hired CL25-0123 Diego Calixto, Jesus Hired CL25-0123 Diego Calixto, Jesus Hired CL25-0123 Diego Calixto, Jesus Hired CL25-0123 Diego Calixto, Jesus Hired CL25-0123 Diego Calixto, Jesus	11-0000-631000-29305-2130 11-0000-679000-27105-2130 11-0000-612000-25430-2310 11-0000-653000-27200-2130 11-0000-653000-27200-2310 11-0000-696000-24129-2130-9% 11-0000-699000-24129-2130-91%		1,005,837
	11 Kar 11 Kaw 11 Kell 11 Lass 11 Lass 11 Lop 11 Mcl Mel	wałuchi, Emily wily, Ann sane, Jaysun ra, Rene pez Gomez, Valentin cMinimy, Tawny elgoza, Angelica	1679262 1239034 1030363 2229878 2083849 1810444 1030826 1055577	Transfer Center Specialist Executive Secretary P/T Library Technician Custodian P/T Custodian Auxiliary Services Specialist High School & Community Outreach Specialist	SCC SCC SCC SCC SCC SCC SCC	04/16/2023 03/24/2024 10/13/2024 05/27/2024 02/21/2024 12/10/2023 06/17/2024	- 23,528	Dominice/2246953 Eff 1/6/2025 Hired C124 00935 Gn/bar Nakagami#2333446 Eff:7/8/24 Hired C124 00933 Godinez, Ismael #3533936 Eff.8/12/24 He sin ont working GY. Hired C124 00855 Reyes, Sergio#2570695 Eff.8/12/24 Hired C124 00285 Marks Bui#273207 Eff.6/26/24 Hired C124 00285 Marks Bui#273207 Eff.6/26/24 Hired C124 00285 Marks Bui#273207 Eff.6/26/24 Hired C124 00285 Marks Bui#273207 Eff.6/26/24 Hired C124 00285 Marks Bui#273207 Eff.6/26/24	11-0000-631000-29305-2130 11-0000-679000-27105-2130 11-0000-652000-25430-2310 11-0000-653000-27200-2130 11-0000-66000-24129-2130-91% 11-0000-69000-24129-2130-91% 11-2250-643000-29335-2130-91% 12-2250-643000-29335-2130-91%	24,540	1,005,837
	11 Kar 11 Kaw 11 Kell 11 Lass 11 Lass 11 Lop 11 Mcl Mel	wafuchi, Emily Nan Gang, Jaysun ra, Rene pez Gomez, Valentin cMinimy, Tawny	1679262 1239034 1030363 2229878 2083849 1810444 1030826	Transfer Center Specialist Executive Secretary P/T Library Technician Custodian P/T Custodian Auxiliary Services Specialist	scc scc scc scc scc scc	04/16/2023 03/24/2024 10/13/2024 05/27/2024 02/21/2024 12/10/2023	- 23,528	Dominice/2246053 Eff 1/6/2025 Hired C124-00754 Ambar Nakagami#2333446 Eff:7/8/24 Hired C124-00755 Godines, Ismael #26339936 Eff:8/12/24 He si not working GY Hired C124-00859 Reyes, Sergioit2670695 Eff:8/12/24 Hired C124-00826 Mark Bui#2792307 Eff:6/26/24 Hired C125-01123 Diego Calixto, Jesus #221637 Eff:3/2025. POSID changed due to acc/dept change. Fund 11 funds remain available Hired C124-00985 Sanches Nunez, Hugo #315172 Eff:8/2/24	11-0000-631000-29305-2130 11-0000-679000-27105-2130 11-0000-652000-25430-2310 11-0000-653000-27200-2130 11-0000-650000-24129-2130-91% 11-0000-699000-24129-2130-91% 11-2250-643000-29335-2130-91%	24,540	1,005,837
	11 Kar 11 Kaw 11 Kell 11 Lass 11 Lass 11 Lop 11 Mcl Mel	wałuchi, Emily wily, Ann sane, Jaysun ra, Rene pez Gomez, Valentin cMinimy, Tawny elgoza, Angelica	1679262 1239034 1030363 2229878 2083849 1810444 1030826 1055577	Transfer Center Specialist Executive Secretary P/T Library Technician Custodian P/T Custodian Auxiliary Services Specialist High School & Community Outreach Specialist	SCC SCC SCC SCC SCC SCC SCC	04/16/2023 03/24/2024 10/13/2024 05/27/2024 02/21/2024 12/10/2023 06/17/2024	- 23,528	Dominice/2246953 Eff 1/6/2025 Hired C124 00935 Gn/bar Nakagami#2333446 Eff:7/8/24 Hired C124 00933 Godinez, Ismael #3533936 Eff.8/12/24 He sin ont working GY. Hired C124 00855 Reyes, Sergio#2570695 Eff.8/12/24 Hired C124 00285 Marks Bui#273207 Eff.6/26/24 Hired C124 00285 Marks Bui#273207 Eff.6/26/24 Hired C124 00285 Marks Bui#273207 Eff.6/26/24 Hired C124 00285 Marks Bui#273207 Eff.6/26/24 Hired C124 00285 Marks Bui#273207 Eff.6/26/24	11-0000-631000-29305-2130 11-0000-679000-27105-2130 11-0000-652000-25430-2310 11-0000-653000-27200-2130 11-0000-66000-24129-2130-91% 11-0000-69000-24129-2130-91% 11-2250-643000-29335-2130-91% 12-2250-643000-29335-2130-91%	24,540	1,005,837
	11 Kari 11 Kaw 11 Kell 11 Lass 11 Lass 11 Lop 11 Mcl 11 Mel	wałuchi, Emily Jły, Ann sane, Jaysun ra, Rene pez Gomez, Valentin cdlinimy, Tawny elgoza, Angelica endoza, Misael	1679262 1239034 1030363 2229878 2083849 1810444 1030826 1055577 2387469	Transfer Center Specialist Executive Secretary P/T Library Technician Custodian P/T Custodian Auxiliary Services Specialist High School & Community Outreach Specialist Gardener/Utility Worker	scc scc scc scc scc scc scc scc scc	04/16/2023 03/24/2024 10/13/2024 05/27/2024 02/21/2024 12/10/2023 06/17/2024 05/28/2024	- 23,528	Dominice/2246953 Eff 1/6/2025 Hired C124 00935 Gn/bar Nakagami#2333446 Eff:7/8/24 Hired C124 00933 Godinez, Ismael #2533936 Eff:8/12/24 He sin out working GY. Hired C124 00855 Reyes, Sergio#2670695 Eff:8/12/24 Hired C124 00825 Marks Bui#273207 Eff:6/26/24 Hired C124 00825 Marks Bui#273207 Eff:6/26/24 Hired C124 00925 Change Fund 11 funds remain available. Hired C124 00985 Sanchez Nunez, Hugo #2315372 Eff:3/3/24	11-0000-631000-29305-2130 11-0000-679000-27105-2130 11-0000-652000-25430-2310 11-0000-653000-27200-2130 11-0000-653000-27200-2310 11-0000-656000-24129-2130-91% 11-0000-699000-24129-2130-91% 11-2250-643000-29335-2130-91% 12-2250-643000-29335-2130-91% 11-0000-655000-27300-2130	24,540	1,005,837
	11 Kari 11 Kaw 11 Kell 11 Lasa 11 Lop 11 Lop 11 Mcl 11 Mel 11 Mel 11 Nak	waluchi, Emily Ily, Ann sane, Jaysun ra, Rene pez Gomez, Valentin colinimy, Tawny elgoza, Angelica endoza, Misael akagami, Ambar	1679262 1239034 1030363 2229878 2083849 1810444 1030826 1055577 2387469 2333446	Transfer Center Specialist Executive Secretary P/T Library Technician Custodian P/T Custodian Auxiliary Services Specialist High School & Community Outreach Specialist Girdener//Utility Worker facilities Coordinator	scc scc scc scc scc scc scc scc scc scc	04/16/2023 03/24/2024 10/13/2024 05/27/2024 02/21/2024 12/10/2023 06/17/2024 05/28/2024 07/07/2024	- 23,528 - 23,528  - - - - - - - - - - - - - - - - -	Dominice/2246053 Eff 1/6/2025 Hired C124-00754 Ambar Nakagami#2333446 Eff:7/8/24 Hired C124-00755 Godines, Ismael #26339936 Eff:8/12/24 He si not working GY Hired C124-00859 Reyes, Sergioit2670695 Eff:8/12/24 Hired C124-00826 Mark Bui#2792307 Eff:6/26/24 Hired C125-01123 Diego Calixto, Jesus #221637 Eff:3/2025. POSID changed due to acc/dept change. Fund 11 funds remain available Hired C124-00985 Sanches Nunez, Hugo #315172 Eff:8/2/24	11-0000-631000-29305-2130 11-0000-679000-27105-2130 11-0000-652000-25430-2310 11-0000-653000-27200-2130 11-0000-650000-24129-2130-9% 11-0000-669000-24129-2130-91% 11-2250-643000-29335-2130-91% 11-2250-643000-29335-2130-91% 11-0000-655000-27300-2130	73,441	1,005,837
	11 Kari 11 Kaw 11 Kaw 11 Kell 11 Lara 11 Lop 11 Lop 11 Mcl Mel 11 Mel 11 Nak 11 Nak	wafuchi, Emily wafu, Ann sane, Jaysun ra, Rene pez Gomez, Valentin cdinirmy, Tawny elgoza, Angelica endoza, Misael akagani, Ambar zuyen, Jay	1679262 1239034 1030363 2229878 2083849 1810444 1030826 10555577 2387469 2333446 1062155	Transfer Center Specialist Executive Secretary P/T Library Technician Custodian P/T Custodian Auxiliary Services Specialist High School & Community Outreach Specialist Gardener/Utility Worker facilities Coordinator P/T Admission & Records Specialist 1	scc scc scc scc scc scc scc scc scc scc	04/16/2023 03/24/2024 10/13/2024 05/27/2024 02/21/2024 12/10/2023 06/17/2024 05/28/2024 07/07/2024	- 23,528 	Dominice/2246953 Eff 1/6/2025 Hired C124 00935 Gn/bar Nakagami#2333446 Eff:7/8/24 Hired C124 00933 Godinez, Ismael #2533936 Eff:8/12/24 He sin out working GY. Hired C124 00855 Reyes, Sergio#2670695 Eff:8/12/24 Hired C124 00825 Marks Bui#273207 Eff:6/26/24 Hired C124 00825 Marks Bui#273207 Eff:6/26/24 Hired C124 00925 Change Fund 11 funds remain available. Hired C124 00985 Sanchez Nunez, Hugo #2315372 Eff:3/3/24	11-0000-631000-29305-2130 11-0000-6570000-27105-2130 11-0000-652000-25430-2310 11-0000-653000-27200-2130 11-0000-656000-27120-2130-91% 11-0000-659000-24129-2130-91% 11-2250-643000-29335-2130-91% 11-2250-643000-29335-2130-91% 11-0000-659000-27130-2130 11-0000-683000-27105-2130	73,441	1,005,837
	11 Kari 11 Kaw 11 Kaw 11 Kell 11 Lara 11 Lop 11 Lop 11 Mcl Mel 11 Mel 11 Nak 11 Nak	waluchi, Emily Ily, Ann sane, Jaysun ra, Rene pez Gomez, Valentin colinimy, Tawny elgoza, Angelica endoza, Misael akagami, Ambar	1679262 1239034 1030363 2229878 2083849 1810444 1030826 1055577 2387469 2333446	Transfer Center Specialist Executive Secretary P/T Library Technician Custodian P/T Custodian Auxiliary Services Specialist High School & Community Outreach Specialist Girdener//Utility Worker facilities Coordinator	scc scc scc scc scc scc scc scc scc scc	04/16/2023 03/24/2024 10/13/2024 05/27/2024 02/21/2024 12/10/2023 06/17/2024 05/28/2024 07/07/2024	- 23,528 - 23,528  - - - - - - - - - - - - - - - - -	Dominice2246695 Eff 1/6/2025 Hired C124-0035 Ambar Nakagamii#233346 Eff:7/8/24 Hired C124-0033 Godines, Ismael #2533936 Eff:8/12/24 He sin otworking GY. Hired C124-00359 Reyes, Sergio#2670695 Eff:8/12/24 Hired C124-00359 Reyes, Sergio#2670695 Eff:8/12/24 Hired C124-00359 Reyes, Sergio#2670695 Eff:8/12/24 Hired C124-00359 Reyes, Sergio#2670695 Hired C124-00359 Reyes, Sergio#2670695 Hired C124-00359 Reyes, Sergio#2670695 Hired C124-00395 Sanchez Nunez, Hugo #2315172 Eff:R/3/2/A Hired C124-00394 Karimpour, Jennifer#1579262 Eff:11/1/2024	11-0000-631000-29305-2130 11-0000-679000-27105-2130 11-0000-652000-25430-2310 11-0000-653000-27200-2130 11-0000-650000-24129-2130-9% 11-0000-669000-24129-2130-91% 11-2250-643000-29335-2130-91% 11-2250-643000-29335-2130-91% 11-0000-655000-27300-2130	73,441	1,005,837
	11 Kari 11 Kaw 11 Kaw 11 Kell 11 Lara 11 Lop 11 Lop 11 Mcl Mel 11 Mel 11 Nak 11 Nak	wafuchi, Emily wafu, Ann sane, Jaysun ra, Rene pez Gomez, Valentin cdinirmy, Tawny elgoza, Angelica endoza, Misael akagani, Ambar zuyen, Jay	1679262 1239034 1030363 2229878 2083849 1810444 1030826 10555577 2387469 2333446 1062155	Transfer Center Specialist Executive Secretary P/T Library Technician Custodian P/T Custodian Auxiliary Services Specialist High School & Community Outreach Specialist Gardener/Utility Worker facilities Coordinator P/T Admission & Records Specialist 1	scc scc scc scc scc scc scc scc scc scc	04/16/2023 03/24/2024 10/13/2024 05/27/2024 02/21/2024 12/10/2023 06/17/2024 05/28/2024 07/07/2024	- 23,528 	Dominice/2246953 Eff 1/6/2025 Hired C124 00935 Gn/bar Nakagami#2333446 Eff:7/8/24 Hired C124 00933 Godinez, Ismael #2533936 Eff:8/12/24 He sin out working GY. Hired C124 00855 Reyes, Sergio#2670695 Eff:8/12/24 Hired C124 00825 Marks Bui#273207 Eff:6/26/24 Hired C124 00825 Marks Bui#273207 Eff:6/26/24 Hired C124 00925 Change Fund 11 funds remain available. Hired C124 00985 Sanchez Nunez, Hugo #2315372 Eff:3/3/24	11-0000-631000-29305-2130 11-0000-6570000-27105-2130 11-0000-652000-25430-2310 11-0000-653000-27200-2130 11-0000-656000-27120-2130-91% 11-0000-659000-24129-2130-91% 11-2250-643000-29335-2130-91% 11-2250-643000-29335-2130-91% 11-0000-659000-27130-2130 11-0000-683000-27105-2130	73,441	1,005,837
	11 Kar 11 Kar 11 Kar 11 Kar 11 Lass 11 Lass 11 Lass 11 Lop 11 Mol 11 Mol 11 Me 11 Nak 11 Nak 11 Nak 11 Ore	wałuchi, Emiły Jły, Ann ra, Rene pez Gomez, Valentin cMinimy, Tawny elgoza, Angelica endoza, Misael kagami, Ambar zywen, Jay rellana, Yvette	1679262 1239034 1030363 2229878 2083849 1810444 1030826 10555577 2387469 2333446 1062155 1111601	Transfer Center Specialist Executive Secretary P/T Ubrary Technician Oustodian P/T Custodian Auxiliary Services Specialist High School & Community Outreach Specialist Gardener/Utility Worker facilities Coordinator P/T Admission & Records Specialist 1 Career Guidance Coordinator	scc scc scc scc scc scc scc scc scc scc	04/16/2023 03/24/2024 10/13/2024 02/21/2024 12/10/2023 06/17/2024 05/28/2024 05/28/2024 05/28/2024	- 23,528 	Dominet/2246953 Eff 1/6/2025 Hirred C124 00735 Ambar Nakagami#2333446 Eff:7/8/24 Hirred C124 00733 Godines, Ismael #3533936 Eff.8/12/24 He si not working GY. Hirred C124 00255 Payes, Sergio#2570095 Eff.8/12/24 Hirred C124 00255 Mayes, Sergio#2570095 Eff.8/212/24 Hirred C124 00252 Mark Bui#2792307 Eff.6/26/24 Hirred C124 00855 Sanches Nunez, Hugo #2315372 Eff.8/3/24 Hirred C124 00855 Merino Gonzalez, Hirred C124 00859 Merino Gonzalez,	11-0000-631000-29305-2130 11-0000-679000-27105-2130 11-0000-653000-27400-2310 11-0000-653000-27200-2310 11-0000-653000-27200-2310 11-0000-696000-24129-2130-941 11-0000-696000-24129-2130-9115 11-2250-643000-29335-2130-915 11-0000-65000-27100-2130 11-0000-66000-27100-2130 11-0000-66000-29110-2310 11-0000-63000-2910-2310 11-0000-63000-29100-2310 11-0000-63000-2910-2310 11-0000-2000-2000-2000-2000-2000-20000-2000-2000-2	73,441	1,005,837
	11 Kar 11 Kar 11 Kar 11 Kar 11 Lass 11 Lass 11 Lass 11 Lop 11 Mol 11 Mol 11 Me 11 Nak 11 Nak 11 Nak 11 Ore	wafuchi, Emily wafu, Ann sane, Jaysun ra, Rene pez Gomez, Valentin cdinirmy, Tawny elgoza, Angelica endoza, Misael akagani, Ambar zuyen, Jay	1679262 1239034 1030363 2229878 2083849 1810444 1030826 10555577 2387469 2333446 1062155	Transfer Center Specialist Executive Secretary P/T Library Technician Custodian P/T Custodian Auxiliary Services Specialist High School & Community Outreach Specialist Gardener/Utility Worker facilities Coordinator P/T Admission & Records Specialist 1	scc scc scc scc scc scc scc scc scc scc	04/16/2023 03/24/2024 10/13/2024 05/27/2024 02/21/2024 12/10/2023 06/17/2024 05/28/2024 07/07/2024	- 23,528 	Dominice2246693 Eff 1/6/2025 Hired C124-0035 Ambar Nakagamii/233346 Eff:7/8/24 Hired C124-0035 Godines, Ismael #5339396 Eff:8/12/24 He sin otworking GY. Hired C124-00359 Reyes, Sergiol/2670695 Eff:8/12/24 Hired C124-00359 Meyes, Sergiol/2670695 Eff:8/12/24 Hired C124-00359 Meyes, Sorgiol/2670695 Eff:8/12/24 Hired C124-00359 Meyes, Sorgiol/2015 changed ue to acx/dept change. Fund 11 funds remain noviable. Sancher Nunez, Hugo #351572 Eff:3/21/4 Hired C124-00859 Karimopur, lennifer#1679262 Eff:11/1/2024 Hired C124-00859 Merino Gonzalez, Hired C124-00859	11-0000-631000-29305-2130 11-0000-6570000-27105-2130 11-0000-652000-25430-2310 11-0000-653000-27200-2130 11-0000-656000-27120-2130-91% 11-0000-659000-24129-2130-91% 11-2250-643000-29335-2130-91% 11-2250-643000-29335-2130-91% 11-0000-659000-27130-2130 11-0000-683000-27105-2130	73,441	1,005,837
	11 Kari 11 Kavi 11 Kavi 11 Kavi 11 Lara 11 Lop 11 Lop 11 Mcl Mel 11 Mel 11 Mel 11 Ngi 11 Ngi 11 Org 11 Ran	wałuchi, Emiły Jły, Ann sane, Jaysun ra, Rene pez Gomez, Valentin cdkinimy, Tawny elgoza, Angelica endoza, Misael kagami, Ambar ujeren, Jay reilana, Tvette enlana, Tvette	1679262 1239034 1030363 2229878 2083849 1810444 1030826 10555577 2387469 2333446 1062155 1111601 2443392	Transfer Center Specialist Executive Secretary P/T Ubrary Technician Custodian P/T Custodian Auxiliary Services Specialist High School & Community Outreach Specialist Gardener/Utility Worker facilities Coordinator P/T Admission & Records Specialist 1 Career Guidance Coordinator P/T Custodian	scc scc scc scc scc scc scc scc scc scc	04/16/2023 03/24/2024 10/13/2024 05/27/2024 02/21/2024 12/10/2023 06/17/2024 05/28/2024 07/07/2024 07/07/2024 08/09/2024	- 23,528 	Dominet/2246953 Eff 1/6/2025 Hirred C124 00735 Ambar Nakagami#2333446 Eff:7/8/24 Hirred C124 00733 Godines, Ismael #2533936 Eff.8/12/24 He si not working GY. Hirred C124 00255 Meyes, Sergio#2570095 Eff.8/12/24 Hirred C124 00255 Meyes, Sergio#2570095 Eff.8/212/24 Hirred C124 00255 Manker Sumar #2216137 Eff.3/3/2025. POSID changed due to acxt/ept Anage. Fund 11 funds remain available. Hirred C124 00855 Sincher Nunez, Hugo #2815372 Eff.3/23/24 Hirred C124 00855 Merino Gonzalez, Jaimet2595109 Eff.8/12/24 Hirred C124 00855 Merino Gonzalez, Jaimet2595109 Eff.8/12/24	11-0000-631000-29305-2130 11-0000-679000-27105-2130 11-0000-653000-27400-2310 11-0000-653000-27200-2310 11-0000-696000-24129-2130-9% 11-0000-696000-24129-2130-91% 11-2250-643000-29335-2130-91% 11-2250-643000-29335-2130-91% 11-0000-65000-27100-2130 11-0000-65000-27100-2130 11-0000-65000-29310-2130 11-0000-653000-29310-2130 11-0000-653000-29310-2130	73,441	1,005,83
	11 Kari 11 Kavi 11 Kavi 11 Kavi 11 Lara 11 Lop 11 Lop 11 Mcl Mel 11 Mel 11 Mel 11 Ngi 11 Ngi 11 Org 11 Ran	wałuchi, Emiły Jły, Ann ra, Rene pez Gomez, Valentin cMinimy, Tawny elgoza, Angelica endoza, Misael kagami, Ambar zywen, Jay rellana, Yvette	1679262 1239034 1030363 2229878 2083849 1810444 1030826 10555577 2387469 2333446 1062155 1111601	Transfer Center Specialist Executive Secretary P/T Ubrary Technician Oustodian P/T Custodian Auxiliary Services Specialist High School & Community Outreach Specialist Gardener/Utility Worker facilities Coordinator P/T Admission & Records Specialist 1 Career Guidance Coordinator	scc scc scc scc scc scc scc scc scc scc	04/16/2023 03/24/2024 10/13/2024 02/21/2024 12/10/2023 06/17/2024 05/28/2024 05/28/2024 05/28/2024	- 23,528 	Dominice2246693 Eff 1/6/2025 Hired C124-0035 Ambar Nakagamii/233346 Eff:7/8/24 Hired C124-0035 Godines, Ismael #5339396 Eff:8/12/24 He sin otworking GY. Hired C124-00359 Reyes, Sergiol/2670695 Eff:8/12/24 Hired C124-00359 Meyes, Sergiol/2670695 Eff:8/12/24 Hired C124-00359 Meyes, Sorgiol/2670695 Eff:8/12/24 Hired C124-00359 Meyes, Sorgiol/2015 changed ue to acx/dept change. Fund 11 funds remain noviable. Sancher Nunez, Hugo #351572 Eff:3/21/4 Hired C124-00859 Karimopur, lennifer#1679262 Eff:11/1/2024 Hired C124-00859 Merino Gonzalez, Hired C124-00859	11-0000-631000-29305-2130 11-0000-679000-27105-2130 11-0000-653000-27400-2310 11-0000-653000-27200-2310 11-0000-653000-27200-2310 11-0000-696000-24129-2130-941 11-0000-696000-24129-2130-9115 11-2250-643000-29335-2130-915 11-0000-65000-27100-2130 11-0000-66000-27100-2130 11-0000-66000-29110-2310 11-0000-63000-2910-2310 11-0000-63000-29100-2310 11-0000-63000-2910-2310 11-0000-2000-2000-2000-2000-2000-20000-2000-2000-2	73,441	1,005,83
	11 Kar 11 Kar 11 Kaw 11 Lara 11 Lara 11 Lop 11 Mel 11 Mel 11 Me 11 Nak 11 Nak 11 Nak 11 Ore 11 Ran 11 Tole	wałuchi, Emily lły, Ann sane, Jaysun ra, Rene pez Gomez, Valentin cMinimy, Tawny elgoza, Angelica endoza, Misael akagami, Ambar guyen, Jay tellana, Yvette imirez, Margarito pientino, Afredo	1679262 1239034 1030363 2229878 2083849 1810444 1030826 1055577 2387469 2333446 1062155 1111601 2443392 2599392	Transfer Center Specialist Executive Secretary P/T Library Technician Custodian P/T Custodian Auxiliary Services Specialist High School & Community Outreach Specialist Gardener/Utility Worker facilities Coordinator P/T Admace Coordinator P/T Custodian P/T Gardener/Utility Worker	scc scc scc scc scc scc scc scc scc scc	04/16/2023 03/24/2024 10/13/2024 05/27/2024 02/21/2024 12/10/2023 06/17/2024 05/28/2024 07/07/2024 05/28/2024 02/21/2024	23,528 - - - - - - - - - - - - - - - - - - -	Dominice2246695 Eff 1/6/2025 Hired C124-0035 Ambar Nakagamiir233346 Eff:7/8/24 Hired C124-0035 Godines, Ismael #2533936 Eff.2/24 He sin otworking GY. Hired C124-0035 Reyes, Sergiot2670695 Eff.8/212/24 Hired C124-0035 News, Sergiot2670695 Eff.8/212/24 Hired C12500385 Sanches Nones, Hugo #231637 Eff.3/2/3/24 Hired C124-00395 Sanches Nones, Hugo #231572 Eff.3/2/3/2 Hired C124-00395 Karimpour, Jennifer#157926 Eff.11/1/2024 Hired C124-00395 Eff.11/1/2024	11-0000-631000-29305-2130 11-0000-679000-27105-2130 11-0000-652000-25430-2310 11-0000-653000-27200-2130 11-0000-650000-27200-2310 11-0000-669000-24129-2130-91% 11-0250-643000-29335-2130-91% 11-2250-643000-29335-2130-91% 11-0000-655000-27300-2130 11-0000-655000-27300-2130 11-0000-655000-27300-2130 11-0000-655000-27300-2130	73,441 24,540  128,737  32,230 100,934 	1,005,83
	11 Kar 11 Kar 11 Kav 11 Kav 11 Lass 11 Mcl 11 Mcl 11 Ngl 11 Ore 11 Ran 11 Toll 11	wałuchi, Emiły Wałuchi, Emiły Uły, Ann sane, Jaysun ra, Rene pez Gomez, Valentin CMinimy, Tawny elgoza, Angelica endoza, Misael kagami, Anbar zynen, Jay reilana, Yvette imirez, Margarito ientino, Alfredo ientino, Alfredo	1679262 1239034 1030363 2229878 2083849 1810444 1030826 10555577 2387469 2333446 1062155 1111601 2443392 2599392 1030467	Transfer Center Specialist Executive Secretary P/T Ubrary Technician Custodian P/T Custodian Auxiliary Services Specialist High School & Community Outreach Specialist Gardener/Utility Worker facilities Coordinator P/T Admission & Records Specialist 1 Career Guidance Coordinator P/T Admission & Records Specialist 1 Career Guidance Coordinator P/T Custodian P/T Custodian P/T Custodian	SCC SCC SCC SCC SCC SCC SCC SCC SCC SCC	04/16/2023 03/24/2024 10/13/2024 05/27/2024 02/21/2024 06/17/2024 06/17/2024 05/28/2024 07/07/2024 08/09/2024 02/21/2024	23,528 	Dominet/2246953 Eff 1/6/2025 Hirred C124 00735 Ambar Nakagami#2333446 Eff:7/8/24 Hirred C124 00733 Godines, Ismael #2533936 Eff.8/12/24 He si not working GY. Hirred C124 00255 Meyes, Sergio#2570095 Eff.8/12/24 Hirred C124 00255 Meyes, Sergio#2570095 Eff.8/212/24 Hirred C124 00255 Manker Sumar #2216137 Eff.3/3/2025. POSID changed due to acxt/ept Anage. Fund 11 funds remain available. Hirred C124 00855 Sincher Nunez, Hugo #2815372 Eff.3/23/24 Hirred C124 00855 Merino Gonzalez, Jaimet2595109 Eff.8/12/24 Hirred C124 00855 Merino Gonzalez, Jaimet2595109 Eff.8/12/24	11-0000-631000-29305-2130 11-0000-679000-27105-2130 11-0000-653000-27400-2310 11-0000-653000-27200-2310 11-0000-653000-27200-2310 11-0000-696000-24129-2130-9% 11-0000-696000-24129-2130-91% 12-2250-643000-29335-2130-91% 12-2250-643000-29335-2130-91% 11-0000-655000-27100-2130 11-0000-655000-27100-2130 11-0000-655000-27100-2130 11-0000-655000-27100-2130 11-0000-655000-27200-2310 11-0000-655000-27200-2310	73,441 	1,005,83
9%-fd 12	11 Kar 11 Kar 11 Kav 11 Kav 11 Lass 11 Mcl 11 Mcl 11 Ngl 11 Ore 11 Ran 11 Toll 11	wałuchi, Emily lły, Ann sane, Jaysun ra, Rene pez Gomez, Valentin cMinimy, Tawny elgoza, Angelica endoza, Misael akagami, Ambar guyen, Jay tellana, Yvette imirez, Margarito pientino, Afredo	1679262 1239034 1030363 2229878 2083849 1810444 1030826 1055577 2387469 2333446 1062155 1111601 2443392 2599392	Transfer Center Specialist Executive Secretary P/T Library Technician Custodian P/T Custodian Auxiliary Services Specialist High School & Community Outreach Specialist Gardener/Utility Worker facilities Coordinator P/T Admace Coordinator P/T Custodian P/T Gardener/Utility Worker	scc scc scc scc scc scc scc scc scc scc	04/16/2023 03/24/2024 10/13/2024 05/27/2024 02/21/2024 12/10/2023 06/17/2024 05/28/2024 07/07/2024 05/28/2024 02/21/2024	23,528 - - - - - - - - - - - - - - - - - - -	Dominice2246695 Eff 1/6/2025 Hired C124-0035 Ambar Nakagamiir233346 Eff:7/8/24 Hired C124-0035 Godines, Ismael #2533936 Eff.2/24 He sin otworking GY. Hired C124-0035 Reyes, Sergiot2670695 Eff.8/212/24 Hired C124-0035 News, Sergiot2670695 Eff.8/212/24 Hired C12500385 Sanches Nones, Hugo #231637 Eff.3/2/3/24 Hired C124-00395 Sanches Nones, Hugo #231572 Eff.3/2/3/2 Hired C124-00395 Karimpour, Jennifer#157926 Eff.11/1/2024 Hired C124-00395 Eff.11/1/2024	11-0000-631000-29305-2130 11-0000-679000-27105-2130 11-0000-652000-25430-2310 11-0000-653000-27200-2130 11-0000-653000-27200-2310 11-0000-669000-24129-2130-91% 11-0250-643000-29335-2130-91% 11-2250-643000-29335-2130-91% 11-0000-655000-27300-2130 11-0000-655000-27300-2130 11-0000-655000-27300-2130 11-0000-655000-27300-2130 11-0000-655000-27300-2130 11-0000-655000-27300-2130	73,441 24,540  128,737  32,230 100,934 	1.005,83
9%-fd 12 90%-fd 11	11 Kar 11 Kar 11 Kav 11 Kav 11 Lass 11 Mcl 11 Mcl 11 Ngl 11 Ore 11 Ran 11 Toll 11	wałuchi, Emiły Wałuchi, Emiły Uły, Ann sane, Jaysun ra, Rene pez Gomez, Valentin CMinimy, Tawny elgoza, Angelica endoza, Misael kagami, Anbar zynen, Jay reilana, Yvette imirez, Margarito ientino, Alfredo ientino, Alfredo	1679262 1239034 1030363 2229878 2083849 1810444 1030826 10555577 2387469 2333446 1062155 1111601 2443932 2599392 1030467 1030029	Transfer Center Specialist Executive Secretary P/T Ubrary Technician Custodian P/T Custodian Auxiliary Services Specialist High School & Community Outreach Specialist Gardener/Utility Worker facilities Coordinator P/T Admission & Records Specialist 1 Career Guidance Coordinator P/T Admission & Records Specialist 1 Career Guidance Coordinator P/T Custodian P/T Custodian P/T Custodian	SCC SCC SCC SCC SCC SCC SCC SCC SCC SCC	04/16/2023 03/24/2024 10/13/2024 05/27/2024 02/21/2024 12/10/2023 06/17/2024 05/28/2024 05/28/2024 02/21/2024 02/21/2024 06/09/2024	23,528 	Dominice/2246953 Eff 1/6/2025 Hirred C124 00735 Ambar Nakagami#2333446 Eff:7/8/24 Hirred C124 00733 Godines, Ismael #2533936 Eff.8/12/24 He si not working GY. Hirred C124 00355 Reyes, Sergio#2570095 Eff.8/12/24 Hirred C124 00355 Reyes, Sergio#2570095 Eff.8/12/24 Hirred C124 00355 Montes Nunez, Hugo #2216137 Eff.3/3/2025. POSID changed due to acx/dept Anage. Fund 11 funds remain available. Hirred C124 00855 Sinches Nunez, Hugo #2816372 Eff.8/73/24 Hirred C124 00855 Merino Gonzalez, Jaimet 2596109 Eff.8/12/24 Hirred C124 00855 Merino Gonzalez, Jaimet 2596109 Eff.8/12/24 Hirred C124 00855 Merino Gonzalez, Jaimet 2596109 Eff.8/12/24	11-0000-631000-29305-2130 11-0000-679000-27105-2130 11-0000-652000-25430-2310 11-0000-653000-27200-2130 11-0000-653000-27200-2310 11-0000-690000-24129-2130-9% 11-0000-690000-24129-2130-91% 12-2250-643000-29335-2130-91% 12-2250-643000-29335-2130-91% 11-0000-655000-27100-2130 11-0000-655000-27100-2130 11-0000-655000-27100-2130 11-0000-655000-27100-2130 11-0000-655000-27100-2130 11-0000-655000-27100-2130 11-0000-655000-27100-2130 11-0000-655000-27100-2130 11-0000-655000-27100-2130 11-0000-655000-27100-2130 11-0000-655000-27100-2130 11-0000-65000-27100-2130 11-0000-25000-27100-2130 11-0000-65000-2710-2130 11-0000-65	73,441 	1,005,83
9%-fd 12 90%-fd 11	11 Kari 11 Kari 11 Kari 11 Kari 11 Lari 11 Mel 11 Naki 11 Ngu 11 Ore 11 Tori 11 Tor	wałuchi, Emiły Wałuchi, Emiły Uły, Ann sane, Jaysun ra, Rene pez Gomez, Valentin CMinimy, Tawny elgoza, Angelica endoza, Misael kagami, Anbar zynen, Jay reilana, Yvette imirez, Margarito ientino, Alfredo ientino, Alfredo	1679262 1239034 1030363 2229878 2083849 1810444 1030826 10555577 2387469 2333446 1062155 1111601 2443932 2599392 1030467 1030029	Transfer Center Specialist Executive Secretary P/T Ubrary Technician Custodian P/T Custodian Auxiliary Services Specialist High School & Community Outreach Specialist Gardener/Utility Worker facilities Coordinator P/T Admission & Records Specialist 1 Career Guidance Coordinator P/T Admission & Records Specialist 1 Career Guidance Coordinator P/T Custodian P/T Custodian P/T Custodian	SCC SCC SCC SCC SCC SCC SCC SCC SCC SCC	04/16/2023 03/24/2024 10/13/2024 05/27/2024 02/21/2024 12/10/2023 06/17/2024 05/28/2024 05/28/2024 02/21/2024 02/21/2024 06/09/2024	23,528 	Dominice/2246953 Eff 1/6/2025 Hirred C124 00735 Ambar Nakagami#2333446 Eff:7/8/24 Hirred C124 00733 Godines, Ismael #2533936 Eff.8/12/24 He si not working GY. Hirred C124 00355 Reyes, Sergio#2570095 Eff.8/12/24 Hirred C124 00355 Reyes, Sergio#2570095 Eff.8/12/24 Hirred C124 00355 Montes Nunez, Hugo #2216137 Eff.3/3/2025. POSID changed due to acx/dept Anage. Fund 11 funds remain available. Hirred C124 00855 Sinches Nunez, Hugo #2816372 Eff.8/73/24 Hirred C124 00855 Merino Gonzalez, Jaimet 2596109 Eff.8/12/24 Hirred C124 00855 Merino Gonzalez, Jaimet 2596109 Eff.8/12/24 Hirred C124 00855 Merino Gonzalez, Jaimet 2596109 Eff.8/12/24	11-0000-631000-29305-2130 11-0000-679000-27105-2130 11-0000-652000-25430-2310 11-0000-653000-27200-2130 11-0000-653000-27200-2310 11-0000-690000-24129-2130-9% 11-0000-690000-24129-2130-91% 12-2250-643000-29335-2130-91% 12-2250-643000-29335-2130-91% 11-0000-655000-27100-2130 11-0000-655000-27100-2130 11-0000-655000-27100-2130 11-0000-655000-27100-2130 11-0000-655000-27100-2130 11-0000-655000-27100-2130 11-0000-655000-27100-2130 11-0000-655000-27100-2130 11-0000-655000-27100-2130 11-0000-655000-27100-2130 11-0000-655000-27100-2130 11-0000-65000-27100-2130 11-0000-25000-27100-2130 11-0000-65000-2710-2130 11-0000-65	73,441 	1,005,83
9%-fd 12 90%-fd 11	11 Kari 11 Kari 11 Kavi 11 Kavi 11 Kavi 11 Lari 11 Met 11 Ngu 11 Ori 11 Tori 11 Tor	wałuchi, Emily wałuchi, Emily Iły, Ann sane, Jaysun ra, Rene per Gomez, Valentin cMinimy, Tawny elgoza, Angelica endoza, Misael akagami, Ambar guyen, Jay rellana, Yvette minrez, Margarito imrez, Ma	1679262 1239034 1030363 2229878 2083849 1810444 1030826 1055577 2387469 233446 1062155 1111601 243332 2599392 1030467 1030467	Transfer Center Specialist Executive Secretary P/T Library Technician Custodian P/T Custodian Auxiliary Services Specialist High School & Community Outreach Specialist Gardener/Utility Worker facilities Coordinator P/T Admission & Records Specialist I Career Guidance Coordinator P/T Gardener/Utility Worker Lead Custodian P/T Gardener/Utility Worker Lead Custodian Secient Specialist III Senior Accountant	SCC SCC SCC SCC SCC SCC SCC SCC SCC SCC	04/16/2023 03/24/2024 10/13/2024 05/27/2024 02/21/2024 06/17/2024 05/28/2024 07/07/2024 07/07/2024 07/07/2024 07/07/2024 02/21/2024 06/15/2024	23,528 - - - - - - - - - - - - - - - - - - -	Dominice2246693 Eff 1/6/2025 Hired C124-00735 Ambar Nakagamii/2333446 Eff:7/8/24 Hired C124-00735 Godines, Ismael #25339395 Eff.8/12/24 He sin ot working GY. Hired C124-00255 Meres, Sergiol/2670695 Eff.8/12/24 Hired C124-00255 Meriage Calitot, Jesus #2216137 Eff.3/24/24 Hired C124-00255 Calitot, Jesus #2216137 Eff.3/24/24 Hired C124-00355 Sinches Nunez, Hugo #2316372 Eff.3/24/24 Hired C124-00355 Mering Gorzalez, Jennier 20536 Dischor, Senther Nunez, Hugo Hired C124-00355 Mering Gorzalez, Hired C124-00375 Calitot, Jesus Hired C124-00375 C	11-0000-631000-29305-2130 11-0000-679000-27105-2130 11-0000-652000-25430-2310 11-0000-653000-27200-2130 11-0000-653000-27200-2310 11-0000-669000-24129-2130-91% 11-0250-643000-29335-2130-91% 11-2250-643000-29335-2130-91% 11-0000-655000-27300-2130 11-0000-655000-27300-2130 11-0000-655000-27300-2130 11-0000-655000-27300-2130 11-0000-655000-27300-2130 11-0000-655000-27300-2130 11-0000-655000-27300-2130 11-0000-655000-27300-2130 11-0000-655000-27300-2130 11-0000-655000-27300-2130 11-0000-655000-27300-2130 11-0000-655000-27300-2130 11-0000-655000-27300-2130 11-0000-655000-27300-2130 11-0000-655000-27300-2130 11-0000-655000-27300-2130 11-0000-651000-2100-2130 11-0000-4120-2130-90%	73,441  24,540         	1,005,83
9%-fd 12 90%-fd 11	11 Kari 11 Kari 11 Kavi 11 Kavi 11 Kavi 11 Lari 11 Met 11 Ngu 11 Ori 11 Tori 11 Tor	wałuchi, Emily Jły, Ann sane, Jaysun ra, Rene eco Gomez, Valentin cMinimy, Tawny elgoza, Angelica endoza, Misael kagami, Anbar zujeno, Jay rellana, Yvette imirez, Margarito Jentino, Alfredo ientino, Alfredo res Gomez, Oscar an, Kieu-Loan T.	1679262 1239034 1030363 2229878 2083849 1810444 1030826 10555577 2387469 2333446 1062155 1111601 2443932 2599392 1030467 1030029	Transfer Center Specialist Executive Secretary P/T Library Technician Custodian P/T Custodian Auxiliary Services Specialist High School & Community Outreach Specialist Gardener/Utility Worker Facilities Coordinator P/T damission & Records Specialist 1 Cereer Guidance Coordinator P/T Castodian P/T Gardener/Utility Worker Lead Custodian Admission Records Specialist III	SCC SCC SCC SCC SCC SCC SCC SCC SCC SCC	04/16/2023 03/24/2024 10/13/2024 05/27/2024 02/21/2024 12/10/2023 06/17/2024 05/28/2024 05/28/2024 02/21/2024 02/21/2024 06/09/2024	23,528 23,528 23,528 23,528 23,555 63,427 223,655 63,427 51,084 64,745 50,515	Dominice/2246953 Eff 1/6/2025 Hirred C124 00735 Ambar Nakagami#2333446 Eff:7/8/24 Hirred C124 00733 Godines, Ismael #2533936 Eff.8/12/24 He si not working GY. Hirred C124 00355 Reyes, Sergio#2570095 Eff.8/12/24 Hirred C124 00355 Reyes, Sergio#2570095 Eff.8/12/24 Hirred C124 00355 Montes Nunez, Hugo #2216137 Eff.3/3/2025. POSID changed due to acx/dept Anage. Fund 11 funds remain available. Hirred C124 00855 Sinches Nunez, Hugo #2816372 Eff.8/73/24 Hirred C124 00855 Merino Gonzalez, Jaimet 2596109 Eff.8/12/24 Hirred C124 00855 Merino Gonzalez, Jaimet 2596109 Eff.8/12/24 Hirred C124 00855 Merino Gonzalez, Jaimet 2596109 Eff.8/12/24	11-0000-631000-29305-2130 11-0000-679000-27105-2130 11-0000-652000-25430-2310 11-0000-653000-27200-2130 11-0000-653000-27200-2310 11-0000-690000-24129-2130-9% 11-0000-690000-24129-2130-91% 12-2250-643000-29335-2130-91% 12-2250-643000-29335-2130-91% 11-0000-655000-27100-2130 11-0000-655000-27100-2130 11-0000-655000-27100-2130 11-0000-655000-27100-2130 11-0000-655000-27100-2130 11-0000-655000-27100-2130 11-0000-655000-27100-2130 11-0000-655000-27100-2130 11-0000-655000-27100-2130 11-0000-655000-27100-2130 11-0000-655000-27100-2130 11-0000-65000-27100-2130 11-0000-25000-27100-2130 11-0000-65000-2710-2130 11-0000-65	73,441  24,540       	
	11 Kari 11 Kari 11 Kavi 11 Kavi 11 Kavi 11 Lari 11 Met 11 Ngu 11 Ori 11 Tori 11 Tor	wałuchi, Emily wałuchi, Emily Iły, Ann sane, Jaysun ra, Rene per Gomez, Valentin cMinimy, Tawny elgoza, Angelica endoza, Misael akagami, Ambar guyen, Jay rellana, Yvette minrez, Margarito imrez, Ma	1679262 1239034 1030363 2229878 2083849 1810444 1030826 1055577 2387469 233446 1062155 1111601 243332 2599392 1030467 1030467	Transfer Center Specialist Executive Secretary P/T Library Technician Custodian P/T Custodian Auxiliary Services Specialist High School & Community Outreach Specialist Gardener/Utility Worker facilities Coordinator P/T Admission & Records Specialist I Career Guidance Coordinator P/T Gardener/Utility Worker Lead Custodian P/T Gardener/Utility Worker Lead Custodian Secient Specialist III Senior Accountant	SCC SCC SCC SCC SCC SCC SCC SCC SCC SCC	04/16/2023 03/24/2024 10/13/2024 05/27/2024 02/21/2024 06/17/2024 05/28/2024 07/07/2024 07/07/2024 07/07/2024 07/07/2024 02/21/2024 06/15/2024	23,528 - - - - - - - - - - - - - - - - - - -	Dominice2246693 Eff 1/6/2025 Hired C124-00735 Ambar Nakagamii/2333446 Eff:7/8/24 Hired C124-00735 Godines, Ismael #25339395 Eff.8/12/24 He sin ot working GY. Hired C124-00255 Meres, Sergiol/2670695 Eff.8/12/24 Hired C124-00255 Meriage Calitot, Jesus #2216137 Eff.3/24/24 Hired C124-00255 Calitot, Jesus #2216137 Eff.3/24/24 Hired C124-00355 Sinches Nunez, Hugo #2316372 Eff.3/24/24 Hired C124-00355 Mering Gorzalez, Jennier 20536 Dischor, Senther Nunez, Hugo Hired C124-00355 Mering Gorzalez, Hired C124-00375 Calitot, Jesus Hired C124-00375 C	11-0000-631000-29305-2130 11-0000-679000-27105-2130 11-0000-652000-25430-2310 11-0000-653000-27200-2130 11-0000-653000-27200-2310 11-0000-669000-24129-2130-91% 11-0250-643000-29335-2130-91% 11-2250-643000-29335-2130-91% 11-0000-655000-27300-2130 11-0000-655000-27300-2130 11-0000-655000-27300-2130 11-0000-655000-27300-2130 11-0000-655000-27300-2130 11-0000-655000-27300-2130 11-0000-655000-27300-2130 11-0000-655000-27300-2130 11-0000-655000-27300-2130 11-0000-655000-27300-2130 11-0000-655000-27300-2130 11-0000-655000-27300-2130 11-0000-655000-27300-2130 11-0000-655000-27300-2130 11-0000-655000-27300-2130 11-0000-651000-2100-2130 11-0000-4126-2130-90%	73,441  24,540         	1,005,837

#### Rancho Santiago Community College FD 11/13 Combined -- Unrestricted General Fund Cash Flow Summary FY 2024-25, 2023-24, 2022-23 YTD Actuals- February 28, 2025

July Actual         August Actual         September October         October Actual         November Actual         January Actual         March Actual         April Actual         May Actual         April Actual         May Actual         April Actual         May Actual         April Actual         April A								FY 2024/2025						
Total Revenues         19.472.410         7.947,480         12.511,262         8.911.884         24.669,507         35,190.815         15.012.323         221,854         0         0         0         0         12.833           Total Expenditures         15.314.386         20.000,121         21.667,834         22.445.692         25.768.714         21.725.200         20.985.220         20.168.320         0         0         0         0         0         167.98           Change In Fund Balance         4.158.023         (12.052,641)         (9.156,671)         (13.533,798)         (10.99.207)         13.465.615         (5.882,898)         (19.946,466)         0								January						
Total Expenditures         15,314,386         20,000,121         21,667,834         22,445,692         25,768,714         21,725,200         20,895,220         20,168,320         0         0         0         16,769           Change in Fund Balance         4,158,023         (12,052,641)         (9,156,671)         (13,533,799)         (1,099,207)         13,465,615         (5,882,898)         (19,946,466)         0         0         0         0         (44,04)           Ending Fund Balance         113,085,702         101,033,061         91,876,390         78,342,591         77,243,384         90,708,999         84,826,102         64,879,635	Beginning Fund Balance	\$108,927,679	\$113,085,702	\$101,033,061	\$91,876,390	\$78,342,591	\$77,243,384	\$90,708,999	\$84,826,102	\$64,879,635	\$64,879,635	\$64,879,635	\$64,879,635	Total
Change in Fund Balance         4,158,023         (12,052,641)         (9,156,671)         (13,533,798)         (1,099,207)         13,465,615         (5,882,898)         (19,946,466)         0         0         0         0         (44,04)           Ending Fund Balance         113,085,702         101,033,061         91,876,300         778,342,591         77,243,384         90,708,999         84,826,102         64,879,635	Total Revenues	19,472,410	7,947,480	12,511,262	8,911,894	24,669,507	35,190,815	15,012,323	221,854	0	0	0	0	123,937,544
Ending Fund Balance         113,085,702         101,033,061         91,876,390         78,342,591         77,243,384         90,708,999         84,826,102         64,879,635	Total Expenditures	15,314,386	20,000,121	21,667,934	22,445,692	25,768,714	21,725,200	20,895,220	20,168,320	0	0	0	0	167,985,587
FY 2023/2024         FY 2023/2024         FY 2023/2024         March         April         May         June           Actual         A	Change in Fund Balance	4,158,023	(12,052,641)	(9,156,671)	(13,533,798)	(1,099,207)	13,465,615	(5,882,898)	(19,946,466)	0	0	0	0	(44,048,044)
July         August         September         October         November         December         January         February         March         April         May         June           Actual         Actual <th>Ending Fund Balance</th> <th>113,085,702</th> <th>101,033,061</th> <th>91,876,390</th> <th>78,342,591</th> <th>77,243,384</th> <th>90,708,999</th> <th>84,826,102</th> <th>64,879,635</th> <th>64,879,635</th> <th>64,879,635</th> <th>64,879,635</th> <th>64,879,635</th> <th></th>	Ending Fund Balance	113,085,702	101,033,061	91,876,390	78,342,591	77,243,384	90,708,999	84,826,102	64,879,635	64,879,635	64,879,635	64,879,635	64,879,635	
Actual         Actual<								FY 2023/2024						
Total Revenues       14,999,379       7,247,510       21,581,168       16,416,147       22,719,457       32,139,652       19,316,041       12,651,332       35,037,316       26,748,556       12,047,791       64,494,321       285,39         Total Expenditures       13,802,167       17,295,547       19,193,058       19,762,128       22,966,246       20,443,065       19,661,260       20,404,013       20,889,085       19,524,592       21,859,023       30,666,740       246,466         Change in Fund Balance       1,197,212       (10,048,037)       2,388,110       (3,345,982)       (246,789)       11,696,586       (345,219)       (7,752,681)       14,148,231       7,223,964       (9,811,231)       33,827,581       38,93         Ending Fund Balance       71,193,146       61,145,109       63,533,219       60,187,237       59,940,448       71,637,035       71,291,816       63,539,135       77,687,365       84,911,330       75,100,098       108,927,679         FY 2022/2023         July       August       September Actual       October Actual       November Actual       December Actual       January Actual       February Actual       March Actual       April Actual       May Actual       June Actual <th></th>														
Total Expenditures       13,802,167       17,295,547       19,193,058       19,762,128       22,966,246       20,443,065       19,661,260       20,404,013       20,889,085       19,524,592       21,859,023       30,666,740       246,466         Change in Fund Balance       1,197,212       (10,048,037)       2,388,110       (3,345,982)       (246,789)       11,696,586       (345,219)       (7,752,681)       14,148,231       7,223,964       (9,811,231)       33,827,581       38,933         Ending Fund Balance       71,193,146       61,145,109       63,533,219       60,187,237       59,940,448       71,637,035       71,291,816       63,539,135       77,687,365       84,911,330       75,100,098       108,927,679         Fry       2022/2023       February       March       April       May       June         Actual	Beginning Fund Balance	\$69,995,934	\$71,193,146	\$61,145,109	\$63,533,219	\$60,187,237	\$59,940,448	\$71,637,035	\$71,291,816	\$63,539,135	\$77,687,365	\$84,911,330	\$75,100,098	Total
Change in Fund Balance       1,197,212       (10,048,037)       2,388,110       (3,345,982)       (246,789)       11,696,586       (345,219)       (7,752,681)       14,148,231       7,223,964       (9,811,231)       33,827,581       38,933         Ending Fund Balance       71,193,146       61,145,109       63,533,219       60,187,237       59,940,448       71,637,035       71,291,816       63,539,135       77,687,365       84,911,330       75,100,098       108,927,679         FY 2022/2023         July       August       September       October       November       December       January       February       March       April       May       June         Actual       Actual       Actual       Actual       Actual       Actual       Actual       Actual       Actual	Total Revenues	14,999,379	7,247,510	21,581,168	16,416,147	22,719,457	32,139,652	19,316,041	12,651,332	35,037,316	26,748,556	12,047,791	64,494,321	285,398,670
Ending Fund Balance       71,193,146       61,145,109       63,533,219       60,187,237       59,940,448       71,637,035       71,291,816       63,539,135       77,687,365       84,911,330       75,100,098       108,927,679         FY 2022/2023         July       August       September       October       November       January       February       March       April       May       June         Actual	Total Expenditures	13,802,167	17,295,547	19,193,058	19,762,128	22,966,246	20,443,065	19,661,260	20,404,013	20,889,085	19,524,592	21,859,023	30,666,740	246,466,925
FY 2022/2023           July         August         September         October         November         December         January         February         March         April         May         June           Actual         Actual <th>Change in Fund Balance</th> <th>1,197,212</th> <th>(10,048,037)</th> <th>2,388,110</th> <th>(3,345,982)</th> <th>(246,789)</th> <th>11,696,586</th> <th>(345,219)</th> <th>(7,752,681)</th> <th>14,148,231</th> <th>7,223,964</th> <th>(9,811,231)</th> <th>33,827,581</th> <th>38,931,745</th>	Change in Fund Balance	1,197,212	(10,048,037)	2,388,110	(3,345,982)	(246,789)	11,696,586	(345,219)	(7,752,681)	14,148,231	7,223,964	(9,811,231)	33,827,581	38,931,745
July August September October November December January February March April May June Actual Actual	Ending Fund Balance	71,193,146	61,145,109	63,533,219	60,187,237	59,940,448	71,637,035	71,291,816	63,539,135	77,687,365	84,911,330	75,100,098	108,927,679	
Actual								FY 2022/2023						
Beginning Fund Balance \$59,415,833 \$61,784,640 \$52,663,482 \$47,112,071 \$44,117,698 \$38,009,050 \$59,834,822 \$52,186,865 \$55,286,293 \$56,436,784 \$64,728,465 \$58,986,931 Tota											•			
	Beginning Fund Balance	\$59,415,833	\$61,784,640	\$52,663,482	\$47,112,071	\$44,117,698	\$38,009,050	\$59,834,822	\$52,186,865	\$55,286,293	\$56,436,784	\$64,728,465	\$58,986,931	Total
Total Revenues         13,207,623         6,163,437         12,205,656         14,492,940         14,987,785         39,069,575         9,590,300         22,970,783         18,833,781         25,599,139         12,376,790         40,473,184         229,970	Total Revenues	13,207,623	6,163,437	12,205,656	14,492,940	14,987,785	39,069,575	9,590,300	22,970,783	18,833,781	25,599,139	12,376,790	40,473,184	229,970,994
Total Expenditures         10,838,816         15,284,595         17,757,067         17,487,313         21,096,433         17,243,803         17,238,257         19,871,355         17,683,289         17,307,458         18,118,324         29,464,181         219,39	Total Expenditures	10,838,816	15,284,595	17,757,067	17,487,313	21,096,433	17,243,803	17,238,257	19,871,355	17,683,289	17,307,458	18,118,324	29,464,181	219,390,893
Change in Fund Balance 2,368,807 (9,121,158) (5,551,411) (2,994,373) (6,108,648) 21,825,772 (7,647,956) 3,099,427 1,150,491 8,291,681 (5,741,534) 11,009,003 10,58	Change in Fund Balance	2,368,807	(9,121,158)	(5,551,411)	(2,994,373)	(6,108,648)	21,825,772	(7,647,956)	3,099,427	1,150,491	8,291,681	(5,741,534)	11,009,003	10,580,101
Ending Fund Balance 61,784,640 52,663,482 47,112,071 44,117,698 38,009,050 59,834,822 52,186,865 55,286,293 56,436,784 64,728,465 58,986,931 69,995,934	Ending Fund Balance	61,784,640	52,663,482	47,112,071	44,117,698	38,009,050	59,834,822	52,186,865	55,286,293	56,436,784	64,728,465	58,986,931	69,995,934	

## **Fiscal Resources Committee**

Via Zoom Video Conference Call 1:30 p.m. – 2:48 p.m.

## Meeting Minutes for February 19, 2025

**FRC Members Present:** Iris Ingram, Madeline Grant, Sara Gonzalez, Noemi Guzman, Bart Hoffman, Tara Kubicka-Miller, Mark McCallick (for Coyne), Adam O'Connor, Enrique Perez, Arleen Satele (arrived at 1:32), Tommy Strong, and Noah Villa

FRC Members Absent: Claire Coyne, Veronica Munoz, Chrissy Talarico, and Venuri Weerarathne

Alternates/Guests Present: Jason Bui, Gina Huegli, Vaniethia Hubbard, Kelvin Leeds, Rasel Menendez, Annebelle Nery, Thao Nguyen, Kennethia Vega, and Barbie Yniguez

- 1. Welcome: Vice Chancellor Ingram called the meeting to order at 1:30 p.m. via zoom upon achieving quorum.
- 2. State/District Budget Update
  - LAO The 2025-26 Budget: Higher Education Overview
  - LAO report link: <u>The 2024-25 Budget: State Appropriations Limit Estimates</u>
  - SSC Initial Impression from Governor Newsom's 2025-26 State Budget Proposal
  - SSC Overview of the Governor's Proposals for the 2025-26 State Budget
  - SSC First Quarter Lottery Apportionment for 2024-25
  - SSC 2025-26 Governor's Budget Dartboard
  - SSC Legislature Wraps up Special Session
  - SSC Top Legislative Issues-February 7, 2025
  - SELF– School Excess Liability Fund AB218 Annual 2023-24 Report
  - ACCA/ACBO- Annual Workshop on 2025-26 Governor's Proposed Budget
  - State Chancellor's Office Apportionment reports link: <u>https://www.cccco.edu/Apportionment-Reports</u>
  - State Chancellor's Office Fiscal and Policy Updates: Webinar-January 30, 2025

Ingram began to briefly reference the above articles/updates for further understanding, when Strong made a motion to reorder the agenda to move the tentative budget assumptions to the top of the agenda. Hoffman seconded the motion and by roll call vote the motion passed unanimously.

## 3. 2025/2026 RSCCD Tentative Budget Assumptions - ACTION

This item was taken out of order in accordance with the above action.

O'Connor screenshared pages 79-81 and briefly reviewed the proposed 2025/2026 RSCCD tentative budget assumptions knowing that with changes the final budget will be reviewed in August for presentation to the Board of Trustees in September. This is the first look at the budget assumptions based on information known at this time. The following highlights were reviewed and discussed:

State Revenue:

- 1.B projects COLA at 2.43%, which equates to about \$5.7 million for RSCCD.
- Historically the budget deficit was 2% but that fluctuated over the past few years and last year it increased to 3.55%. This year the proposal is to bring it back down to 2%, bringing \$3.5 million back into the budget.
- Based on what the two colleges have earned this year in non-resident tuition, that fund is increased slightly with \$2.5 million at SAC and \$1.5 million at SCC for a combined total of \$4 million. If the colleges want to fine tune the amounts they should contact O'Connor with their estimates.

- There are no new projections for scheduled maintenance/instructional equipment.
- There are no projections for hiring new faculty.

## Expenditures:

- Under III.B, O'Connor stated, all collective bargaining units are currently in negotiations for the next cycle and simply for budget purposes, the projection of what a 2.43% increase would cost is noted. The costs of increases are subject to negotiations, so this number is not final. O'Connor further explained that these costs are only for the unrestricted general fund.
- III.D there is no increase to CalSTRS that is estimated at 19.10%. However, CalPERS has a slight increase from 27.05% to 27.40%.
- III.E RSCCD is well over FON for fall 2024 and projections for Fall 2025 confirm the obligation is met without the need to hire any additional new faculty. Discussion ensued and clarification provided. It was further stated that faculty hiring is a college specific determination subject to Chancellor's Cabinet approval and while FON obligation is met, the cost to hire a faculty member is approximately \$178,566 if it is determined that new positions are added. Budget would only be added to this line if there was a need to hire faculty to meet the FON obligation.
- III.G there is no need to add contributions to meet OPEB obligation for retiree health benefit fund.
- III.H capital outlay fund will continue at \$1.5 million. Discussion ensued and Ingram suggested a workgroup of equal representation of the VPAS from each campus, Facilities Directors, along with AVC Matsumoto and staff to review and determine capital outlay for each site as the work/projects and financial costs cross fiscal years. The costs for unfunded projects easily approach the millions of dollars each year and do not come close to the \$1.5 million transfer.
- III.J includes technology licensing contract escalation at 5% that is estimated at \$240,000.
- III.K adding \$1 million for expected costs for AB218 assessments. These costs have been increasing since 2020, they continue to increase and should become on-going costs to move forward. O'Connor referenced article in agenda item 1 related to this matter, noting the costs are not going away any time soon.
- III.L includes district services and operations costs as approved at the November District Council meeting; O'Connor stated there are additional items pending that may be added in the future.
- III.M includes the ninth out of ten contributions for the Blazer settlement at SCC.
- III.N includes the reduction of expense for SRP 1 (Supplemental Retirement Program) which will add funds back in the budget, but there is also SRP 2 that will continue through 2026-27.

O'Connor continued by reviewing the specific dollar amounts of revenues and expenditures for 2025/26 tentative budget assumptions which includes the SRP 1 reduction (in 2026-27, SRP 2 will reduce expenditure by approximately \$765,000 in that year). There were some savings with employees choosing a less expensive health plan with the overall projected remaining balance of the unallocated total of \$2.9 million.

Discussion ensued and questions answered to provide further clarification.

A motion by Hoffman to approve the 2025/2026 RSCCD Tentative Budget Assumptions as presented was seconded by Satele. By roll call vote the motion passed with one abstention by McCallick.

2. State/District Budget Update

Ingram continued with review and reference of the articles noted on agenda stating it is simply for information and further understanding.

- 4. Discussion of Member Communication Kubicka-Miller Kubicka-Miller screenshared and briefly discussed the additional goal of communication responsibilities to constituency groups and focused on potential responses to the questions she asked FRC members to consider:
  - 1) Do you know who your constituents are?
  - 2) How are we informing those constituents?

- 3) When do we inform those constituents?
- 4) What practices are being used to ask questions and bring items/questions back to FRC?

This item is not unique to FRC but also being discussed in many other participatory governance committees. Kubicka-Miller also shared an example of how she applied these questions to Academic Senate meetings to strengthen communication with her division colleagues and hopes that it serves as encouragement and pathways to communicate better.

Additionally, she asked the following:

- 1) Do we easily have/know the answers to each of the questions?
- 2) Do we feel confident that our colleagues have at least a base understanding of FRC duties and responsibilities? Such as understanding the BAM (Budget Allocation Model).
- 3) Are we comfortable with the communication that we experience going in and out of FRC? Are we happy with the way we are functioning? Do we have any input coming in? Are our questions coming from our constituents?

Discussion ensued with one suggestion that campus budget committee meetings occur prior to FRC so that campus representatives have opportunity to review items and bring questions forward to FRC. O'Connor screenshared the approved Budget Calendar and briefly explained the development based on required approval intervals by District Council and the Board of Trustees. There is no wiggle room within the budget cycle, however, the campus committees are welcome to utilize and schedule their meetings to align with the budget calendar. Tentative Budget is required to be approved by the Board of Trustees in September.

5. Standing Report from District Council - Kubicka-Miller

Kubicka-Miller briefly reported on the activities of District Council meeting of February 3, 2025, with the review, discussion and approval of four Administrative Regulations to include: 3720-Information Resources Acceptable Use; 2100- Vacancies on the Board; 2325-Teleconferenced Meetings; and 2710-Conflict of Interest. Action was also taken on a job description for Regional Director, OC Center on Excellence, and a reorganization #1447 for Business Services (Purchasing Services), that passed with understanding the savings would be returned to the general fund. The meeting concluded with committee and constituent reports.

- 6. Informational Handouts
  - a. District-wide expenditure report link: https://intranet.rsccd.edu
  - b. Vacant Funded Position List as of February 12, 2025
  - c. Monthly Cash Flow Summary as of January 31, 2025
  - d. SAC Planning and Budget Committee Agendas and Minutes
  - e. SCC Budget Committee Agendas and Minutes

General informational handouts, links, and webpages above were referenced for further review.

- Approval of FRC Minutes January 15, 2025
   A motion by Hoffman to approve the minutes of January 15, 2025, meeting as presented was seconded by Kubicka-Miller. By roll call vote the motion passed with two abstentions by Gonzalez and McCallick.
- 8. Other

There were no further comments, questions, or discussions.

## **Next FRC Committee Meeting:**

The next FRC meeting is March 19, 2025, at 1:30-3:00 p.m. With a motion by Hoffman that was seconded by Grant the meeting was unanimously adjourned at 2:48 p.m.