

# Your Constituents Our Students



#### RANCHO SANTIAGO COMMUNITY COLLEGE DISTRICT





#### **Our Mission**

The mission of the Rancho Santiago Community College District is to provide quality educational programs and services that address the needs of our diverse students and communities.

#### **Board of Trustees**

Nelida Mendoza, President Phillip E. Yarbrough, Vice President Claudia C. Alvarez, Clerk Arianna P. Barrios, Member John R. Hanna, Member Zeke Hernandez, Member Lawrence "Larry" Labrado, Member Gregory P. Pierot, Student Trustee

#### **District Leadership**

Raúl Rodríguez, Ph.D., Chancellor Peter Hardash, Vice Chancellor, Business Operations and Fiscal Services Enrique Perez, J.D., Vice Chancellor Educational Services Judy Chitlik, Interim Vice Chancellor, Human Resources Linda Rose, Ed.D., SAC President John Hernandez, Ph.D., SCC President In the heart of Orange County lies Rancho Santiago Community College District, home of one of the state's oldest community colleges, Santa Ana College, and also one of its newest, Santiago Canyon College.

Both colleges provide education for academic transfer and careers, courses for personal and professional development, and customized training for business and industry.

In addition to Santa Ana College and Santiago Canyon College campuses, the district's facilities include the Centennial and Orange Continuing Education Centers, the Digital Media Center, Joint Powers Fire Training Center, the Orange County Sheriff's Regional Training Academy, the College and Workforce Preparation Center, and the District Operations Center.



#### Solutions for Business

The RSCCD district is an active partner with Orange County businesses and industries to expand the knowledge base for increased competitiveness and an improved quality of life for all residents.

Through its economic and workforce development programs, the college district delivers proven instructional services that yield workforce improvements. • The college district serves a population of more than 768,000 residents and encompasses 24 percent of Orange County's total area (193 square miles).

• The district offers educational programs in seven locations accounting for 1,130,456 square feet (not including any leased instructional space).

• The district serves 37,751 students in our college credit program.

• Continuing education courses are a substantial part of the college district's commitment to the community. In fall 2016, 14,837 students enrolled in these college preparation and career enhancing courses.

 RSCCD has become a regional leader in Career Technical Education enabling the district to develop stronger relationships with industry.

SEE MORE OF RSCCD

http://www.twitter.com/

www.|rsccd.edu

## Investing in Economic Growth and Global Competitiveness

To compete in today's economy, a company's workforce must be dynamic, efficient, and flexible. Technology has raised the skill level required for nearly all occupations. Employers are finding significant skill gaps that hinder the performance of their workforce.

Sometimes the solutions are simple and straightforward. Other times, the causes of the problems are less clear. Before spending unnecessary funds on training that may or may not cure the problem, some employers choose to utilize a performance consultant to ensure that the proper training is being sought and that the training is transferred to improved on-the-job performance.

#### **Workforce Development**

Our mission is to develop an employee's skills and knowledge that can help a company achieve the full potential of its human resources to reach its goals.

One of RSCCD's missions is to help local businesses meet their goals by providing convenient, affordable employee training solutions.

We create tailored programs that fit our business clients' needs. Whether your company needs employee training, employee skills assessments, outplacement assistance, or other human resources management assistance, we can help your company in attaining the highest levels of employee performance and productivity.

# Your Constituents • Our Students

California's 39<sup>th</sup> Congressional District - Rancho Santiago Community College District

### 2016 - 2017

Individuals living within CA's

39th Congressional district.

9,696

Enrolled in college credit programs at RSCCD during 2016-17.

# 1,007

Constituents earned 1,157 associate degrees and 945 certificates in 2016-17.

# 188

Constituents with verified disabilities attend RSCCD have equal access to educational opportunities.

### **70%** Constituents attend RSCCD on a part-time basis.

Average age of constituents-students

# 37%

Constituents are receiving federal and state financial aid to pay for their education.

# 4,191 Enroll in FREE

RSCCD Adult Basic Education Programs, such as English as a Second Language, Citizenship and Career Technology Education.

# 885

Transferred to four-year institutions; local universities CSUF, CSULB and UCI were among the most popular destinations in 2016-17.

# 101

Veteran constituents attend our colleges and receive help to transition from soldiers to scholars.

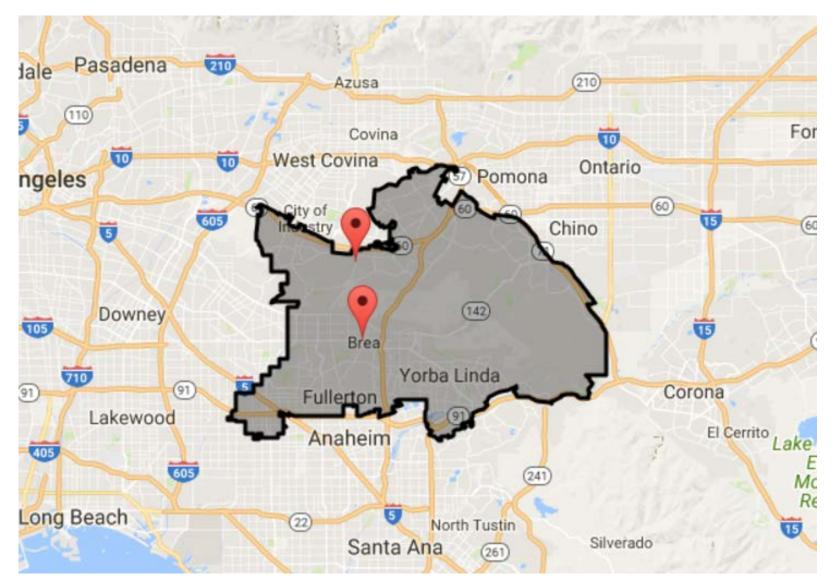
### **Diverse Constituents**

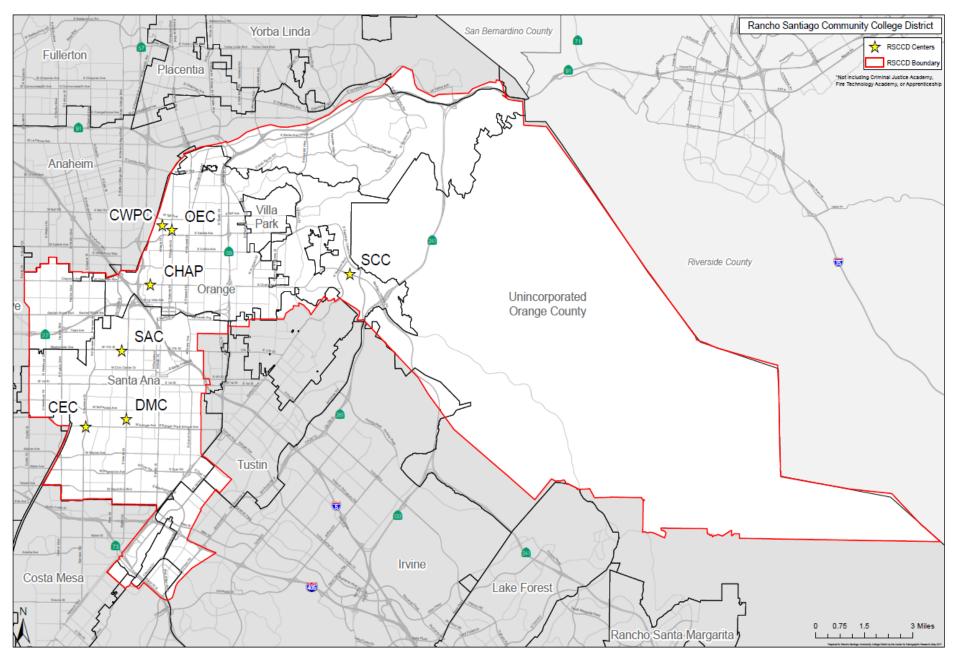
- African-American 3%
- American-Indian 1%
- Asian 12%
- White 30%
- Latino 45%
- Other/Not Reported 10%

# 762

High school graduates attended RSCCD in their first semester after graduation.

# **California's 39<sup>th</sup> Congressional District**





### Rancho Santiago Community College District



#### Leadership

Linda D. Rose, Ed.D., President

- Michael T. Collins, Ed.D. Vice President, Administrative Services
- James Kennedy, Ph.D., Vice President, Continuing Education
- Carol Comeau, Interim Vice President, Academic Affairs
- Frances Gusman, Interim Vice President, Student Services

#### **Our Mission**

Santa Ana College inspires, transforms and empowers a diverse community of learners.

SEE MORE OF SAC

www.facebook.com/SantaAnaCollege www.twitter.com/Santa Ana College



In 1915, Santa Ana Junior College opened its doors to 26 students as a department of Santa Ana High School. It was the second junior college founded in Orange County, behind Fullerton College, and the fourth oldest in all of California.

Santa Ana College (SAC) is known for its academic programs as well as top-ranked student services. Students can enroll for full semester, mini-semester (GR8 Weeks), weekend and online classes. A wide variety of courses are available in business, math and sciences, arts and humanities, and career and vocational education. SAC offers over 300 subjects leading to the associate degree in science or arts or vocational certificate of competency.

For the past six consecutive years, Santa Ana College has been recognized by <u>Community College Week</u> as one of the top associate degree producers nationally for minority students. The college is ranked 20th among the top 100 associate degree producers for "total minority" students in the nation.

1530 W. 17th Street Santa Ana, CA 92705 714.564.6000

#### **INNOVATIVE PROGRAMS**

**Santa Ana College** is over 100 years old, so change and innovation is a part of our DNA. Check out some of the amazing programs that set us apart.

### PERSONALIZED SERVICES

- Academic Talent Search
- College Preparation
- Guardian Scholars
- University Transfer Preparation
- Loaner Laptops
- Peer Mentors
- Outreach
- Santa Ana Adelante
- Scholarship Program
- Student Life
- Student Success & Equity
- Student Support Services Program
- Support for International Students
- Veterans Resources

#### ACADEMIC PROGRAMS

#### **Bachelor's Degree in Occupational Studies**

Santa Ana College is the only college in the area that offers a bachelor's degree in Occupational Studies. Designed for busy professionals, this program builds upon your associate's degree in Occupational Therapy Assistant with online, evening and weekend classes.

#### Associate Arts and Associate of Science Degrees and/or Certificates

Economics

Accounting American Sign Language Anthropology Art Automotive Biology Biotechnology **Black Studies Business** Business Applications and Technology Chemistry **Chicano Studies** Child Development Communication & Media Studies Communication Studies **Community Social Services Computer Information Systems Computer Science Criminal Justice** Dance Diesel Technology Earth Science

Education Engineering English Entrepreneurship Ethnic Studies Fashion Design Fire Technology Geography Geology History International Business Kinesiology Law Liberal Arts Library Technology Management Manufacturing Technology Marketing **Mathematics** Medical Assistant Modern Languages

Music Nursing Nutrition and Dietetics Occupational Therapy Assistant Paralegal Pharmacy Technology Philosophy Photography **Physics Political Science** Psychology Science Social Science Sociology Speech-Language Pathology Assistant Television/Video Communications Theatre Arts Welding Technology Women's Studies

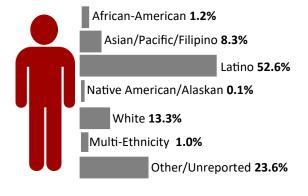
### SANTA ANA COLLEGE



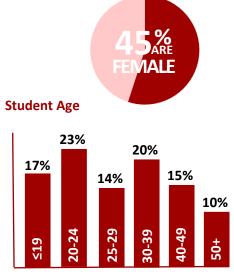
#### Headcount Enrollment (Fall 2016)

| Program Type | Count |  |
|--------------|-------|--|
| Noncredit    | 9164  |  |
| Credit       | 26907 |  |
| Full-time    | 6081  |  |
| Part-time    | 20826 |  |
| Total        | 36071 |  |

#### **Student Ethnicity**



#### **Student Gender**



#### Degrees and Certificates Awarded in 2015-16



1,783 Associate Degrees591 Associate Degrees for Transfer



2,078 Certificates1,424 Noncredit Certificates

#### Transfers to Four-Year Universities in 2015-16

| California University    | 1252 |
|--------------------------|------|
| University of California | 232  |
| Private/Out-of-State     | 793  |

#### Staffing

| Full-time Faculty       | 258  |
|-------------------------|------|
| Part-time Faculty       | 1469 |
| Full-time Support Staff | 228  |
| Part-time Support Staff | 141  |
| Management              | 38   |

#### **Price per Course Unit**

| California Resident | \$46  |
|---------------------|-------|
| Non-Resident        | \$255 |

#### SEE MORE OF SAC

www.facebook.com/SantaAnaCollege www.twitter.com/Santa Ana College

www.|sac.edu

RSCCD Office of Research, Planning and Institutional Effectiveness

### SANTIAGO CANYON COLLEGE





#### **Our Mission**

Santiago Canyon College is an innovative learning community dedicated to intellectual and personal growth. Our purpose is to foster student success and to help students achieve these core outcomes: to learn, to act, to communicate and to think critically. We are committed to maintaining standards of excellence and providing accessible, transferable, and engaging education to a diverse community.

#### **College Leadership**

John L. Hernandez, Ph.D., President Marilyn Flores, Ph.D., Vice President of Academic Affairs Ruth Babeshoff, Interim Vice President of Student Services Arleen Satele, Ed.D. Vice President of Administrative Services Jose Vargas, Vice President of Continuing Education

# SEE MORE f twitte

www.facebook.com/SantiagoCanyonCollege www.twitter.com/SantiagoCanyon

www.|sccollege.edu

In 1985, Santiago Canyon College (then called the Rancho Santiago Orange campus) opened its doors to about 2,500 students on its 82 acre campus. The college became independently accredited by the ACCJC in January of 2000.

Santiago Canyon College recent facilities improvement and expansion include a new humanities building, athletics and aquatics center, science center, library building, student services/classroom building, maintenance and operations center, parking lots and soccer and softball fields thanks to bond Measure E, passed by voters in 2002.



- SCC engages students through a vibrant Honors Program across multiple disciplines, whose students transfer to top universities.
- Offers the most comprehensive water utility sciences program in Orange County. Graduates work at water districts and agencies throughout Southern California.
- Offers through the Community Services Program a year round educational and recreational schedule of classes to suit all ages.
- Directs the state's largest trade's apprenticeship program providing skilled workers in the fields of carpentry, cosmetology, electricity, maintenance mechanic, operating engineer, power lineman, and surveying.

#### **PERSONALIZED SERVICES**

- Academic Success Center
- College Preparation
- Guardian Scholars
- Math Study Hall
- Pathways to Teaching Program
- HS and Community Outreach
- Student Support Services Trio
- Upward Bound Math and Science
- Veterans Resources
- Writing Center
- Transfer Success Center

 Offers a comprehensive STEM program with dedicated counselors and a series of supplemental instruction resources including Math Study Hall (MaSH), Science Teaching and Resource (STAR) Center and a comprehensive Supplemental Instruction (SI) program.

#### ACADEMIC PROGRAMS

#### Associate Arts and Associate of Science Degrees and/or Certificates

Accounting American Sign Language Anthropology Apprenticeship - Carpentry Apprenticeship - Cosmetology Apprenticeship - Electricity Apprenticeship - Mechanic Apprenticeship - Operating Engineers Apprenticeship - Power Lineman Apprenticeship - Surveying Art Astronomy Biology **Business** Chemistry Child Development Communication **Computer Information Systems** 

Computer Science Cosmetology Earth Sciences Economics Education Electrician English Gemology General Education (CSU) General Education (IGETC) Geography Geology History Kinesiology Liberal Arts Management Marketing Mathematics

Modern Foreign Languages Philosophy Physics Political Science Psychology Public Works Real Estate Science Social Science Sociology Spanish Survey/Mapping Sciences Television/Video Communications Water Utility Science Women's Studies

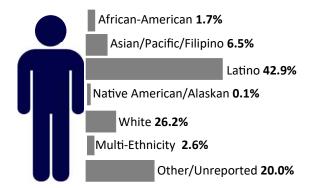
### SANTIAGO CANYON COLLEGE



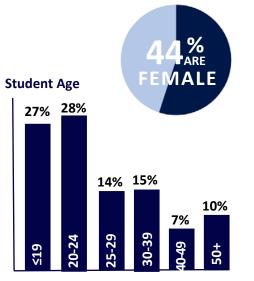
#### Headcount Enrollment (Fall 2016)

| Program Type | Count |  |
|--------------|-------|--|
| Noncredit    | 5672  |  |
| Credit       | 11845 |  |
| Full-time    | 2839  |  |
| Part-time    | 9006  |  |
| Total        | 17517 |  |

#### **Student Ethnicity**



#### **Student Gender**



#### Degrees and Certificates Awarded in 2015-16



1,233 Associate Degrees398 Associate Degrees for Transfer



1,090 Certificates

**237** Noncredit Certificates

#### Transfers to Four-Year Universities in 2015-16

| California University    | 547 |
|--------------------------|-----|
| University of California | 89  |
| Private/Out-of-State     | 276 |

#### Staffing

| Full-time Faculty       | 117 |
|-------------------------|-----|
| Part-time Faculty       | 571 |
| Full-time Support Staff | 120 |
| Part-time Support Staff | 67  |
| Management              | 22  |

#### **Price per Course Unit**

| California Resident | \$46  |  |
|---------------------|-------|--|
| Non-Resident        | \$255 |  |

# SEE MORE facebook twitter

www.facebook.com/SantiagoCanyonCollege www.twitter.com/SantiagoCanyon

www.|sccollege.edu

RSCCD Office of Research, Planning and Institutional Effectiveness

### ORANGE COUNTY Small Business Development Center Economic Impact/Capital Infusion for California 39th Congressional District, 2015-2017 (hosted by the Rancho Santiago Community College District)

As a trusted resource for launching, growing and expanding your business since 1991, the Orange County SBDC helps businesses to grow and thrive. The Orange County SBDC's services include training, access to resources, and no-charge, one-on-one, confidential consulting covering business development, operations, marketing, financing, and government and corporate contracting. Workshops, seminars, and conferences are offered on a variety of topics including access to capital, traditional and online marketing, and sales. Our dedicated team has guided small business owners and entrepreneurs to achieve success.

Orange County SBDC, an accredited member of the Association of Small Business Development Centers, is recognized by the U.S. Small Business Administration (SBA) with the Distinguished Center of Excellence Award.

|  | 2015        | 2016        | 2017               |
|--|-------------|-------------|--------------------|
| New Businesses Created                         |             |             |                    |
| Bought/Started Business Milestones             | 4           | 9           | 7                  |
| New Businesses Created                         | 4           | 10          | 7                  |
| Job Created (Full and Part-Time)               | 14          | 56          | 32                 |
| Job Retained                                   | 52          | 34          | 14                 |
| Change in Sales                                | \$4,267,436 | \$1,440,600 | \$218,892          |
| SBA Loans, Number of                           | 0           | 2           | 3                  |
| SBA Loans, Dollar Amount                       | \$0         | \$202,000   | \$1,000,000        |
| Non-SBA Loans, Number of                       | 4           | 1           | 14                 |
| Non-SBA Loans, Dollar Amount                   | \$2,375,000 | \$300,000   | \$560,383          |
| Total Loans                                    |             |             |                    |
| Number of Loans                                | 4           | 3           | 17                 |
| Dollar Amount of Loans                         | \$2,375,000 | \$502,000   | \$1,560,383        |
| Equity Capital                                 |             |             |                    |
| Number of Equity Capital                       | 6           | 13          | 12                 |
| Dollar Amount of Equity Capital                | \$64,100    | \$7,462,200 | \$589 <i>,</i> 835 |
| Total Capital (Loans + Equity)                 |             |             |                    |
| Number of Loans/Equity                         | 10          | 16          | 29                 |
| Dollar Amount of Loans/Equity                  | \$2,439,100 | \$7,964,200 | \$2,150,218        |
| Total Counselor Hours                          | 518         | 575         | 418                |
| Clients Counseled                              |             |             |                    |
| Total Clients Counseled                        | 73          | 84          | 65                 |
| Number of New Clients Counseled                | 32          | 34          | 34                 |
| Clients Hours                                  |             |             |                    |
| Total Client Hours                             | 518         | 575         | 418                |
| New Client Hours                               | 234         | 286         | 233                |
| Extended Engagement Clients (since prior year) | 42          | 48          | 36                 |
| Long Term Clients (since prior fiscal year)    | 40          | 47          | 39                 |
| Total Training Events                          | 21          | 39          | 26                 |
| Total Training Event Sessions                  | 21          | 39          | 26                 |
| Training Attendees                             | 398         | 891         | 611                |

### California 29th Congressional District \* Rancho Santiago Community College District Chambers of Commerce

Rancho Santiago Community College District and its colleges participate with all the chambers listed below to ensure we serve the many needs of our communities. We also have vested interest in chambers that have broader focus or those focusing on cultural business needs of our communities, such as those highlighted, to ensure that we serve our diverse student body.

#### Anaheim Chamber of Commerce

2099 S State College Blvd #650 Anaheim, CA 92806 (714) 758-0222

#### Asian Business Association of OC

3943 Irvine Blvd, #14 Irvine, CA 92602 (949) 294-1056

#### **Black Chamber of Commerce**

17891 Cartwright Irvine, CA. 92614 (714) 547-2646

#### Costa Mesa Chamber of Commerce

1700 Adams Ave #101 Costa Mesa, CA 92626 (714) 885-9090

#### Filipino American Chamber of Commerce OC

1748 W. Katella Ave. Ste. 200 Orange, CA 92867 (714) 501-2732

#### Fountain Valley Chamber of Commerce

10055 Slater Ave #250 Fountain Valley, CA 92708 (714) 962-3822

#### Garden Grove Chamber of Commerce

12866 Main St #102 Garden Grove, CA 92840 (714) 638-7950

#### Huntington Beach Chamber of Commerce

2134 Main St #100 Huntington Beach, CA 92648 (714) 536-8888

#### Korean American Chamber of Commerce

9828 Garden Grove Blvd #207 Garden Grove, CA 92844 (714) 638-1440

#### Los Alamitos Chamber-Commerce

3231 Katella Ave Los Alamitos, CA 90720 (562) 598-6659

#### National Hispanic Business Women's Association

2020 N. Broadway Ste 100 Santa Ana, CA 92706 (714) 836-4042

#### **Orange Chamber of Commerce**

1940 N Tustin St. #107 Orange, CA 92865 (714) 538-3581

#### Orange County Hispanic Chamber of Commerce

2130 E 4th St #160 Santa Ana, CA 92705 (714) 953-4289

#### OC Iranian American Chamber of Commerce

30100 Town Center Dr #155 Laguna Niguel, CA 92677 (949) 370-0102

#### Santa Ana Chamber of Commerce

1631 W Sunflower Ave C-35 Santa Ana, CA 92704 (714) 541-5353

#### Vietnamese American Chamber of Commerce

16027 Brookhurst St Fountain Valley, CA 92708 (714) 887-9769

#### Westminster Chamber of Commerce

14491 Beach Blvd Suite B Westminster, CA 92683 (714) 898-9648

#### Women in International Trade – OC

3843 S Bristol St, Suite 231 Santa Ana, CA 92704 (949) 851-1888